

# COVID-19 Operational Update

Brian Misner

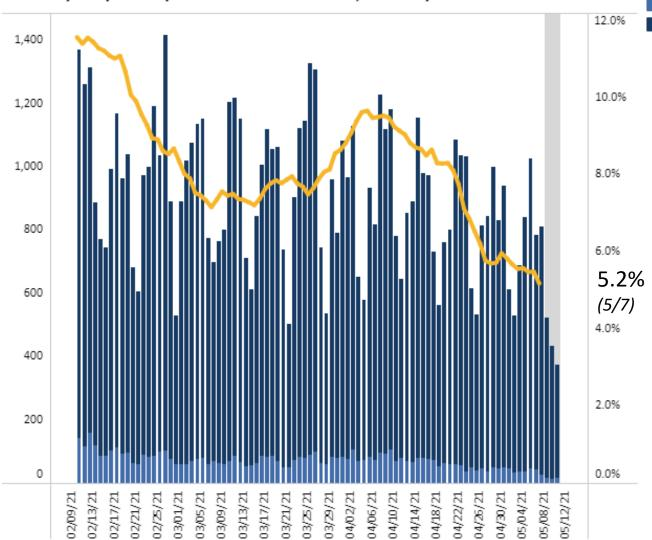
**Emergency Management Coordinator** 

May 11, 2021

### Number of Positive Tests vs. Tests Conducted – Cumulative – Last 90 Days



Number of Testing Encounters, Number of Positive Testing Encounters, and Percent Positivity\*\* by Lab Report Date - Prince William, PCR Only



Percent Positivity, 7-Day Moving Average Positive Testing Encounters

Number of Testing Encounters

# **COVID-19 Cases in PWHD – Last 90 Days**



Number of New Cases Reported^

18

7-Day Average Number of Daily New Cases Reported

46

7-Day Average Number of New Daily Cases Reported, Rate per 100,000 Population

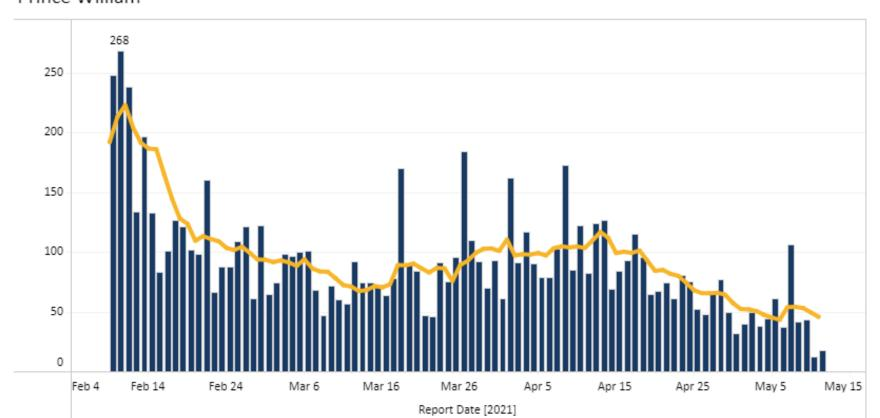
9.7

Total Number of New Cases per 100,000 Population within last 14 days

138.9

Report Date Daily Cases Counts for past 90 Days Prince William Select Date Range (Affects Bar Chart)

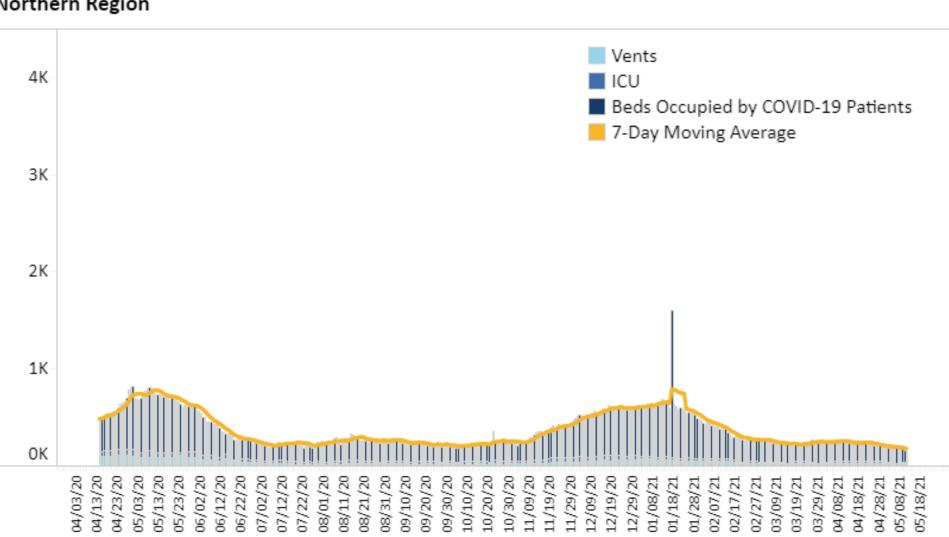
Past 90 Days



## **COVID-19 Hospitalizations in NOVA Cumulative**



Number of Patients Hospitalized with a Positive or Pending COVID-19 Test -Northern Region



## COVID-19 Hospitalizations in PWHD – Last 90 Days



Number of New Hospitalizations Reported^

-1

7-Day Average Number of Daily New Hospitalizations Reported

2

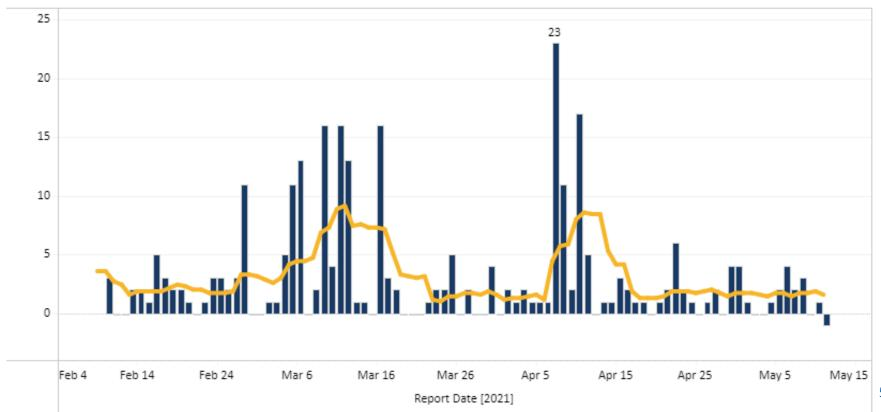
7-Day Average Number of New Daily Hospitalizations Reported, Rate per 100,000 Population

0.3

Report Date Daily Hospitalizations Counts for past 90 Days Prince William

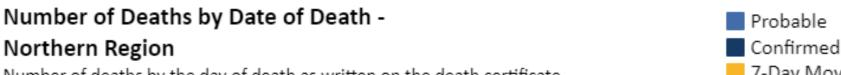


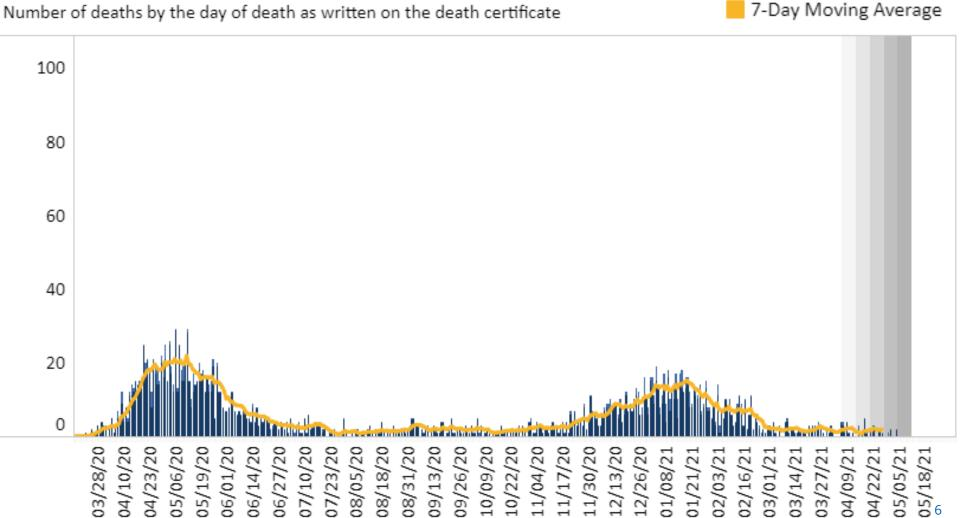
Past 90 Days ▼



## **COVID-19 Deaths in NOVA Cumulative**







# **COVID-19 Deaths in PWHD – Last 90 Days**



Number of New Deaths Reported^

2

7-Day Average Number of Daily New Deaths Reported

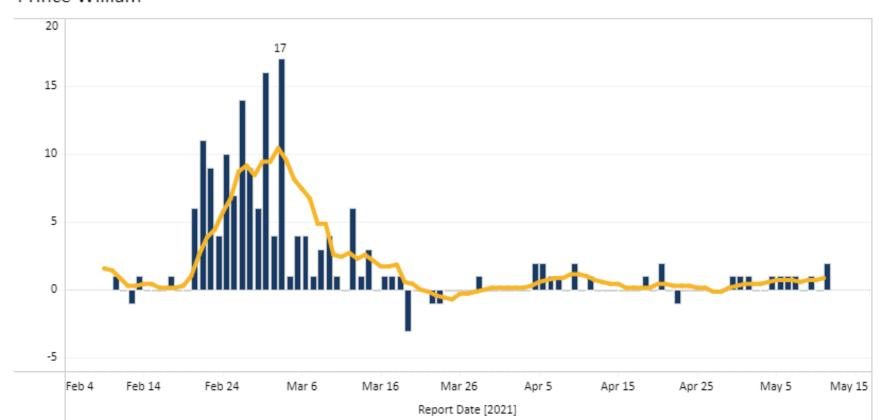
1

7-Day Average Number of New Daily Deaths Reported, Rate per 100,000 Population

0.2

Report Date Daily Deaths Counts for past 90 Days Prince William Select Date Range (Affects Bar Chart)

Past 90 Days



### **COVID-19 Testing Update**



- Offering four locations per week; rotating across six locations every two weeks.
- Still offering the same capacity of 200 tests/day.
- Reason for change:
  - On average, between 70-140 tests **per week** in the last two months.
- We are closely monitoring the situation and will make additional adjustments as needed.

# Statewide Vaccine Dashboard By Locality of Residence



#### Total Doses Administered - 6,832,156

People Vaccinated with at Least One Dose\*

4,034,602

% of the Population Vaccinated with at Least One Dose

47.3%

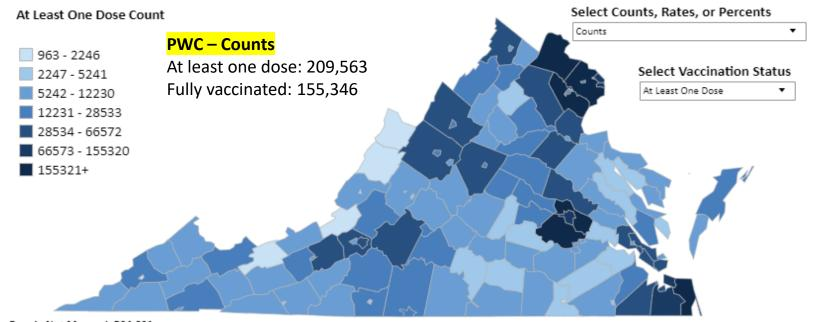
People Fully Vaccinated^

3,030,014

% of the Population Fully Vaccinated

35.5%

#### People Vaccinated by Locality of Residence and Vaccination Status



<sup>\*</sup> People vaccinated with one dose of a two-dose vaccine and one dose of a single dose vaccine, including doses administered through the Federal CDC Pharmacy Partnership. Doses on the Federal Doses Administered dashboard are not included.

<sup>^</sup> People vaccinated with two doses of a two-dose vaccine and one dose of a single dose vaccine, including doses administered through the Federal CDC Pharmacy Partnership. Doses on the Federal Doses Administered dashboard are not included.

### Statewide Vaccine Dashboard By Locality of Residence – Rates per 100,000 Prince William COUNTY



#### Total Doses Administered - 6,832,156

People Vaccinated with at Least One Dose\*

4,034,602

% of the Population Vaccinated with at Least One Dose

47.3%

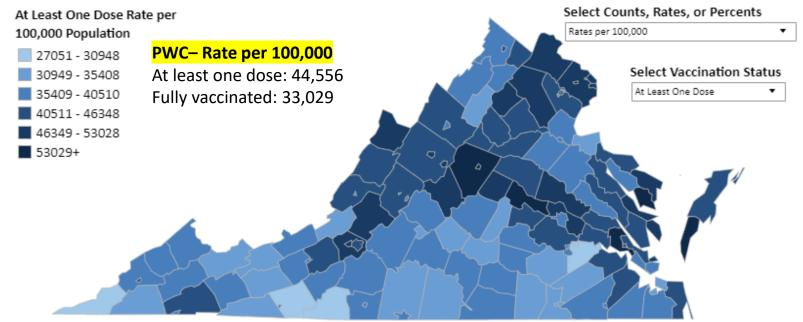
People Fully Vaccinated^

3,030,014

% of the Population **Fully Vaccinated** 

35.5%

#### People Vaccinated by Locality of Residence and Vaccination Status - Rate per 100,000 Population



10

People vaccinated with one dose of a two-dose vaccine and one dose of a single dose vaccine, including doses administered through the Federal CDC Pharmacy Partnership. Doses on the Federal Doses Administered dashboard are not included.

<sup>^</sup> People vaccinated with two doses of a two-dose vaccine and one dose of a single dose vaccine, including doses administered through the Federal CDC Pharmacy Partnership. Doses on the Federal Doses Administered dashboard are not included.

## Statewide Vaccine Dashboard By <u>Locality of</u> <u>Residence</u> – Percent of the Population



#### Total Doses Administered - 6,832,156

People Vaccinated with at Least One Dose\*

4,034,602

% of the Population Vaccinated with at Least One Dose

47.3%

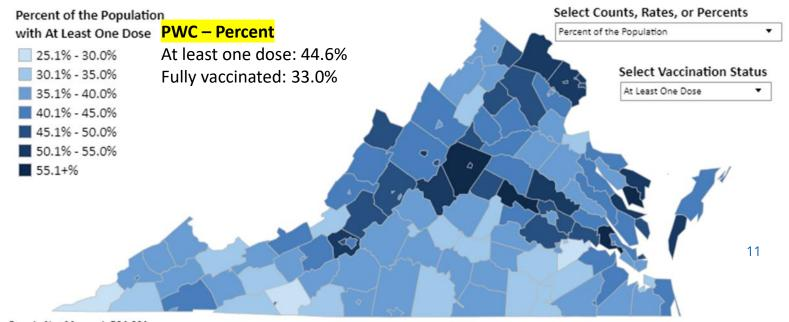
People Fully Vaccinated^

3,030,014

% of the Population Fully Vaccinated

35.5%

#### People Vaccinated by Locality of Residence and Vaccination Status - Percent of the Population



People Not Mapped: 534,031

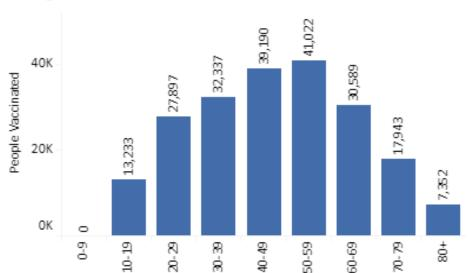
<sup>\*</sup> People vaccinated with one dose of a two-dose vaccine and one dose of a single dose vaccine, including doses administered through the Federal CDC Pharmacy Partnership. Doses on the Federal Doses Administered dashboard are not included.

<sup>^</sup> People vaccinated with two doses of a two-dose vaccine and one dose of a single dose vaccine, including doses administered through the Federal CDC Pharmacy Partnership. Doses on the Federal Doses Administered dashboard are not included.

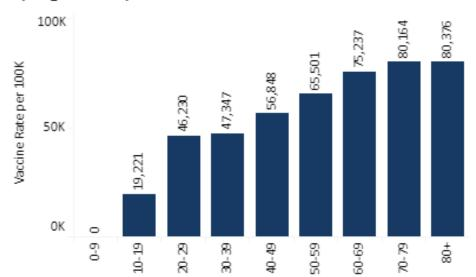
## PWHD Vaccine Demographics – Age and Sex





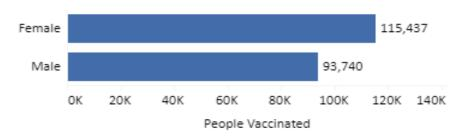


Vaccination Rate per 100,000 Population By Age Group

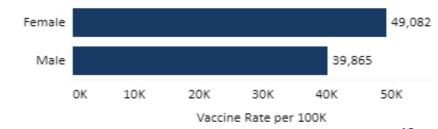


Not Reported: 0

#### Vaccination Count By Sex



Vaccination Rate per 100,000 Population By Sex



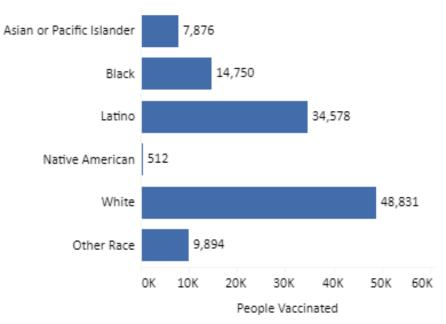
12

### **PWHD Vaccine Count by Race**



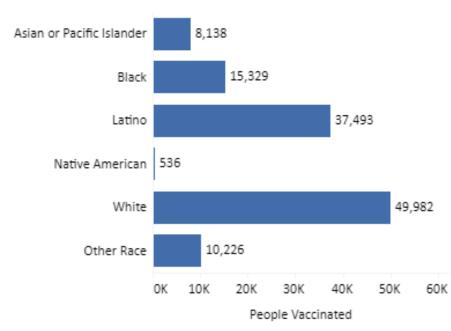


#### Vaccination Count By Race and Ethnicity



#### May 11, 2021

#### Vaccination Count By Race and Ethnicity



Not Reported: 87,859

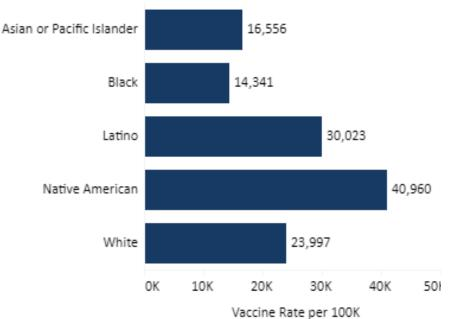
Not Reported: 83,689

## PWHD Vaccine Rate per 100,000 by Race & Ethnicity



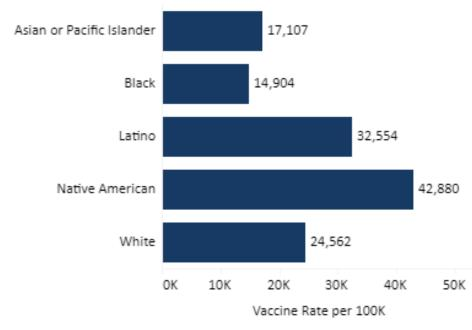
May 4, 2021

Vaccination Rate per 100,000 Population By Race and Ethnicity\*



#### May 11, 2021

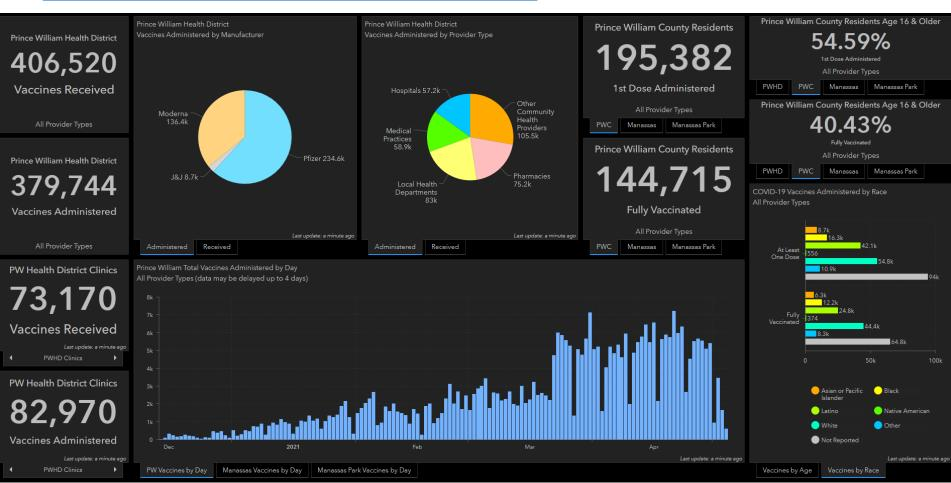
Vaccination Rate per 100,000 Population By Race and Ethnicity\*



### **PWHD Vaccination Dashboard**



 https://pwcgov.maps.arcgis.com/apps/opsdashboard/index.html#/e 39cdc00a66243d896b97a4cbb174d5d



### **Vaccination Clinics Overview**

- Manassas Mall PWHD:
  - Monday through Saturday, 1,100 first & second doses per day
- Community Vaccination Center Gander Mountain Site
  - Extension until 6/12
    - 2,000 Pfizer first and second doses per day Monday Saturday ending 5/22
    - 1,000 Pfizer second doses per day Monday Saturday through 6/12
  - Limited amount of J&J vaccine available for walk-ins.
- Safeway at Veteran's Memorial Park:
  - 540 Pfizer first doses and 1410 second doses
- All three of these clinic locations available for **open registration** in VASE via <u>vaccinate.virginia.gov</u>.
- Manassas Mall and Gander Mountain will continue to offer sameday on-site / walk-up registration if there are unfilled appointments.

### **Vaccination Distribution Updates**

- FDA approved Pfizer vaccine for emergency use in children ages 12-15 on May 10<sup>th</sup> and CDC committee will meet later this week to make a final decision on use in this age group.
- Pfizer and Moderna vaccine continue to be readily available.
  - VDH is working with a pharmacy partner with a license to break down the large "trays" of Pfizer vaccine into smaller units.
    - 195 vials of 6 doses/each per tray.
  - Will enable wider distribution to doctors, pharmacies, and pediatricians.
- The amount of Johnson and Johnson vaccine is currently limited due to previous manufacturing issues.
- PWHD started conducting homebound vaccinations on 5/1.
  - As of 5/7, there were 34 (high of 54) remaining on the list

### Vaccine Appointment Updates

- Walk-ins are now allowed at all VDH-operated clinics, and any resident can be served regardless of where they live or work.
  - Appointments are still encouraged.
- <u>Vaccinate.virginia.gov</u> now has a link to VASE+ to search for appointments.
- <u>Vaccines.gov</u> has links to appointments for other healthcare and pharmacy providers.
  - Anyone can go to any VDH-operated clinic to receive their 2nd dose regardless of where they got their first dose.
  - You must receive the same vaccine for both doses; Pfizer and Moderna are NOT interchangeable.

## **Community Health Equity Vaccine Clinics and Outreach Events**



#### **Events conducted last week (4/25 – 5/1):**

- Daily: booth at Manassas Mall
- Tuesday Wednesday : 2<sup>nd</sup> Dose Clinic at Metz Middle School
- Tuesday Wednesday: Booth at Unity Reid HS (Tues) and Forest Park HS (Wed) during shoe truck event for PWCS custodial staff
- Friday: Canvasing in Irongate Community and booth at Dar Al Noor
- Saturday: PWHD mobile vaccine clinic at Dar Al Noor Islamic Community Center and booth at PWC Stepping out of COVID Walking into Wellness 5K event.

#### This week's events include:

- Daily: booth at Manassas Mall
- Tuesday: Booth at H-Mart in Manassas
- Wednesday: Booth at Al-Barakah Halal Supermarket in Woodbridge
- Thursday Saturday: 2<sup>nd</sup> dose mobile vaccine clinic at Mother of Mercy Clinic with Sentara
- Saturday: Booth at Latin American Artisans & Entrepreneurs EXPO in Manassas

### **Ongoing Outreach Campaign**



## **Help Stop COVID-19**







WEAR A MASK
SOCIAL DISTANCE
WASH YOUR HANDS
GET THE VACCINE WHEN IT IS YOUR TURN

TO KEEP YOU AND YOUR LOVED ONES SAFE





pwcgov.org/covid19