METROPOLITAN WASHINGTON CLIMATE PLANNING

Jeff King, Climate, Energy and Air Program Director Maia Davis, Senior Environmental Planner Metropolitan Washington Council of Governments (COG)

Prince William County Environmental Commission

June 1, 2022



Presentation Overview

- Metropolitan Washington Climate Planning Background
- Metropolitan Washington 2030 Climate and Energy Action Plan
- Local and Regional Greenhouse Gas (GHG) Emissions Inventories
- COG Local Climate Planning Implementation Support and Resources



METROPOLITAN WASHINGTON CLIMATE PLANNING BACKGROUND

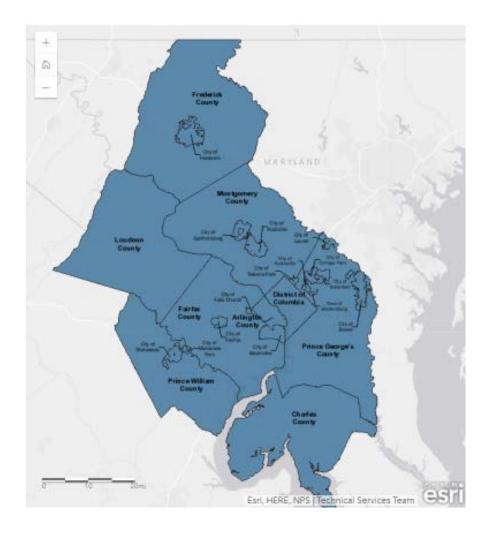


COG & Our Region

- COG Members: 24

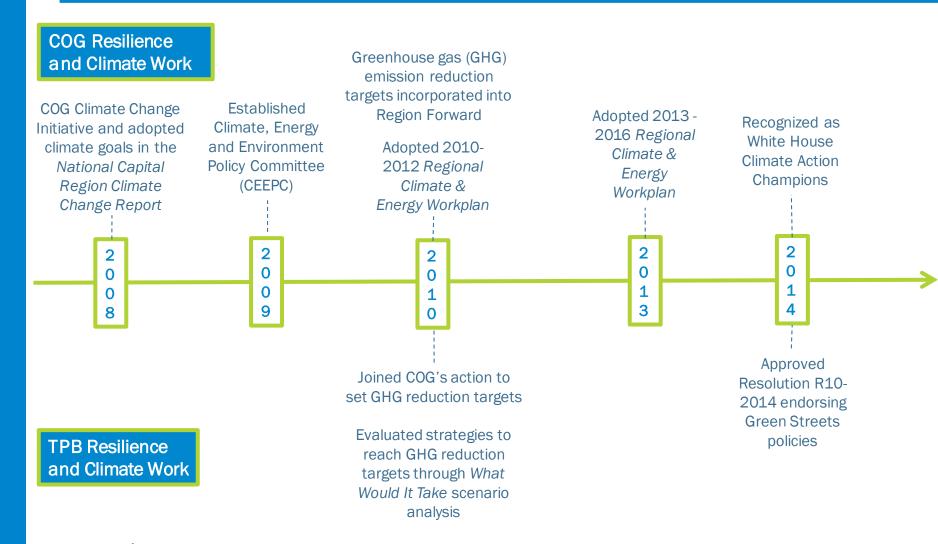
 local governments,
 states of Maryland and
 Virginia, U.S. Congress;

 300+ officials
- Policy direction in Region Forward's vision for a more prosperous, accessible, livable, sustainable, and equitable region

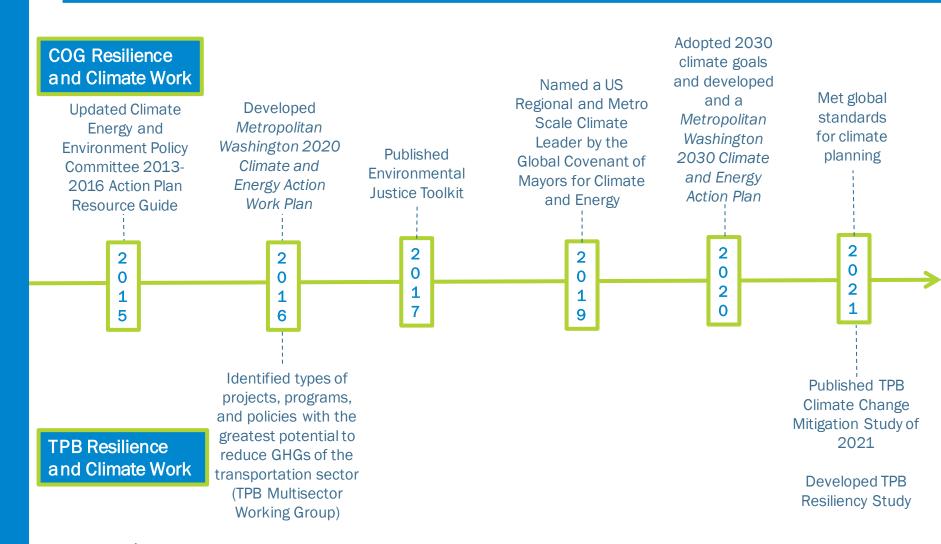




COG's Climate Action History



COG's Climate Action History (continued)





METROPOLITAN WASHINGTON CLIMATE 2030 CLIMATE AND ENERGY ACTION PLAN



Global Covenant of Mayors





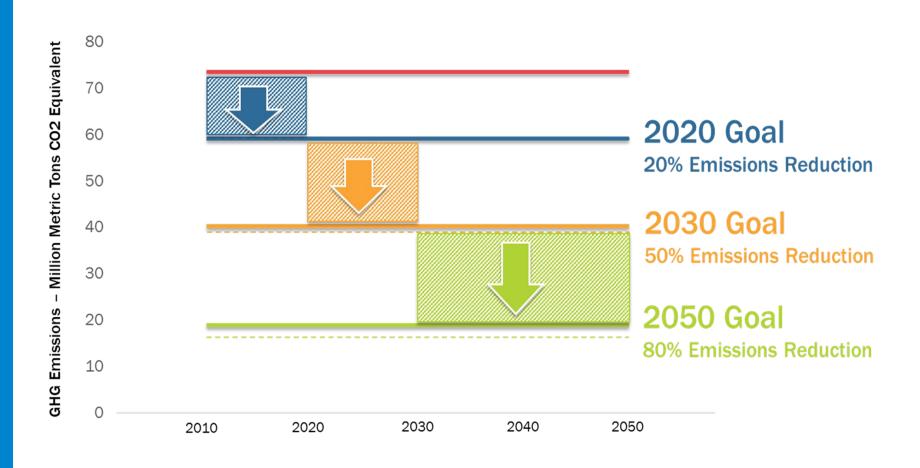


Climate Collaborative Guiding Principles

Principle	Description
1. Collective Action	We will continue to work together to leverage our impact and facilitate application at scale.
2. Effective Partnerships	We will continue to share best practices, learn together, and coordinate on implementation to advance regional transformation.
3. Lead by Example	We have a continued commitment to internal implementation of long-term solutions to reduce the climate impacts of our operations.
4. Integration	We understand climate action is inherently multidisciplinary and will promote cross-department coordination, including in areas such as equity, health, and economic development.
5. Flexibility	We understand the need for flexibility in how our public agencies and stakeholders across the DC, MD, and VA work to achieve regional GHG goals.
6. Transparency	We will continue to measure and report progress in a manner easily understandable by all.
7. Innovation	We support a just transition to a clean energy economy through the application of innovative technology, policies, and processes by public and private sectors.
8. Community Leadership We will continue to educate, motivate, and empower action from community's institutions, businesses, non-profits, and residents.	
9. Inclusive Engagement	We commit to inclusive community engagement and equitable provision of climate and energy programs and services.
10. Advocacy	We will continue to support state and federal policies and programs that protect the human and environment health of our communities.



Regional GHG Mitigation Goals





Climate Resilience Goals

In October 2020, per CEEPC's recommendation, the COG Board adopted (and TPB affirmed) the climate resilience goal of becoming a Climate Ready Region and making significant progress towards becoming a Climate Resilient Region by 2030.

Climate Ready Region:

To be Climate Ready by 2030, all local governments must assess current and future climate risks, and be actively integrating climate planning across government plans, operations, and communications.

Climate Resilient Region:

To fully be a Climate Resilient Region, the region must have the ability to adapt and absorb against disturbances caused by current and future, acute and chronic climate impacts and successfully maintain essential functions.

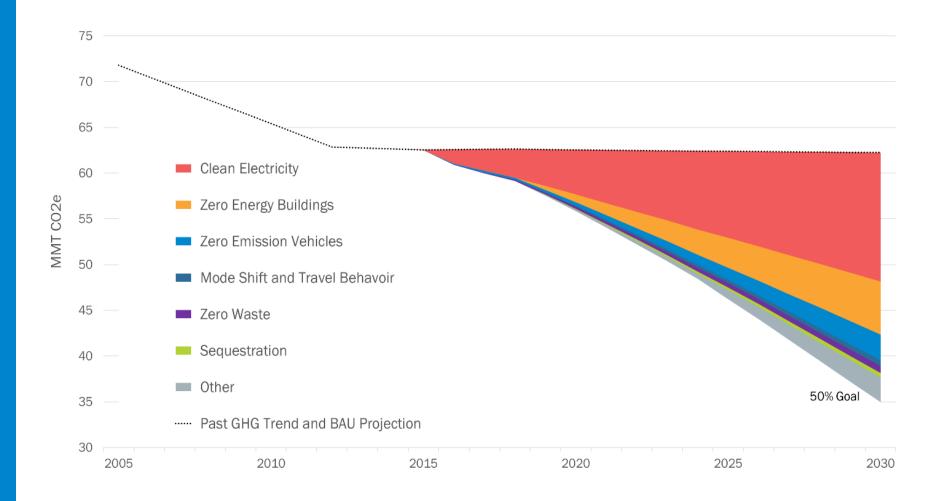


Four Main Plan Elements

Element	Description		
1. Greenhouse Gases	Summary of regional GHG inventory trends from 2005 – 2018, business-as-usual (BAU) GHG emission projections through 2030, and technical scenario showing what it will take for the region to reach GHG reductions of 50% below 2005 levels by 2030.		
2. Climate Mitigation Strategy	CEEPC's priority collaborative mitigation actions to move the region toward achieving the GHG emission reduction goal of 50% by 2030, below 2005 levels. Climate action areas include Planning, Equity, Clean Electricity, Zero Energy Buildings, Zero Emission Vehicles, Mode Shift and Travel Behavior, Zero Waste, and Sequestration.		
3. Climate Risks and Vulnerabilities	Summary of the Regional Climate, Risk and Vulnerability Assessment (CRVA). Evaluates climate hazards: extreme heat, drought, lightning and thunderstorms, flash and riverine flooding, coastal flooding and extreme winter conditions.		
4. Climate Resilience Strategy	CEEPC's priority collaborative climate resilience actions to move the region toward achieving the goal of becoming a Climate-Ready Region and making significant progress to be a Climate Resilient Region by 2030. The action areas include Planning, Equity, and Resilient Infrastructure.		



2030 Scenario





Mitigation Actions

Climate Action Area	Action ID	Priority Collaborative Action			
Planning	PL - 1	Advance Climate Planning and Track Progress			
	EQ - 1	Enable Equitable Planning Practices			
Equity	EQ - 2	Prioritize Sustainable Energy Access for All			
Clean Electricity	CE - 1	Advocate for Aggressive Renewable Portfolio Standards			
	CE - 2	Accelerate Development of On-Site Renewables			
	CE - 3	Accelerate Deployment of Battery Storage			
	CE - 4	Accelerate Development of Microgrids for Critical Infrastructure			
	CE - 5	Accelerate Development of Large-Scale Off-Site Renewables			
	CE - 6	Advocate for and Implement Community Choice Aggregation			
Zero Energy Buildings	ZEB - 1	Expand Building Benchmarking Requirements			
	ZEB - 2	Accelerate Deep Building Retrofits			
	ZEB - 3	Enhance Green Building Codes and Policies to Facilitate Net Zero Energy Building Development			
	ZEB - 4	Expand Proper Disposal and Leak Detection of Refrigerants			



Mitigation Actions (continued)

Climate Action Area	Action ID	Priority Collaborative Action		
Zero Emission Vehicles	ZEV - 1	Expand Light-Duty Electric Vehicle Deployment		
	ZEV - 2	Accelerate Electrification of Medium- and Heavy-Duty Vehicles		
	ZEV - 3	Build Out Regional Electric Vehicle Charging Network		
Mode Shift and Travel Behavior	MSTB-1	Invest in Infrastructure that Increases Transit, Carpooling, and Non-Motorized Travel		
	MSTB-2	Bring Jobs and Housing Closer Together		
	MSTB-3	Enhance Options for Commuters		
Zero Waste	ZW - 1	Implement Curbside Organics Recycling Programs		
	ZW - 2	Reduce Solid Waste Generation		
	ZW - 3	Build Markets for Circularity		
Sequestration	SQ - 1	Strategically Plant New Trees on Publicly Owned Land		
	SQ - 2	Enhance Regulatory Capacity to Manage Tree Canopy and Forest Protection		
	SQ - 3	Enhance Incentives and Financing Mechanisms for Tree Planting and Preservation on Privately Owned Lands		



Resilience Actions

Climate Action Area	Action ID	Priority Collaborative Action	
	PL - 2	Support Capacity Building for Climate Resilience Planning	
Planning	PL - 3	Develop Integrated Approach to Climate Resilience Planning	
	PL - 4	Update Local Regional Plans to Address Climate Risks	
Equity	EQ-3	Support Engagement of the Public on Climate Risks, with a Particul Emphasis on Potentially Vulnerable Populations	
	EQ - 4	Support Equitable Secure Energy Access	
	RI - 1	Support Establishment of Resilience Hubs	
Resilient Infrastructure	RI - 2	Improve the Resilience of Critical Infrastructure	
	RI - 3	Implement Measures to Equitably Address Urban Heat Island	
	RI - 4	Enhance Green Infrastructure Networks	
	RI - 5	Implement Measures to Reduce Flood Risk	

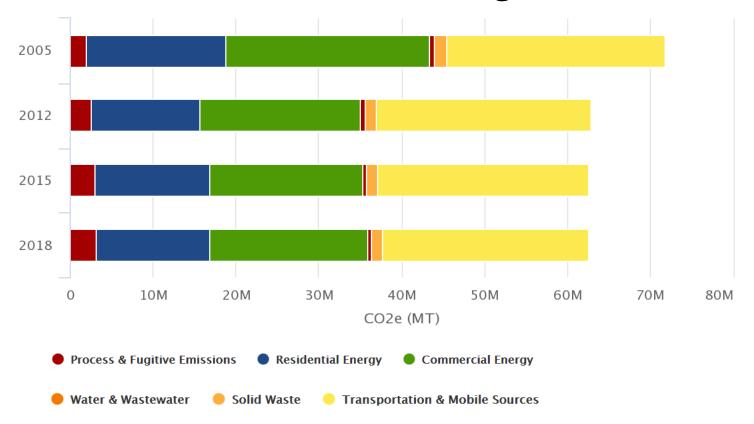


LOCAL AND REGIONAL GREENHOUSE GAS INVENTORIES



Regional GHG Emissions Trends

13% Reduction in GHGs across region, 2005 - 2018



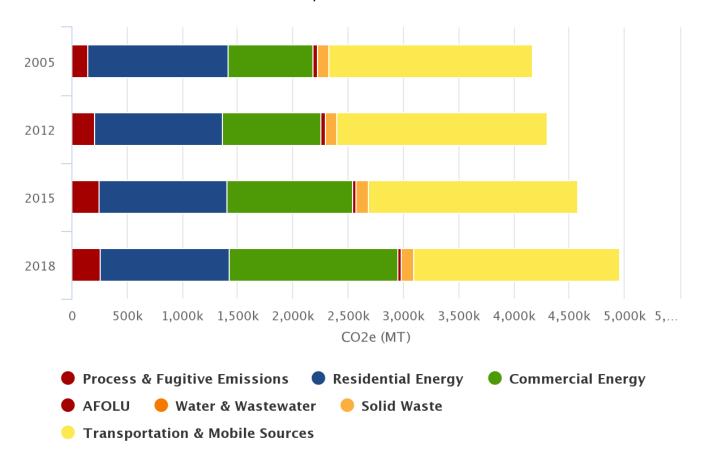
Source: ClearPath output

Note: ClearPath is an online greenhouse gas inventory tool. ClearPath is a product of ICLEI - Local Governments for Sustainability.



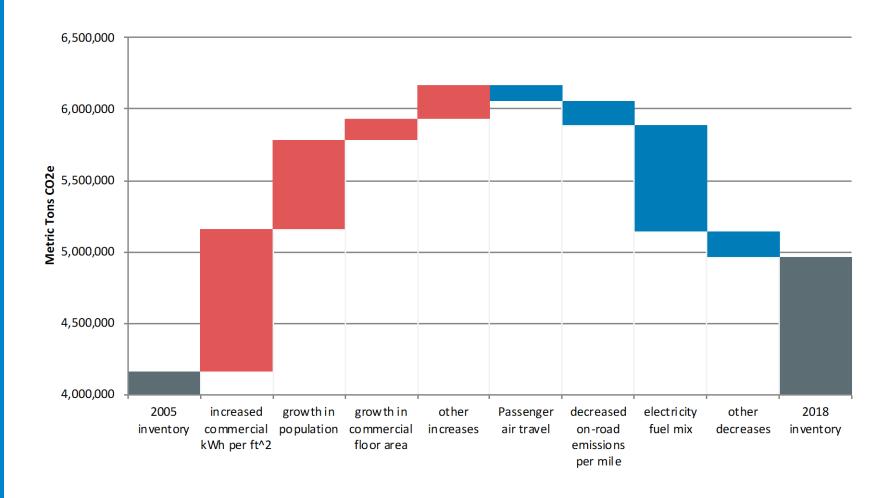
Prince William GHG Emissions Trends

• 19% Increase in GHGs, 2005 - 2018





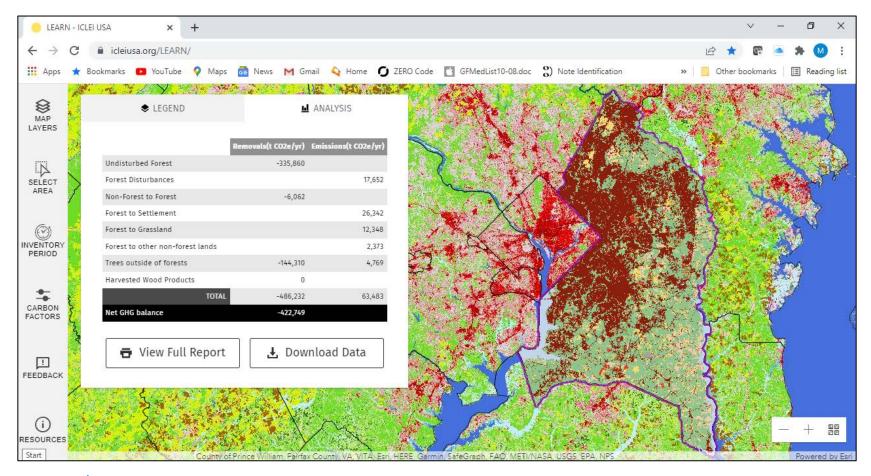
Prince William Drivers of GHG Change





Land Use – Forests and Trees

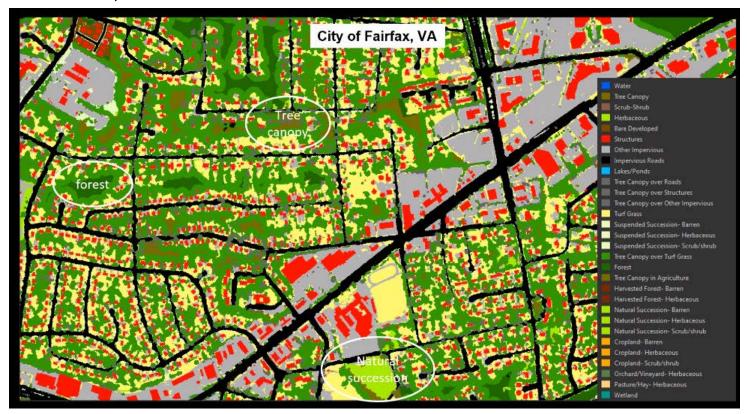
ICLEI/WRI LEARN Tool, 30-meter resolution data





Land Use – Forests and Trees

LEARN integrating <u>Chesapeake Bay High Resolution Data</u> (1- meter high resolution data)





2020 Inventory Timeline – What's Left

Tasks	Summer 2022	Fall 2022	Winter 2022
On-Road, Off-Road, Rail			
HFCs			
Non-Utility Fuel (Fuel Oil and Propane)			
Draft Deliverables			
Comment Period and 1-on-1 Meetings			
Final Changes			
GHG Drivers of Change Analysis			
Forest and Tree Sequestration Analysis			
Fact Sheet Development			
Final Deliverables and Promote			



Regional COVID Resources

There are a wide variety of regional resources available that can help inform and explain how COVID impacts 2020 GHG emissions.

https://www.mwcog.org/about-us/covid-19/

- COVID-19 Impacts in Metropolitan Washington
- COVID-19 Travel Monitoring Snapshot
- Regional Economic Monitoring System (REMS) Report
- CEEPC March 24, 2021 Meeting, Agenda Item #5: 2020
 COVID-19 Impact on Emissions Presentation
- COG updates members on economic impacts from COVID-19



COG LOCAL CLIMATE PLANNING IMPLEMENTATION SUPPORT AND RESOURCES



COG Local Climate and EV Support

- Technical Analytics
 - GHG Emissions Inventories
 - Business-As-Usual Projections
 - Mitigation Scenarios
 - Climate Risk and Vulnerability
 Assessments
- Contract mechanism to access expert consultant support

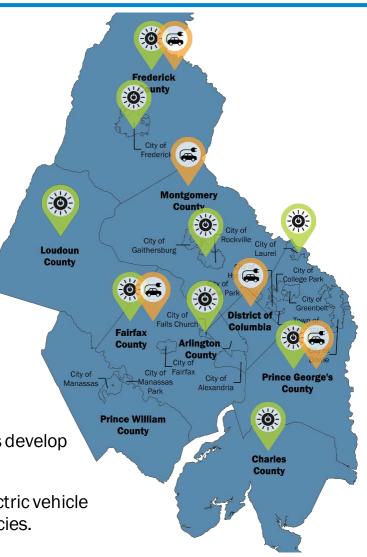


COG helping governments, agencies develop climate and energy action plans.



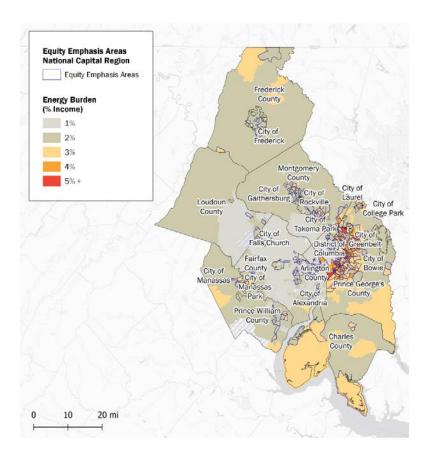
COG coordinating local/regional electric vehicle and zero emission fleet plans & policies.





Data and Tools

- GHG inventories, GHG drivers of change, projections
- Tracking progress on local and regional (<u>dashboard</u>) key performance indicators including trends for renewable systems, green building, electric vehicles.
- Equity mapping to evaluate community impact on flooding, sea level rise, heat, energy burden, health equity



Source: US Department of Energy Low-Income Energy Affordability Data (LEAD) Tool & MWCOG Equity Emphasis Areas



Coordinated Policy Guidance

- 2005 Regional Green Building Policy
- 2012 Regional Green Streets Policy
- 2014 model local solar policies, permitting and inspection guidance
- 2021 Tree Canopy Cookbook





Local Technical Assistance and Coordinated Implementation

- Local govt energy efficient fleet assessments
- Clean energy feasibility assessments
- Street light assessments and technical assistance
- Coastal Storm Risk Management Study
- Military Installation Resilience Review
- Mid-Atlantic PACE Alliance
- Mid Atlantic Purchasing Team
- Energy emergency preparedness exercises
- Technical trainings and capacity building



Local Implementation – Solar

MWCOG coordinated solar feasibility studies on > 170 public facilities and bulk solar procurement for public facilities.

MWCO coordinated the launch of a dozen solar co-ops across region.





Local Implementation – Clean Diesel

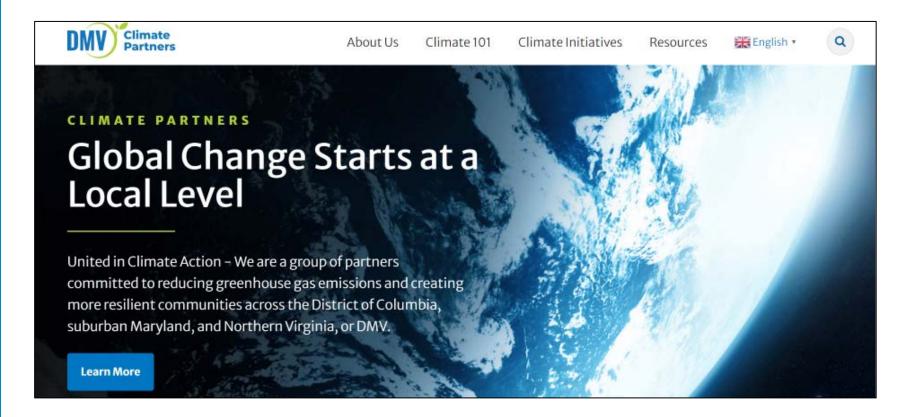
MWCOG has partnered with > 12 equipment owners and leveraged the EPA Diesel Emission Reduction Act (DERA) program to repowering fleets to clean diesel 5 marine vessel projects, 5 locomotive engines, and non-road highway construction equipment operating across the region.





Engagement – DMV Climate Partners

<u>DMV Climate Partners</u> website and weekly e-news with the latest local and national climate news, events, funding opportunities, jobs, and resources for residents. <u>Subscribe</u> to the e-news today!





Engagement - Climate Awards

- Climate and Energy Leadership Awards for government agencies, NGOs, and educational institutions
- Apply or <u>nominate</u> an organization now through June 30!





Engagement - Auto Show

Metropolitan Washington Auto Show Electric Vehicle (EV) Pavilion,

EV Ride and Drive, and Public Policy Day training sessions





Jeff King

Air and Climate Program Director (202) 962-3238 jking@mwcog.org

Maia A. Davis

Senior Environmental Planner (202) 962-3227 jking@mwcog.org

mwcog.org

777 North Capitol Street NE, Suite 300 Washington, DC 20002

