DEVLIN ROAD WIDENING (UNIVERSITY BOULEVARD TO JENNELL DRIVE)

PRINCE WILLIAM COUNTY LOCALLY ADDMINISTERED PROJECT VDOT PROJECT NO.: 0621-076-605-C501, UPC 118253

BRISTOW, VA

FINAL DESIGN NOISE ANALYSIS TECHNICAL REPORT

October 2022

Prepared for:

Prince William County Department of Transportation



Prepared by:



THIS PAGE INTENTIONALLY LEFT BLANK

Executive Summary

This Noise Analysis Technical Report analyzes possible future worst-case traffic noise impacts and possible abatement measures resulting from the Devlin Road Widening Project. Prince William County Department of Transportation (PWC DOT) has proposed widening of approximately 0.7 miles of Devlin Road (Route 621) from University Boulevard to Jennell Drive. The existing two-lane road would be widened to four lanes with a median, curb and gutter, a sidewalk, and a shared-use path. This project is an extension of the Balls Ford Road / Route 234 interchange project that is currently under construction.

The report conforms to the regulations and standards of the Federal Highway Administration's (FHWA) 23 CFR 772 Procedures for Abatement of Highway Traffic Noise and Construction Noise (July 13, 2011) for Type I projects as well as the current Virginia Department of Transportation (VDOT) State Noise Abatement Policy. The Noise Abatement Criteria (NAC), which represent the threshold at which abatement of highway traffic noise must be considered for specific types of land uses, was used for determining traffic noise impacts as established by FHWA (23 CFR 772). The regulations do not mandate that the abatement criteria be met in all situations, but rather require that reasonable and feasible efforts be made to provide noise mitigation when the noise abatement criteria are approached or exceeded.

This study details the final noise impact assessment for existing (2022) conditions and design year (2045) Build conditions. Traffic on Devlin Road was determined to be the primary source of noise attributed to the traffic noise impacts within the study area. Traffic noise modeling was performed using FHWA's Traffic Noise Model (TNM) Version 2.5.

Noise impacts were predicted for the design year (2045) Build condition resulting from worst noise hour traffic noise levels approaching or exceeding the NAC. Land use in the study area is predominately single-family residential and includes a portion of outdoor use areas of the Chris Yung Elementary School.

Traffic noise levels under the Build condition would result in a total of 42 impacted receptors that represent 34 single-family residential outdoor use areas. Since the maximum increase in traffic noise levels from existing (2022) to build (2045) conditions was determined to be 6 dB, there would be no substantial traffic noise impacts (an increase of 10 dB or more) within the study area. **Table ES-1** shows the range of modeled traffic noise levels and resulting impact counts for each condition.

Condition (Year)	Predicted Range of Traffic Noise Levels (dBA)	Total Impacted Receptors	Total impacted Dwelling Units	
Existing (2022)	35 to 66	1	1	
Build (2045)	38 to 68	42	34	

Table ES-1. Summary of Modeled Traffic Noise Levels and Impacted Receptors

Noise abatement measures were evaluated where future noise impacts are predicted to occur. Three noise barriers and one barrier system were evaluated in this report and would provide both feasible and reasonable traffic noise abatement for all 34 impacted single-family residential outdoor use areas as well as for 25 non-impacted outdoor use areas.

The total length of the feasible and reasonable barriers would be approximately 4,189 feet; the height would range from 10 to 18 feet and the total surface area would be 48,750 square feet. These dimensions would result in a total cost of \$2,047,500 with an assumed cost per square foot of \$42, which is the statewide average in Virginia. An overview of the parameters and analysis calculations for each barrier is shown in **Table ES-2**.

Barrier	Insertion Loss (IL) (dBA)	Average Insertion Loss (dBA)	Height (ft)	Total Length (ft)	Total Area (ft ²)	Impacted and Benefited Units / Total Impacted Units	Additional Benefited Units / Total Benefited Units	Area / Benefited	Cost (\$42/ft ²)
Barrier A	5 to 12	8	14	922	12,908	8/8	6/14	922	\$542,136
Barrier B	5 to 11	9	12 to 18	966	12,832	11/11	1/12	1,069	\$538,944
Barriers E1 & E2	5 to 12	9	10	1,261	12,610	10/10	5/15	841	\$529,620
Barrier F	5 to 12	7	10	1,040	10,400	5/5	13/18	578	\$436,800

Note:

Indicates that evaluated noise barrier meets both feasible and reasonable criteria.

During the construction phase of the proposed project, noise from construction activities may intermittently dominate the noise environment in the immediate area of construction. Any construction noise impacts that may occur as a result of roadway construction are anticipated to be temporary in nature and would cease upon completion of the project construction phase. The contractor will be required to conform to the specifications found in VDOT's 2020 *Road and Bridge Specifications*, Section 107.16(b.3), "Noise." Adherence to this policy of establishing a maximum level of noise that construction operations can generate would reduce the potential impact of construction noise on the surrounding community.

TABLE OF CONTENTS

PAGE

Executive Summary	i
1 Introduction	1
1.1Project Description	1
1.2Purpose of the Noise Analysis Technical Report	1
2 Methodology	5
2.1Federal Regulation and State Policy Compliance	5
2.2Sound Level Metrics	6
2.2.1. Sound, Noise, and Acoustics	6
2.2.2. Frequency	6
2.2.3. Sound Pressure Levels and Decibels	6
2.2.4. Addition of Decibels	6
2.2.5. A-Weighted Decibels	7
2.2.6. Human Response to Changes in Noise Levels	7
2.3Sound Propagation	8
2.3.1. Geometric Spreading	9
2.3.2. Ground Absorption	9
2.3.3. Atmospheric Effects	9
2.3.4. Shielding by Natural or Human-Made Features	9
2.4Noise Descriptors	10
2.5Noise Abatement Criteria	10
2.6Noise Impact Determination and Analysis Procedure	11
2.7Traffic Noise Level Prediction	12
2.7.1. Highway Noise Computation Model	12
2.7.2. Modeling Assumptions and Considerations	13
2.7.3. Traffic Volumes and Flow Control	13
3 Existing Noise Environment	15
3.1Noise Measurement Procedure	15
3.2Noise Measurement Results	16
3.3Traffic Noise Model Validation	16
3.4Undeveloped Lands and Permitted Developments	17
3.5Common Noise Environment (CNE) Determination and Existing Noise Setting	
4 Future Noise Environment, Impacts, and Noise Abatement Determination	21
4.1Traffic Noise Impacts	
4.2Noise Abatement Determination	29
4.2.1. Warranted Criterion	29
4.2.2. Feasibility Criteria for Noise Barriers	
4.2.3. Reasonableness Criteria for Noise Barriers	29
4.3Alternative Abatement Measures	30

4.4Noise Barriers	
4.4.1. Barrier A – CNE A	
4.4.2. Barrier B – CNE B	
4.4.3. Barrier E – CNE E	
4.4.4. Barrier F – CNE F	
5 Construction Noise	41
6 Public Involvement Process	
6.1Noise-Compatible Land-Use Planning	
6.2Public Involvement Efforts	
7 References	45
8 List of Preparers	47

Appendix A	Receptor Locations and Evaluated Noise Barrier Locations
Appendix B	Noise Measurement Data, Site Photographs, and Equipment Calibration Records
Appendix C	Model Validation, Existing, and Future Traffic Data
Appendix D	Warranted, Feasible, and Reasonable Worksheets
Appendix E	Proposed Noise Barrier Details
Appendix F	County Response to Permits on Undeveloped Lands
Appendix G	Form HB 2577
Appendix H	Computer Noise Modeling Files

LIST OF TABLES

Table ES-1. Summary of Modeled Traffic Noise Levels and Impacted Receptors	ii
Table ES-2. Summary of Noise Abatement Measures	ii
Table 2-1. Activity Categories and Noise Abatement Criteria	11
Table 3-1. Short-Term Noise Measurement Results	16
Table 3-2. Noise Model Validation Results	17
Table 4-1. Predicted Traffic Noise Levels	24
Table 4-2. Evaluated Noise Barrier Parameters	35
Table 4-3. Predicted Noise Barrier Insertion Loss	36

LIST OF FIGURES

Figure 1-1. Project Location Map	. 3
Figure 2-1. Typical A-Weighted Noise Levels	. 8

1 Introduction

1.1. Project Description

Prince William County Department of Transportation (PWC DOT) has proposed widening of approximately 0.7 miles of Devlin Road (Route 621) from University Boulevard to Jennell Drive. The existing two-lane road would be widened to four lanes with a median, curb and gutter, a sidewalk, and a shared-use path. This project is an extension of the Balls Ford Road / Route 234 interchange project that is currently under construction. The project location is shown in **Figure 1-1**.

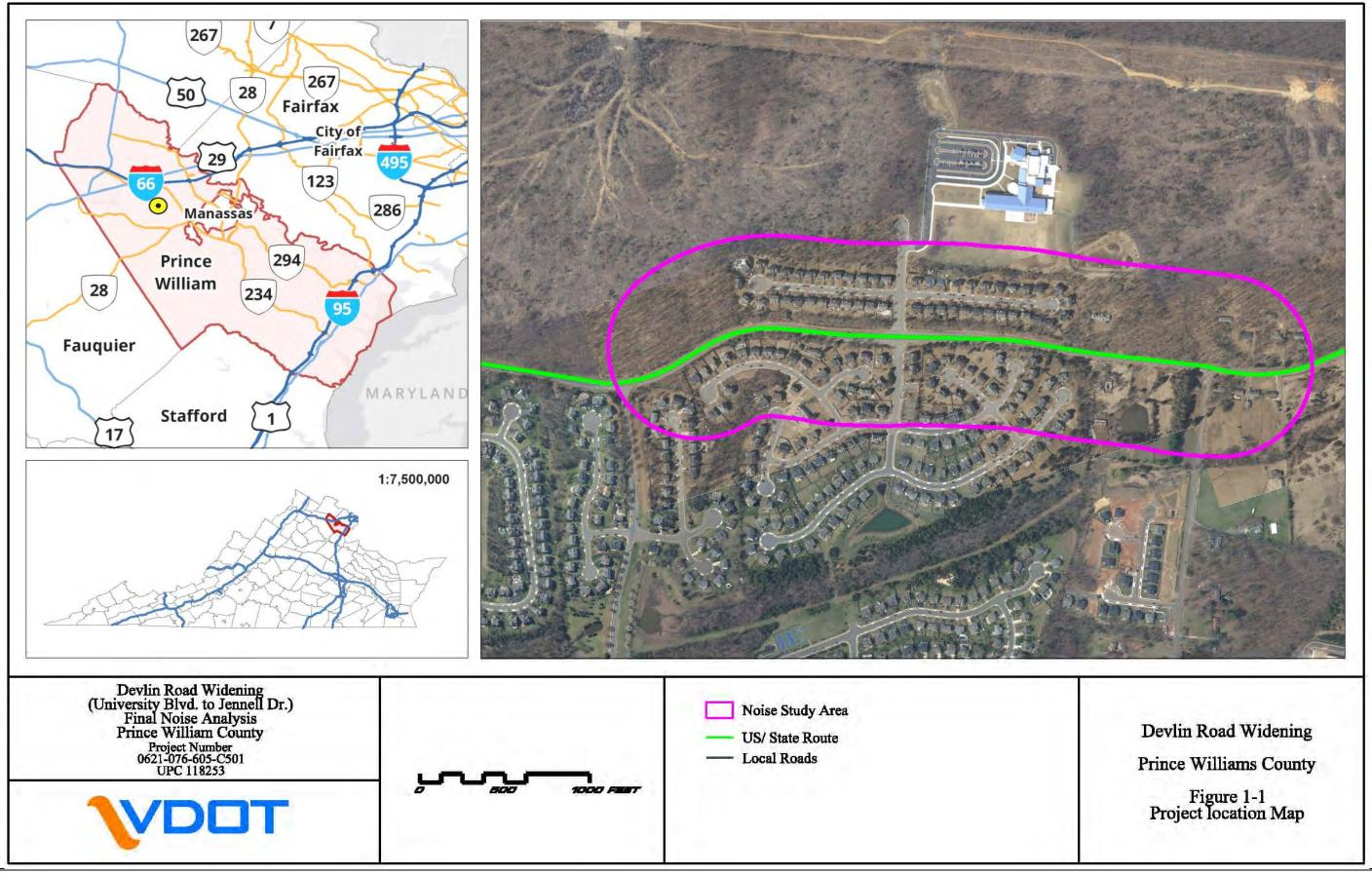
1.2. Purpose of the Noise Analysis Technical Report

The purpose of this Noise Analysis Technical Report is to evaluate noise impacts and abatement under the requirements of Title 23, Part 772 of the Code of Federal Regulations (23 CFR 772) "Procedures for Abatement of Highway Traffic Noise." The 23 CFR 772 regulations provide procedures for preparing operational and construction noise studies and evaluating noise abatement/mitigation considered for federal and federal-aid highway projects. According to 23 CFR 772.3, all highway projects that are developed in conformance with this regulation are deemed to be in conformance with Federal Highway Administration (FHWA) noise regulations.

This final noise abatement design evaluation was performed for the barriers discussed in the Noise Analysis Technical Report (Parsons, 2021) which was submitted in November 2021 and identified three barriers and one barrier system which provide traffic noise abatement for four areas.

This study includes (a) short-term noise measurements; (b) roadway traffic noise modeling using FHWA's Traffic Noise Model (TNM); and (c) feasible and reasonable noise abatement measures.

THIS PAGE INTENTIONALLY LEFT BLANK



Project No. 0621-076-605-C501, UPC 118253

THIS PAGE INTENTIONALLY LEFT BLANK

2 Methodology

2.1. Federal Regulation and State Policy Compliance

The Noise Control Act of 1972 gives the US Environmental Protection Agency (USEPA) the authority to establish noise regulations to control major noise sources, including motor vehicles and construction equipment. Furthermore, the USEPA is required to set noise emission standards for motor vehicles used for interstate commerce and the FHWA is required to enforce the USEPA noise emission standards through the Office of Motor Carrier Safety. The National Environmental Policy Act (NEPA) of 1969 gives broad authority and responsibility to Federal agencies to evaluate and mitigate adverse environmental impacts caused by Federal actions. FHWA is required to comply with NEPA, including mitigating adverse highway traffic noise effects.

The Federal-Aid Highway Act of 1970 mandates FHWA to develop standards for mitigating highway traffic noise. It also requires FHWA to establish traffic noise level criteria for various types of land uses. The Act prohibits FHWA approval of federal-aid highway projects unless adequate consideration has been made for noise abatement measures to comply with the standards. FHWA regulations for highway traffic noise for federal-aid highway projects are contained in 23 CFR 772 Procedures for Abatement of Highway Traffic Noise and Construction Noise (23 CFR 772 2011). The regulations contain noise abatement criteria, which represent the threshold at which abatement of highway traffic noise must be considered for specific types of land uses. The regulations do not mandate that the abatement criteria be met in all situations, but rather require that reasonable and feasible efforts be made to provide noise mitigation when the abatement criteria are approached or exceeded.

The Virginia Department of Transportation (VDOT) State Noise Abatement Policy was developed to implement the requirements of 23 CFR 772 Procedures for Abatement of Highway Traffic Noise and Construction Noise, FHWA's Highway Traffic Noise Analysis and Abatement Policy and Guidance (FHWA 2011), and the noise-related requirements of NEPA. The current VDOT State Noise Abatement Policy became effective on July 13, 2011 and was last updated on February 15, 2022 (VDOT 2022).

Under Title 23 CFR 772.7, projects are categorized as Type I, Type II, or Type III projects. Type I projects include those that create a completely new noise source, as well as those that increase the volume or speed of traffic or move the traffic closer to a receiver. Type I projects include the physical alteration of an existing highway where there is substantial horizontal alterations and the addition of through-traffic lanes. A Type II project is a noise barrier retrofit project that involves no changes to highway capacity or alignment. Projects unrelated to increased noise levels, such as striping, lighting, signing, and landscaping projects would be considered Type III. This project would be considered a Type I project.

2.2. Sound Level Metrics

The following sections describe the necessary technical terminologies and concepts that are used when presenting and discussing the noise study analysis.

2.2.1. Sound, Noise, and Acoustics

Sound can be described as the mechanical energy of a vibrating object transmitted by pressure waves through a liquid or gaseous medium (e.g., air) to a hearing organ, such as a human ear. Noise is defined as loud, unexpected, or annoying sound. In the science of acoustics, the fundamental model consists of a sound (or noise) source, a receiver, and the propagation path between the two. The loudness of the noise source and obstructions or atmospheric factors affecting the propagation path to the receiver determines the sound level and characteristics of the noise perceived by the receiver. The field of acoustics deals primarily with the propagation and control of sound.

2.2.2. Frequency

Continuous sound can be described by frequency (pitch) and amplitude (loudness). A lowfrequency sound is perceived as low in pitch. Frequency is expressed in terms of cycles per second, or Hertz (Hz) (e.g., a frequency of 250 cycles per second is referred to as 250 Hz). High frequencies are sometimes more conveniently expressed in kilohertz (kHz), or thousands of Hertz. The audible frequency range for humans is generally between 20 Hz and 20,000 Hz.

2.2.3. Sound Pressure Levels and Decibels

The amplitude of pressure waves generated by a sound source determines the loudness of that source. Sound pressure amplitude is measured in micro-Pascals (μ Pa). One μ Pa is approximately one hundred billionth (0.0000000001) of normal atmospheric pressure. Sound pressure amplitudes for different kinds of noise environments can range from less than 100 to 100,000,000 μ Pa. Because of this huge range of values, sound is rarely expressed in terms of μ Pa. Instead, a logarithmic scale is used to describe sound pressure level (SPL) in terms of decibels (dB). The threshold of hearing for humans is 0 dB, which corresponds to 20 μ Pa.

2.2.4. Addition of Decibels

Because decibels are logarithmic units, SPLs cannot be added or subtracted through ordinary arithmetic means. Under the decibel scale, a doubling of sound energy corresponds to a 3-dB increase. In other words, when two identical sources are each producing sound of the same loudness, the resulting sound level at a given distance would be 3 dB higher than one source under the same conditions. For example, if one automobile produces an SPL of 70 dB when it passes an observer, two cars passing simultaneously would not produce 140 dB—rather, they would combine to produce 73 dB. Under the decibel scale, three sources of equal loudness together produce a sound level 5 dB louder than one source.

2.2.5. A-Weighted Decibels

The decibel scale alone does not adequately characterize how humans perceive noise. The dominant frequencies of a sound have a substantial effect on the human response to that sound. Although the intensity (energy per unit area) of the sound is a purely physical quantity, the loudness or human response is determined by the characteristics of the human ear.

Human hearing is limited in the range of audible frequencies as well as in the way it perceives the SPL in that range. In general, people are most sensitive to the frequency range of 1,000–8,000 Hz, and perceive sounds within that range better than sounds of the same amplitude in higher or lower frequencies. To approximate the response of the human ear, sound levels of individual frequency bands are weighted, depending on the human sensitivity to those frequencies. Then, an "A-weighted" sound level (expressed in units of dBA) can be computed based on this information.

The A-weighting network approximates the frequency response of the average young ear when listening to most ordinary sounds. When people make judgments of the relative loudness or annoyance of a sound, their judgments correlate well with the A-weighted levels of those sounds. Other weighting networks have been devised to address high noise levels or other special problems (e.g., B-, C-, and D-scales), but these scales are rarely used in conjunction with highway-traffic noise. Noise levels for traffic noise reports are typically reported in terms of A-weighted decibels or dBA. **Figure 2-1** shows typical A-weighted noise levels for various noise sources.

2.2.6. Human Response to Changes in Noise Levels

As discussed above, doubling sound energy results in a 3-dB increase in sound. However, given a sound level change measured with precise instrumentation, the subjective human perception of a doubling of loudness will usually be different than what is measured.

Under controlled conditions in an acoustical laboratory, the trained, healthy human ear is able to discern 1-dB changes in sound levels, when exposed to steady, single-frequency ("pure-tone") signals in the mid-frequency (1,000 Hz–8,000 Hz) range. In typical noisy environments, changes in noise of 1 to 2 dB are generally not perceptible. However, it is widely accepted that people are able to begin to detect sound level increases of 3 dB in typical noisy environments. Furthermore, a 5-dB increase is generally perceived as a distinctly noticeable increase, and a 10-dB increase is generally perceived as a doubling of loudness. Therefore, a doubling of sound energy (e.g., doubling the volume of traffic on a highway) that would result in a 3-dB increase in sound would generally be perceived as barely detectable.

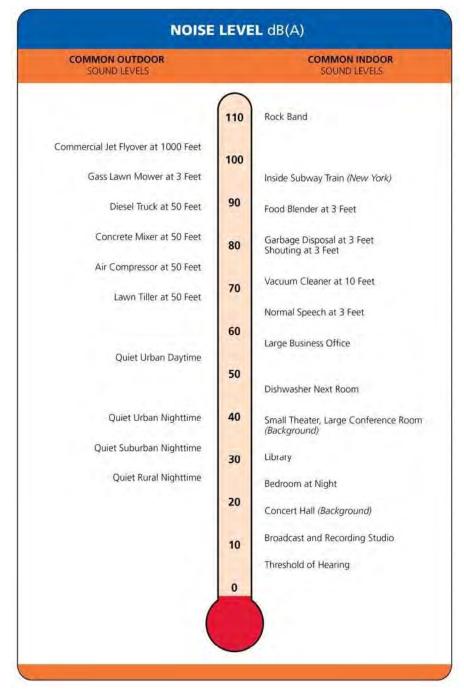


Figure 2-1. Typical A-Weighted Noise Levels

2.3. Sound Propagation

When sound propagates over a distance, it changes in level and frequency content. The manner in which noise reduces with distance depends on the following factors.

2.3.1. Geometric Spreading

Sound from a localized source (i.e., a point source) propagates uniformly outward in a spherical pattern. The sound level attenuates (or decreases) at a rate of 6 dB for each doubling of distance from a point source. Highways consist of several localized noise sources on a defined path, and hence can be treated as a line source, which approximates the effect of several point sources. Noise from a line source propagates outward in a cylindrical pattern, often referred to as cylindrical spreading. Sound levels attenuate at a rate of 3 dB for each doubling of distance from a line source.

2.3.2. Ground Absorption

The propagation path of noise from a highway to a receiver is usually very close to the ground. Noise attenuation from ground absorption and reflective-wave canceling adds to the attenuation associated with geometric spreading. Traditionally, the excess attenuation has also been expressed in terms of attenuation per doubling of distance. This approximation is usually sufficiently accurate for distances of less than 200 feet. For acoustically hard sites (i.e., sites with a reflective surface between the source and the receiver, such as a parking lot or body of water), no excess ground attenuation is assumed. For acoustically absorptive or soft sites (i.e., those sites with an absorptive ground surface between the source and the receiver, such as soft dirt, grass, or scattered bushes and trees), an excess ground-attenuation value of 1.5 dB per doubling of distance is normally assumed. When added to the cylindrical spreading, the excess ground attenuation results in an overall drop-off rate of 4.5 dB per doubling of distance.

2.3.3. Atmospheric Effects

Receivers located downwind from a source can be exposed to increased noise levels relative to calm conditions, whereas locations upwind can have lowered noise levels. Sound levels can be increased at large distances (e.g., more than 500 feet) from the highway due to atmospheric temperature inversion (i.e., increasing temperature with elevation). Other factors such as air temperature, humidity, and turbulence can also have some effects.

2.3.4. Shielding by Natural or Human-Made Features

A large object or barrier in the path between a noise source and a receiver can substantially attenuate noise levels at the receiver. The amount of attenuation provided by shielding depends on the size of the object and the frequency content of the noise source. Natural terrain features (e.g., hills and dense woods) and human-made features (e.g., buildings and walls) can substantially reduce noise levels. Walls are often constructed between a source and a receiver specifically to reduce noise. Taller barriers provide increased noise reduction.

2.4. Noise Descriptors

Although the A-weighted noise level may adequately indicate the level of environmental noise at any instant in time, community noise levels vary continuously and fluctuate over time. Some fluctuations are minor, but some are substantial. Some noise levels occur in regular patterns, but others are random. Some noise levels fluctuate rapidly, but others slowly. Some noise levels vary widely, but others are relatively constant. Most environmental noise includes a conglomeration of noise from distant sources, creating a relatively steady background noise in which no particular source is identifiable. Various noise descriptors have been developed to describe timevarying noise levels. The following are the noise descriptors most commonly used in traffic noise analysis:

- Equivalent Sound Level (Leq): Leq represents an average of the sound energy occurring over a specified period. In effect, Leq is the steady-state sound level containing the same acoustical energy as the time-varying sound that actually occurs during the same period. The 1-hour A-weighted equivalent sound level (Leq[h]) is the energy average of A-weighted sound levels occurring during a one-hour period.
- Percentile-Exceeded Sound Level (L_n): L_n represents the sound level exceeded for a given percentage of a specified period (e.g., L₁₀ is the sound level exceeded 10 percent of the time, and L₉₀ is the sound level exceeded 90 percent of the time).
- ✤ Maximum Sound Level (L_{max}): L_{max} is the highest instantaneous sound level measured during a specified period.
- ✤ Day-Night Level (L_{dn}): L_{dn} is the energy average of A-weighted sound levels occurring over a 24-hour period, with a 10 dB penalty applied to A-weighted sound levels occurring during nighttime hours between 10 p.m. and 7 a.m.

2.5. Noise Abatement Criteria

The State Noise Abatement Policy has adopted the Noise Abatement Criteria (NAC) that have been established by FHWA (23 CFR 772) for determining traffic noise impacts for a variety of land uses. The NAC, listed in **Table 2-1** for various activities, represent threshold at which, if approached or exceeded, consideration of noise abatement is required. The NAC apply to outdoor areas having frequent human use and where lowered noise levels are desired. They do not apply to the entire tract of land on which the activity is based, but only to that portion where the activity takes place. The NAC are given in terms of the hourly, A-weighted, equivalent sound level in decibels (dBA). The noise impact assessment is made using the guidelines listed in Table 2-1.

PART 772—NOISE ABATEMENT CRITERIA (Hourly A–Weighted Sound Level decibels (dBA) ¹					
Activity Category	$\begin{array}{c} \textbf{Activity} \\ \textbf{L}_{eq(h)}^4 \end{array}$	Criteria ² L _{10(h)}	Evaluation Location	Activity Description	
А	57	60	Exterior	Lands on which serenity and quiet are of extraordinary significance and serve an important public need and where the preservation of those qualities is essential if the area is to continue to serve its intended purpose.	
\mathbf{B}^3	67	70	Exterior	Residential.	
C ³	67	70	Exterior	Active sport areas, amphitheaters, auditoriums, campgrounds, cemeteries, day care centers, hospitals, libraries, medical facilities, parks, picnic areas, places of worship, playgrounds, public meeting rooms, public or nonprofit institutional structures, radio studios, recording studios, recreation areas, Section 4(f) sites, schools, television studios, trails, and trail crossings.	
D	52	55	Interior	Auditoriums, day care centers, hospitals, libraries, medical facilities, places of worship, public meeting rooms, public or nonprofit institutional structures, radio studios, recording studios, schools, and television studios.	
E ³	72	75	Exterior	Hotels, motels, offices, restaurants/bars, and other developed lands, properties or activities not included in A–D or F.	
F			Exterior	Agriculture, airports, bus yards, emergency services, industrial, logging, maintenance facilities, manufacturing, mining, rail yards, retail facilities, shipyards, utilities (water resources, water treatment, electrical), and warehousing.	
G				Undeveloped lands that are not permitted.	

Table 2-1. Activity Categories and Noise Abatement Criteria

¹Either $L_{eq(h)}$ or $L_{10(h)}$ (but not both) may be used on a project.

 2 The L_{eq(h)} and L_{10(h)} Activity Criteria values are for impact determination only, and are not design standards for noise abatement measures.

³ Includes undeveloped lands permitted for this activity category.

 4 VDOT uses the L_{eq(h)} designation

Source: 23 CFR Part 772, 2016.

2.6. Noise Impact Determination and Analysis Procedure

Traffic noise impacts, as defined in 23 CFR 772.5, occur when the predicted noise level in the design year approaches or exceeds the NAC specified in 23 CFR 772, or a predicted noise level substantially exceeds the existing noise level (a "substantial" noise increase). The terms "substantial increase" or "approach" are not specifically defined in 23 CFR 772; these criteria are defined on a state-by-state basis. Under VDOT policy, traffic noise impacts occur if either of the following two conditions is met:

The predicted traffic noise levels (future design year) approach or exceed the NAC, as shown in Table 2-1. The VDOT State Noise Abatement Policy defines an approach level to be used when determining a traffic noise impact. The "Approach" level has been defined by VDOT as 1 dB less than the NAC for Activity Categories A to E. For example, for a Category B receptor, 66 dBA would be approaching 67 dBA and would be considered an impact. If design year noise levels "approach or exceed" the NAC, then the activity is impacted and abatement measures must be considered.

The predicted traffic noise levels are substantially higher than the existing noise levels. A substantial noise increase has been defined by VDOT when the predicted (future design year) highway traffic noise levels exceed existing noise levels by 10 dB or more for all noise-sensitive exterior activity categories. For example, if a receptor's existing noise level is 50 dBA, and if the future noise level is 60 dBA, then it would be considered an impact. The noise levels of the substantial increase impact do not have to exceed the appropriate NAC. Receptors that satisfy this condition warrant consideration of highway traffic noise abatement.

If a traffic noise impact is identified within the project corridor, then consideration of noise abatement measures is necessary. The final decision on whether or not to provide noise abatement along a project corridor will take into account the feasibility of the design, the reasonableness or cost-effectiveness, and input from benefited property owners.

2.7. Traffic Noise Level Prediction

2.7.1. Highway Noise Computation Model

Since roadway noise can be determined accurately through computer modeling techniques for areas that are dominated by roadway traffic, design year traffic noise calculations have been predicted using FHWA's Traffic Noise Model (TNM) Version 2.5. The TNM was developed and sponsored by the U. S. Department of Transportation and John A. Volpe National Transportation Systems Center, Acoustics facility. The TNM estimates vehicle noise emissions and resulting noise levels based on reference energy mean emission levels. The existing and proposed alignments (horizontal and vertical) are input into the model, along with the receptor locations, traffic volumes of cars, medium trucks (vehicles with 2 axles and 6 tires), heavy trucks, average vehicle speeds, pavement type, and any traffic control devices. The TNM uses its acoustic algorithms to predict noise levels at the selected receptor locations by taking into account sound propagation variables, such as atmospheric absorption, divergence, intervening ground, barriers, and building rows (FHWA, 2004).

TNM input is based on a three-dimensional grid created for the study area to be modeled. All roadways, barriers, terrain lines, and receiver points are defined by x, y, and z coordinates. Receptors, defined as single points, are located at frequent outdoor use areas such as residences and playgrounds. Roadways, terrain lines, and barriers are coded into TNM as line segments defined by a series of points. A series of line segments that represent a particular modeling feature is often referred as a "line string". Line strings are created for all pertinent roadways and distinguishing terrain features within the study area. To obtain the elevations for existing and design conditions, line strings were draped onto three dimensional (3D) digital terrain map

(DTM) files. The line strings were then extracted from the design files and imported into TNM. Elevations for proposed roadways were extracted from the proposed DTM surface data.

2.7.2. Modeling Assumptions and Considerations

Receptors were modeled at a height of 5 feet above the corresponding elevation of their represented frequent outdoor use area, namely the backyards of residential properties. At some residences, there are second story frequent outdoor use areas in which the receptors are modeled at a height of 15 feet above the ground elevation. The propagation path between source and receiver is modeled in TNM by specifying special terrain features and building structures. Propagation of noise can be further specified by selecting ground types such as hard soil, loose soil, pavement, lawn, and field grass. The lawn option was chosen as the overall ground type for this study because other than roads, the study area is grassy and vegetated.

2.7.3. Traffic Volumes and Flow Control

Traffic noise is a function of traffic volumes and traffic speed. Noise increases with speed and higher volumes of traffic. However, at higher volumes, speed decreases (stop and go), so the worst-case traffic noise levels are experienced when there is a balance between the volume and speed. Since TNM produces hourly Leq values, all traffic inputs are based on hourly traffic volumes. The worst-case traffic noise levels produced within the peak noise hour can be – but is not always found to occur – during the peak hour volume. In some cases, the peak noise hour will occur before or after the AM or PM rush periods. In order to determine the noise levels generated by traffic, the TNM computer program requires inputs of traffic volumes, speeds, and vehicle types. The source of the volumes and speeds used for the noise analysis as well as the determination of the worst noise hour is discussed in the next section.

Traffic volumes were provided by the traffic engineers in Entrada format as hourly volumes for the Existing (2022) and Build (2045) alternatives. The Entrada data was imported into the loudest hour determination web application developed by VDOT to evaluate the calculated noise levels at test receptors 200 feet from the source. Speeds corresponding to the traffic volumes of each hour were included in the Entrada data. The peak noise hour was determined to occur at 4 PM for both the existing and future alternatives. *Appendix C* presents the comprehensive listing of the worst noise hour traffic volumes, speeds, and traffic distribution per direction of travel used for the noise analysis for the Existing and Build conditions.

THIS PAGE INTENTIONALLY LEFT BLANK

3 Existing Noise Environment

A field investigation was conducted to identify frequent outdoor use areas that could be subject to traffic noise impacts from the proposed project. Noise monitoring was also conducted in order to develop a comparison between the monitored results and the output obtained from the noise prediction model. This exercise was performed to validate the model so that it could be used with confidence to predict the worst hour traffic noise levels for the existing and future conditions. Short-term noise measurements of 20 minutes in duration were conducted at a total of four sites on June 23, 2021 within the project corridor. All four of the short-term measurements were conducted with simultaneous traffic recordings for noise model validation purposes. The short-term noise measurements were conducted during free flow traffic conditions.

3.1. Noise Measurement Procedure

Noise measurements were conducted in conformance with the guidelines outlined in the FHWA's "Measuring of Highway Related Noise," FHWA-DP-96-046. The following are brief descriptions of the measurement procedures used for this project:

- Microphones were primarily placed approximately 5 feet above the ground and were positioned more than 10 feet from any wall or building to prevent reflections or unrepresentative shielding of the noise where possible.
- Sound level meters were calibrated before and after each set of measurements.
- Following the calibration of equipment, a windscreen was placed over the microphone.
- ◆ Frequency weighting was set on "A", and the slow detector response was selected.
- * Results of the short-term noise measurements were recorded on data sheets in the field.
- Traffic was counted during the short-term measurements for model validation. Vehicle types were separated into three vehicle groups: automobiles, medium trucks (2-axle with 6-wheels but not including dually pick-up trucks), and heavy trucks (3 or more axle vehicles). Average traffic speeds were determined by pacing the traffic before and/or after the measurement.
- Wind speed, temperature, humidity, and sky conditions were observed and documented during the short-term noise measurements.

The instruments used for the noise measurements included the following:

- Sound Level Meter Larson Davis model 812.
- Larson Davis 812 Transducer Components Larson Davis model PRM828 microphone preamp; PCB model 2560, ¹/₂-inch pressure microphone.

- Acoustic Field Calibrators Larson Davis model CA250 constant pressure microphone calibrator.
- ✤ 4-inch diameter windscreen and tripods.
- ♦ Wind Monitor/Temperature and Humidity Gauge Kestrel 3000 Pocket Weather Meter.

Documentation of the short-term measurements, graphs, site photographs, and equipment certifications are located in *Appendix B*.

NOTE: Short-term noise monitoring is not a process to determine design year noise impacts or barrier locations. Short-term noise monitoring provides a level of consistency between what is present in real-world situations and how that is represented in the computer noise model. Short-term monitoring does not need to occur within every Common Noise Environment (CNE) to validate the computer noise model.

3.2. Noise Measurement Results

The dominant source of noise for all short-term measurement sites was traffic on Devlin Road. Project layout plans shown in Figures 1 and 2 in *Appendix A* present the measurement locations and the CNE designations. A CNE is defined as a group of receptors that share similar noise sources, traffic variables, and topographic features. Results for the short-term measurements are presented in **Table 3-1**.

Site No.	Street Address, City	CNE	Land Use	Meas. Date	Start Time*	Meas. L _{eq} , dBA ¹
ST1	8681 Night Watch Court, Bristow	А	Residential	6/23/2021	10:00 AM	61.5
ST2	8617 Placid Lake Court, Bristow	В	Residential	6/23/2021	9:20 AM	62.3
ST3	12620 Tide View Court, Bristow	С	Residential	6/23/2021	10:00 AM	55.3
ST4	8506 Trade Wind Court, Bristow	D	Residential	6/23/2021	9:20 AM	63.9

Table 3-1. Short-Term Noise Measurement Results

* - Measurements were conducted for a duration of 20 minutes.

3.3. Traffic Noise Model Validation

Measurement data at the four short-term sites were used for model validation. During the validation measurements, traffic volumes on Devlin Road were concurrently recorded. Traffic speeds were determined to match the posted speed of 45 mph by driving with traffic before and after the measurement period. The traffic counts were tabulated according to vehicle types, including automobiles, medium trucks (2-axle with 6-wheels but not including dually pick-up

trucks), and heavy trucks (3 or more axle vehicles). Traffic volumes were normalized to 1-hour after counting the traffic during the measurement periods by reviewing simultaneous video recordings of traffic. These normalized volumes were assigned to the corresponding roadways within the project area to simulate the noise source strength at the roadways during the actual measurement periods. After inputting the traffic counts, site geometry, and any other pertinent existing features, noise levels at the validation sites were calculated in the TNM software. **Table 3-2** presents the results of the model validation. Traffic volumes collected during the validation measurements are included in *Appendix C*.

Measurement	Date Start		Noise Levels, Leq(h), dBA		Deviation, dB (Modeled	Applied Adjustment,	
Site	Date	Time	Measured	Modeled	minus Measured)	dB	
ST1	06/23/21	10:00	61.5	59.7	-1.8	0.0	
ST2	06/23/21	9:20	62.3	61.5	-0.8	0.0	
ST3	06/23/21	10:00	55.3	57.8	2.5	0.0	
ST4	06/23/21	9:20	63.9	63.8	-0.1	0.0	

Table 3-2. Noise Model Validation Results

Source: Parsons, 2021.

According to VDOT's *Highway Traffic Noise Impact Analysis Guidance Manual*, the difference between measured and modeled values must lie within ± 3 dB to fall within the accepted level of accuracy. Differences greater than ± 3 dB require that both the observed and predicted data be carefully examined to determine the reason(s) for the margin of error (VDOT, 2022). Because the differences between measured and modeled values are within ± 3 dB, the noise model is within the accepted level of accuracy. Measurement site ST3 was the only site where a wooden fence was located between the receptor and the roadway and is most likely the cause of the difference between measured and models traffic noise levels.

3.4. Undeveloped Lands and Permitted Developments

Highway traffic noise analyses are performed for developed lands as well as undeveloped lands if they are considered "permitted." Undeveloped lands are deemed to be permitted when there is a definite commitment to develop land with an approved specific design of land use activities as evidenced by the issuance of at least one building permit.

In accordance with the VDOT Traffic Noise Policy, an undeveloped lot is considered to be planned, designed, and programmed if a building permit has been issued by the local authorities prior to the Date of Public Knowledge for the relevant project. VDOT considers the "Date of Public Knowledge" as the date that the final NEPA approval is made. VDOT has no obligation to provide noise mitigation for any undeveloped land that is permitted or constructed after this date. There are no undeveloped parcels within the study limits of this project that have filed building permits at the time of this study. Appendix F shows the correspondence with the County confirming that there were no issued building permits for the future subdivision located west of Devlin Road and south of CNE A.

3.5. Common Noise Environment (CNE) Determination and Existing Noise Setting

This section outlines the CNEs within the project area that contain all of the noise sensitive receptors within at least 500 feet of the proposed project limits that were considered for evaluation of traffic noise analysis. A CNE is defined as a group of receptors that share similar noise sources, traffic variables, and topographic features. Seven CNE areas were determined to be present within the study area.

Land use in the study area is predominately single-family residential and includes a portion of outdoor use areas of the Chris Yung Elementary School. Modeled noise receptors were placed at the frequent outdoor use areas of the residential properties and elementary school property. Some of the residential properties had balconies on the second floor in addition to the backyards at ground level. Only a single dwelling unit per residence was counted at these residences with more than one outdoor use area; NAC Category B land use allows for one dwelling unit per single family residential property.

The column titled "Existing Condition 2022" in **Table 4-1** in the next section presents the existing (2022) noise levels for all sites. Traffic noise levels under the existing condition are predicted to range from 35 to 66 dBA and would result in one impacted receptor. It should be noted that predicted noise levels below 40 to 45 dBA are most likely lower than real world conditions. This is because the only roadway in the noise model that contains traffic volumes (Devlin Road) and thus produces traffic noise is over 400 feet away from such receptors with several structures between Devlin Road and the receptors. This is also due to the fact that the noise models do not account for non-traffic sources such as air conditioning units and aircraft flyover noise.

CNE A

CNE A is located along the southbound lanes of Devlin Road south of Fog Light Way and contains 35 receptors (A1 through A25), representing 25 single-family residences. The dominant noise source within CNE A is traffic on Devlin Road. The existing condition (2022) noise levels are predicted to range from 41 to 63 dBA. Traffic noise impacts are not predicted for this CNE under the existing condition (2022).

CNE B

CNE B is located along the southbound lanes of Devlin Road north of Fog Light Way and contains 34 receptors (B1 through B25), representing 25 single-family residences. The dominant noise source within CNE B is traffic on Devlin Road. The existing condition (2022) noise levels are predicted to range from 42 to 63 dBA. Traffic noise impacts are not predicted for this CNE under the existing condition (2022).

CNE C

CNE C is located along the southbound lanes of Devlin Road north of Fog Light Way and contains five receptors (C1 through C5), representing five single-family residences. These residences are on larger lots and are offset from Devlin Road further than those in CNE B. The dominant noise source within CNE C is traffic on Devlin Road. The existing condition (2022) noise levels are predicted to range from 51 to 54 dBA. Traffic noise impacts are not predicted for this CNE under the existing condition (2022).

CNE D

CNE D is located along west of Devlin Road north of Fog Light Way and contains four receptors (D1 through D4), representing the outdoor use area of the Chris Yung Elementary School. The dominant noise source for CNE D is traffic on Devlin Road. The existing condition (2022) noise levels are predicted to range from 35 to 40 dBA. Traffic noise impacts are not predicted for this CNE under the existing condition (2022).

CNE E

CNE E is located along the northbound lanes of Devlin Road from University Boulevard to Pike Branch and contains 38 receptors (E1 through E38), representing 38 single-family residences. The dominant noise source within CNE E is traffic on Devlin Road. The existing condition (2022) noise levels are predicted to range from 40 to 65 dBA. Traffic noise impacts are not predicted for this CNE under the existing condition (2022).

CNE F

CNE F is located along the northbound lanes of Devlin Road north of Pike Branch and contains 33 receptors (F1.1 through F32), representing 32 single-family residences. The dominant noise source within CNE F is traffic on Devlin Road. The existing condition (2022) noise levels are predicted to range from 40 to 66 dBA. Traffic noise impacts are predicted at Receptor F5 for this CNE under the existing condition (2022).

CNE G

CNE G is located along the northbound lanes of Devlin Road north of Pike Branch and contains six receptors (G1 through G6), representing six single-family residences. These residences are on large lots and are offset from Devlin Road similar to those in CNE C. The dominant noise source within CNE G is traffic on Devlin Road. The existing condition (2022) noise levels are predicted to range from 51 to 54 dBA. Traffic noise impacts are not predicted for this CNE under the existing condition (2022).

4 Future Noise Environment, Impacts, and Noise Abatement Determination

This section presents predicted worst noise hour traffic noise levels within the project area under the Build Alternative. An analysis with barrier heights ranging from 6 to 20 feet was conducted for the potentially impacted areas. Analysis for barriers above 20 feet was not considered because analysis showed that additional benefits could not be gained by heights above 20 feet. The worst noise hour traffic noise levels for the design year were predicted using TNM.

4.1. Traffic Noise Impacts

Table 4-1 presents the calculated noise levels for noise sensitive sites for the worst noise hour under existing and Build conditions in design year 2045. Traffic noise levels under Build conditions are predicted to range between 38 and 68 in design year 2045. It should be noted that predicted noise levels below 40 to 45 dBA are most likely lower than real world conditions. This is because the only roadway in the noise model that contains traffic volumes (Devlin Road) and thus produces traffic noise is over 400 feet away from such receptors with several structures between Devlin Road and the receptors. This is also due to the fact that the noise models do not account for non-traffic sources such as air conditioning units and aircraft flyover noise.

Some of the residential properties in CNE A, CNE B, and CNE F have more than one exterior frequent outdoor use area where both ground level patios and second story balconies are present. Where this occurs receptor labels use the format CNE#.Receptor#.Floor#. In general, providing feasible noise abatement at the second story balconies took precedence over the ground level receptors because the second story balconies require taller noise barriers which would also provide feasible abatement at the ground floor receptors. There would be a total of 42 receptors that are representative of 34 residential units that would be impacted under the Build condition.

Since the maximum increase in traffic noise levels from existing conditions to build conditions throughout the entire project area was determined to be 6dB, there would be no substantial traffic noise impacts (an increase of 10 dB or more) within the study area. Figures 1 and 2 in *Appendix A* show the predicted 66 dBA contours for Build conditions.

CNE A

Noise levels under Future design year (2045) Build conditions are predicted to range from 45 to 67 dBA. Eight single-family residential properties (Receptors A2.1 and A2.2, A3.2, A5.1, and A5.2, A6.2, A7.2, A8.1 and A8.2, A10.2, and A11.2) are predicted to experience noise impacts due to levels exceeding the NAC under the future design year (2045) Build condition. None of the sites are predicted to be impacted under the substantial increase criterion. Figure 1 in *Appendix A* shows CNE A.

CNE B

Noise levels under Future design year (2045) Build conditions are predicted to range from 45 to 68 dBA. Eleven single-family residential properties (Receptors B1.1 and B1.2, B2.1 and B2.2, B3.2, B4.1 and B4.2, B5, B7.2, B8.2, B9.1 and B9.2, B10, B11, and B12.1 and B12.2) are predicted to experience noise impacts due to levels exceeding the NAC under the future design year (2045) Build condition. None of the sites are predicted to be impacted under the substantial increase criterion. Figures 1 and 2 in *Appendix A* show CNE B.

CNE C

Noise levels under Future design year (2045) Build conditions are predicted to range from 56 to 57 dBA. There are no sites that are predicted to experience noise impacts due to levels approaching or exceeding the NAC under the future design year (2045) Build condition. None of the sites are predicted to be impacted under the substantial increase criterion. Figure 2 in *Appendix A* shows CNE C.

CNE D

Future design year (2045) Build noise levels are predicted to range from 38 to 44 dBA. There are no sites that are predicted to experience noise impacts due to levels approaching or exceeding the NAC under the future design year (2045) Build condition. None of the sites are predicted to be impacted under the substantial increase criterion. Figures 1 and 2 in *Appendix A* shows CNE D.

CNE E

Noise levels under Future design year (2045) Build conditions are predicted to range from 43 to 68 dBA. There would be 10 impacted receptors (Receptors E1, E2, E3, E5, E6, E8, E12, E14, E15 and E16) representing single-family residences that are predicted to experience noise impacts due to levels approaching or exceeding the NAC under the future design year (2045) Build condition. None of the sites are predicted to be impacted under the substantial increase criterion. Figure 1 in *Appendix A* shows CNE E.

CNE F

Noise levels under Future design year (2045) Build conditions are predicted to range from 42 to 68 dBA. There would be five impacted receptors (Receptors F1.1, F4, F5, F10, and F11) representing single-family residences that are predicted to experience noise impacts due to levels approaching or exceeding the NAC under the future design year (2045) Build condition. None of the sites are predicted to be impacted under the substantial increase criterion. Figures 1 and 2 in *Appendix A* show CNE F.

CNE G

Future design year (2045) Build noise levels are predicted to range from 53 to 57 dBA. There are no sites that are predicted to experience noise impacts due to levels approaching or exceeding the NAC under the future design year (2045) Build condition. None of the sites are predicted to be impacted under the substantial increase criterion. Figure 2 in *Appendix A* shows CNE G.

				Predicte Levels	d Noise	Noise	
Receptor Number*	NAC	Land Use	No. of Dwelling Units	Existing	Build Condition (2045)	Noise Abatement Criteria**	Abatement Considered
				CNE A	<u> </u>		
A1.1	В	Residential		58	63	66	Yes
A1.2	B	Residential	1	61	65	66	Yes
A2.1	B	Residential		62	66	66	Yes
A2.2	B	Residential	1	63	67	66	Yes
A3.1	B	Residential		60	64	66	Yes
A3.2	B	Residential	1	62	66	66	Yes
A4	B	Residential	1	60	65	66	Yes
A5.1/ST1	B	Residential		61	66	66	Yes
A5.2	B	Residential	1	62	66	66	Yes
A6.1	B	Residential		61	65	66	Yes
A6.2	B	Residential	1	62	66	66	Yes
A7.1	B	Residential		61	65	66	Yes
A7.2	B	Residential	1	62	66	66	Yes
A8.1	В	Residential	1	62	66	66	Yes
A8.2	В	Residential		62	66	66	Yes
A9	В	Residential	1	61	65	66	Yes
A10.1	В	Residential		61	65	66	Yes
A10.2	В	Residential	1	62	66	66	Yes
A11.1	В	Residential		61	65	66	Yes
A11.2	В	Residential	1	62	66	66	Yes
A12.1	В	Residential		61	64	66	No
A12.2	В	Residential	1	62	65	66	No
A13	В	Residential	1	50	55	60	No
A14	В	Residential	1	45	50	55	No
A15	В	Residential	1	43	49	53	No
A16	В	Residential	1	42	46	52	No
A17	В	Residential	1	42	47	52	No
A18	В	Residential	1	41	45	51	No
A19	В	Residential	1	41	45	51	No
A20	В	Residential	1	41	45	51	No
A21	В	Residential	1	42	45	52	No
A22	В	Residential	1	44	47	54	No
A23	В	Residential	1	45	47	55	No
A24	В	Residential	1	47	50	57	No
A25	В	Residential	1	50	53	60	No

Table 4-1. Predicted Traffic Noise Levels

			Predicted Noise No. of Levels (dBA)			Noise				
Receptor	NAC	Land Use	Dwelling	Existing	Build	Abatement	Abatement			
Number*			Units		Condition	Criteria**	Considered			
				(2022)	(2045)					
CNE B										
B1.1	В	Residential		62	67	66	Yes			
B1.2	В	Residential	1	62	66	66	Yes			
B2.1	В	Residential		62	66	66	Yes			
B2.2	В	Residential	1	62	66	66	Yes			
B3.1	В	Residential		62	65	66	Yes			
B3.2	В	Residential	1	62	66	66	Yes			
B4.1	В	Residential		62	66	66	Yes			
B4.2	В	Residential	1	62	66	66	Yes			
B5	В	Residential	1	62	66	66	Yes			
B6	В	Residential	1	62	65	66	Yes			
B7.1	В	Residential		61	65	66	Yes			
B7.2	В	Residential	1	63	66	66	Yes			
B8.1	В	Residential		63	65	66	Yes			
B8.2	В	Residential	1	63	66	66	Yes			
B9.1/ST2	В	Residential		63	66	66	Yes			
B9.2	В	Residential	1	63	66	66	Yes			
B10	В	Residential	1	62	66	66	Yes			
B11	В	Residential	1	63	68	66	Yes			
B12.1	В	Residential		63	68	66	Yes			
B12.2	В	Residential	1	63	68	66	Yes			
B13.1	В	Residential		57	63	66	No			
B13.2	В	Residential	1	59	64	66	No			
B14	В	Residential	1	49	53	59	No			
B15	В	Residential	1	45	49	55	No			
B16	В	Residential	1	45	46	55	No			
B17	В	Residential	1	45	46	55	No			
B18	В	Residential	1	43	45	53	No			
B19	В	Residential	1	43	45	53	No			
B20	В	Residential	1	42	45	52	No			
B21	В	Residential	1	43	47	53	No			
B22	В	Residential	1	44	48	54	No			
B23	В	Residential	1	45	50	55	No			
B24	В	Residential	1	44	50	54	No			
B25	В	Residential	1	51	56	61	No			

 Table 4-1. Predicted Traffic Noise Levels (Continued)

			No. of	Predicted Noise Levels (dBA)		Noise		
Receptor Number*	NAC	Land Use	No. of Dwelling	Existing	Build	Abatement	Abatement Considered	
			Units	(2022)	Condition (2045)	Criteria**		
				CNE C	(2043)			
C1 B Residential 1 51 56 61 No								
C1 C2	B	Residential	1	51	56	61	No	
C3	B	Residential	1	51	57	61	No	
C4	B	Residential	1	51	56	61	No	
C4 C5	B	Residential	1	54	57	64	No	
	D	Residential		CNE D		04	NO	
D1	С	School	1	35	38	45	No	
D2	C	School	1	36	39	46	No	
D3	C	School	1	37	42	47	No	
D4	C	School	1	40	44	50	No	
	0	School	<u> </u>	CNE E			110	
E1	В	Residential	1	64	67	66	Yes	
E2	В	Residential	1	65	67	66	Yes	
E3	В	Residential	1	64	67	66	Yes	
E4	В	Residential	1	62	63	66	Yes	
E5	В	Residential	1	64	68	66	Yes	
E6	В	Residential	1	64	67	66	Yes	
E7/ST3	В	Residential	1	59	63	66	Yes	
E8	В	Residential	1	63	66	66	Yes	
E9	В	Residential	1	62	65	66	Yes	
E10	В	Residential	1	55	58	65	Yes	
E11	В	Residential	1	52	55	62	Yes	
E12	В	Residential	1	64	67	66	Yes	
E13	В	Residential	1	64	63	66	Yes	
E14	В	Residential	1	64	66	66	Yes	
E15	В	Residential	1	64	66	66	Yes	
E16	В	Residential	1	64	66	66	Yes	
E17	В	Residential	1	50	54	60	No	
E18	В	Residential	1	56	59	66	No	
E19	В	Residential	1	60	63	66	No	
E20	В	Residential	1	59	61	66	No	
E21	В	Residential	1	50	54	60	No	
E22	В	Residential	1	43	47	53	No	
E23	В	Residential	1	41	44	51	No	

			No. of	Predicted Noise Levels (dBA)		Noise	
Receptor Number*	NAC	Land Use	Dwelling Units	Existing	Build Condition (2045)	Abatement Criteria**	Abatement Considered
E24	В	Residential	1	48	52	58	No
E25	В	Residential	1	50	53	60	No
E26	В	Residential	1	48	52	58	No
E27	В	Residential	1	46	49	56	No
E28	В	Residential	1	46	49	56	No
E29	В	Residential	1	47	49	57	No
E30	В	Residential	1	44	47	54	No
E31	В	Residential	1	45	47	55	No
E32	В	Residential	1	49	51	59	No
E33	В	Residential	1	49	53	59	No
E34	В	Residential	1	50	54	60	No
E35	В	Residential	1	42	45	52	No
E36	В	Residential	1	40	43	50	No
E37	В	Residential	1	41	44	51	No
E38	В	Residential	1	44	48	54	No
		•		CNE F			
F1.1	В	Residential	1	65	67	66	Yes
F1.2	В	Residential		62	65	66	Yes
F2	В	Residential	1	54	56	64	Yes
F3	В	Residential	1	61	62	66	Yes
F4	В	Residential	1	65	67	66	Yes
F5	В	Residential	1	66	68	66	Yes
F6	В	Residential	1	64	64	66	Yes
F7	В	Residential	1	54	56	64	Yes
F8	В	Residential	1	51	53	61	Yes
F9	В	Residential	1	54	56	64	Yes
F10/ST4	В	Residential	1	65	68	66	Yes
F11	В	Residential	1	65	67	66	Yes
F12	В	Residential	1	63	65	66	Yes
F13	В	Residential	1	46	50	56	No
F14	С	Recreation	1	47	49	57	No
F15	С	Recreation	1	47	49	57	No
F16	В	Residential	1	46	48	56	No
F17	В	Residential	1	45	47	55	No

 Table 4-1. Predicted Traffic Noise Levels (Continued)

	NAC	Land Use		Predicted Noise Levels (dBA)				
Receptor Number*			No. of Dwelling Units	Existing	Build Condition (2045)	Noise Abatement Criteria**	Abatement Considered	
F18	В	Residential	1	44	47	54	No	
F19	В	Residential	1	42	45	52	No	
F20	В	Residential	1	40	42	50	No	
F21	В	Residential	1	42	43	52	No	
F22	В	Residential	1	44	47	54	No	
F23	В	Residential	1	56	60	66	No	
F24	В	Residential	1	56	60	66	No	
F25	В	Residential	1	50	55	60	No	
F26	В	Residential	1	48	53	58	No	
F27	В	Residential	1	46	51	56	No	
F28	В	Residential	1	44	50	54	No	
F29	В	Residential	1	44	49	54	No	
F30	В	Residential	1	42	47	52	No	
F31	В	Residential	1	47	52	57	No	
F32	В	Residential	1	44	49	54	No	
				CNE G				
G1	В	Residential	1	54	57	64	No	
G2	В	Residential	1	54	57	64	No	
G3	В	Residential	1	52	54	62	No	
G4	В	Residential	1	51	53	61	No	
G5	В	Residential	1	51	54	61	No	
G6	В	Residential	1	51	54	61	No	
Number of Impacted Sites								
				Existing	Build			
				1	42			
Range of Predicted Noise Levels								
				Existing	Build			
			Min ->	35	38			
			Max ->	66	68			

 Table 4-1. Predicted Traffic Noise Levels (Continued)

Notes:

**

* Some residential properties have additional outdoor use areas at the second story. Receptor labels use the format CNE#.Receptor#.Floor#.

Criteria based on NAC or substantial increase, whichever is lower.

Indicates noise impact.

4.2. Noise Abatement Determination

The progression of noise abatement determination follows three phases where each must be considered and satisfied before proceeding further.

4.2.1. Warranted Criterion

This first phase of the process is to determine if highway traffic noise abatement consideration is warranted for the affected land uses and/or the affected receptors. In order to make a determination that a noise impact exists, one of the following conditions must be met:

- Predicted highway traffic noise levels (for the design year) approach or exceed the highway traffic noise abatement criteria in Table 2-1. "Approach" has been defined by VDOT as 1 dB below the noise abatement criteria.
- ✤ A substantial noise increase has been defined by VDOT as a 10 dB increase above existing noise levels for all noise-sensitive exterior activity categories. A 10 dB increase in noise reflects the generally accepted range of a perceived doubling of the loudness.

Receptors that satisfy either of these conditions warrant consideration of highway traffic noise abatement.

4.2.2. Feasibility Criteria for Noise Barriers

To determine feasibility of a highway traffic noise barrier, the following two conditions shall be considered:

- At least a 5 dB highway traffic noise reduction at impacted receptors. Per 23 CFR 772, FHWA requires the highway agency to determine the number of impacted receptors required to achieve at least 5 dB of reduction. VDOT requires that fifty percent (50%) or more of the impacted receptors experience 5 dB or more of insertion loss to be feasible.
- The determination that it is possible to design and construct the noise abatement measure. The factors related to the design and construction include safety, barrier height, topography, drainage, utilities, and maintenance of the abatement measure, maintenance access to adjacent properties, and general access to adjacent properties (i.e., arterial widening projects).

4.2.3. Reasonableness Criteria for Noise Barriers

Noise barrier reasonableness is determined by assessing multiple factors, including:

- ✤ The viewpoints of the benefited receptors
- Cost effectiveness value, based on a square foot cost ceiling (maximum square footage of abatement per benefited receptor); and

♦ Noise reduction design goal of 7 dB insertion loss for at least one impacted receptor

Typically, the limiting factor related to barrier reasonableness is the cost effectiveness value, where the total surface area of the barrier is divided by the number of benefited receptors receiving at least a 5 dB reduction in noise level. VDOT's approved cost is based on a maximum square footage of abatement per benefited receptor. VDOT's noise barrier cost effectiveness value is 1,600 square feet per benefited receptor.

4.3. Alternative Abatement Measures

VDOT guidelines recommend a variety of mitigation measures that should be considered in response to transportation-related noise impacts. While noise barriers and/or earth berms are generally the most effective form of noise mitigation, additional mitigation measures exist that have the potential to provide considerable noise reductions, under certain circumstances. Mitigation measures considered for this project included:

- ✤ Traffic management
- Alignment modifications
- ✤ Acoustical insulation of public use and non-profit facilities
- Buffer lands
- Construction of noise barriers; and
- Construction of earth berms

Additionally, the State Noise Abatement Policy and the Code of Virginia (§ 33.2-276, but commonly referenced as HB 2577 for its original enactment) "*Requires that whenever the Commonwealth Transportation Board or the Department plan for or undertake any highway construction or improvement project and such project includes or may include the requirement for the mitigation of traffic noise impacts, first consideration should be given to the use of noise reducing design and low noise pavement materials and techniques in lieu of construction of noise walls or sound barriers. Vegetative screening, such as the planting of appropriate conifers, in such a design would be utilized to act as a visual screen if visual screening is required.*

Each of the mitigation measures is further described below. Form HB 2577 is included in Appendix G.

Traffic Control Measures (TCM): Traffic control measures, such as speed limit restrictions, truck traffic restrictions, and other traffic control measures that may be considered for the reduction of noise emission levels are not considered practical for this project. These traffic control measures would be counterproductive to the project's objectives. Reducing speeds will not be an effective noise mitigation measure since a substantial decrease in speed is necessary to

provide adequate noise reduction. Typically, a 10 mph reduction in speed will result in only a 2 dB decrease in noise level, which would not eliminate all impacts.

Alteration of Horizontal and Vertical Alignments: The alteration of the horizontal alignment would not be considered practical for this project due to developed lands on both sides of the roadway which would not allow for any alteration of alignments that would produce noise reducing effects. Alteration of vertical alignment also is not practical due to the need to maintain intersections with existing connecting roads.

Insulation: This noise abatement measure option applies only to public and institutional use buildings. Since no public use or institutional structures are anticipated to have interior noise levels exceeding FHWA's interior NAC, this noise abatement option will not be applied.

Acquisition of Buffering Land: The purchase of property and/or buildings for noise barrier construction or the creation of a "buffer zone" to reduce noise impacts is only considered for predominantly unimproved properties because the amount of property required for this option to be effective would create additional impacts (e.g., in terms of residential displacements), which were determined to outweigh the benefits of land acquisition.

Construction of Noise Barriers / Berms: Construction of noise barriers can be an effective way to reduce noise levels at areas of outdoor activity. Noise barriers can be wall structures, earthen berms, or a combination of the two. The effectiveness of a noise barrier depends on the distance and elevation difference between roadway and receptor and the available placement location for a barrier.

Noise walls and earth berms are often implemented in the highway design in response to the identified traffic noise impacts. The effectiveness of a freestanding (post and panel) noise barrier and an earth berm of equivalent height are relatively consistent; however, an earth berm is perceived as a more aesthetically pleasing option.

In contrast, the use of earth berms is not always an option due to the excessive space they require adjacent to the roadway corridor. At a standard slope of 2:1, every one foot in height would require four feet of horizontal width. This requirement becomes more complex in urban settings where residential properties often abut the proposed roadway corridor. In these situations, implementation of earth berms can require substantial property acquisitions to accommodate noise mitigation. The cost associated with the acquisition of property to construct a berm can significantly increase the total costs to implement this form of noise mitigation and make it unreasonable. Therefore, earth berms have not been considered for this project. Noise barriers considered for this project are noise walls.

As a general practice, noise barriers are most effective when placed at a relatively high point between the roadway and the impacted noise sensitive land use. To achieve the greatest benefit from a potential noise barrier, the goal of the barrier should focus on breaking the line-of-sight (to the greatest degree possible) from the roadway to the receptor.

The effectiveness of a noise barrier is measured by examining the barrier's capability to reduce future noise levels. Noise reduction is measured by comparing design year pre- and post-barrier noise levels. This difference between unabated and abated noise levels is known as insertion loss (IL). The following discussion presents potential mitigation measures for each of the impacted noise sensitive land uses.

4.4. Noise Barriers

Noise barriers in the form of noise walls were evaluated for areas predicted to experience traffic noise impacts in the Build Alternative. Three noise barriers and one noise barrier system were evaluated in this analysis and the evaluated noise barriers would all be ground mounted. All noise barriers were determined to be feasible and reasonable in accordance with VDOT's State Noise Abatement Policy. Figures 1 and 2 in *Appendix A* show the barrier locations as well as the lengths required to provide feasible and reasonable abatement.

Table 4-2 presents an overview of the evaluated barrier parameters. Details of the barrier insertion loss associated with the evaluated barriers are listed in Tables 4-3. Warranted, Feasible, and Reasonableness Worksheets are located in *Appendix D* and noise barrier details including coordinates and top-of-wall elevations are located in *Appendix E*.

The following discussion presents the noise abatement measure for the impacted CNE area. Barriers were not evaluated for CNEs C, D, and G since there were no traffic noise impacts within these CNEs and traffic noise abatement consideration is not warranted.

4.4.1. Barrier A – CNE A

Barrier A would be located along southbound Devlin Road along the right-of-way line within CNE A south of Fog Light Way. There is a proposed bike path and retaining wall parallel to the shoulder of Devlin Road which is part of the project design. The noise barrier analysis was performed at the location of the proposed retaining wall. Barrier A would have a height of 14 feet and an approximate total length of 922 feet, resulting in a total surface area of 12,908 square feet. With an assumed cost per square foot of \$42, which is the statewide average in Virginia, the estimated cost of Barrier A would be \$542,136. Figure 1 in *Appendix A* shows Barrier A.

Barrier A would provide feasible abatement for all impacted Receptors A2.1 and A2.2, A3.2, A5.1 and A5.2, A6.2, A7.2, A8.1 and A8.2, A10.2, and A11.2, which represent a total of eight single-family residences. In addition, the barrier would also provide feasible abatement for non-impacted Receptors A1.1 and A1.2, A3.1, A4, A6.1, A7.1, A9, A10.1, A11.1 A18, A19, and A20 which represent a total of six additional single-family residences. The majority of the secondary outdoor use area receptor locations were shown to achieve feasible abatement; however, no more

than one benefit per residence was included in the total amount of impacted or non-impacted benefit counts. Barrier A has been optimized to provide feasible noise abatement at all impacted receptors as well as to block the line-of-sight between roadway vehicles and ground floor receptors. An attempt was made to break the line-of-sight for second story receptors; however, doing so would exceed the reasonableness criteria. The average noise reduction provided by Barrier A would be 8 dBA. An overview of the evaluated barrier parameters and analysis calculations are shown in Table 4-2. Details of the barrier analysis including barrier insertion losses are listed in Table 4-3.

This barrier would provide feasible abatement for at least 50% of impacted receivers, meets the noise reduction design goal of 7 dB for at least one impacted receptor, and has a square feet per benefited receptor value of 922, which is less than 1,600; therefore, Barrier A would be feasible and reasonable in accordance with VDOT's State Noise Abatement Policy. The total number of receptors and frequent outdoor use areas used for feasibility and reasonableness calculations are presented in *Appendix D* within the *Warranted, Feasible, and Reasonableness Worksheet*.

4.4.2. Barrier B – CNE B

Barrier B would be located along southbound Devlin Road along the right-of-way line within CNE B north of Fog Light Way. There is a proposed bike path and retaining wall parallel to the shoulder of Devlin Road which is part of the project design. The noise barrier analysis was performed at the location of the proposed retaining wall and proposed right-of-way. Barrier B would have a height of 12 to 18 feet and an approximate total length of 966 feet, resulting in a total surface area of 12,832 square feet. With an assumed cost per square foot of \$42, which is the statewide average in Virginia, the estimated cost of Barrier B would be \$538,944. Figures 1 and 2 in *Appendix A* show Barrier B.

Barrier B would provide feasible abatement for impacted Receptors B1.1 and B1.2, B2.1 and B2.2, B3.2, B4.1 and B4.2, B5, B7.2, B8.2, B9.1 and B9.2, B10, B11, and B12.1 and B12.2, which represent a total of 11 single-family residences. In addition, the barrier would also provide feasible abatement for non-impacted Receptors B3.1, B6, B7.1, and B8.1 which represents one additional single-family residence. The majority of the secondary outdoor use area receptor locations were shown to achieve feasible abatement; however, no more than one benefit per residence was included in the total amount of impacted or non-impacted benefit counts. Barrier B has been optimized to provide feasible noise abatement at all impacted receptors as well as to block the line-of-sight between roadway vehicles and ground floor receptors. An attempt was made to break the line-of-sight for second story receptors; however, doing so would exceed the reasonableness criteria. The average noise reduction provided by Barrier B would be 9 dBA. An overview of the evaluated barrier parameters and analysis calculations are shown in Table 4-2. Details of the barrier analysis including barrier insertion losses are listed in Table 4-3.

This barrier would provide feasible abatement for at least 50% of impacted receivers, meets the noise reduction design goal of 7 dB for at least one impacted receptor, and has a square feet per benefited receptor value of 1,069, which is less than 1,600; therefore, Barrier B would be feasible and reasonable in accordance with VDOT's State Noise Abatement Policy. The total number of receptors and frequent outdoor use areas used for feasibility and reasonableness calculations are presented in *Appendix D* within the *Warranted, Feasible, and Reasonableness Worksheet*.

4.4.3. Barriers E1 and E2 – CNE E

Barriers E1 and E2 work as a system and would be located along northbound Devlin Road along the right-of-way line within CNE E south of Pike Branch. There is a gap between Barrier E1 and E2 for the driveway of a single-family residence represented by Receptor E12. Barriers E1 and E2 would have a height of 10 feet and a combined approximate total length of 1,261 feet, resulting in a total surface area of 12,610 square feet. With an assumed cost per square foot of \$42, which is the statewide average in Virginia, the estimated cost of Barriers E1 and E2 would be \$529,620. Barriers E1 and E2 are lower in height than Barriers A and B because the receptors located behind Barriers E1 and E2 are at slightly lower elevations compared to the base of the barriers as opposed to Barriers E1 and E2 more effective than Barriers A and B. Figure 1 in *Appendix A* shows Barriers E1 and E2.

Barriers E1 and E2 would provide feasible abatement for impacted Receptors E1, E2, E3, E5, E6, E8, E12, E14, E15, and E16 which represent a total of 10 single-family residences. In addition, the barrier would also provide feasible abatement for five non-impacted Receptors E4, E7, E11, E13, and E26, where each receptor represents one single-family residence. Barriers E1 and E2 have been optimized to provide feasible noise abatement at all impacted receptors as well as to block the line-of-sight between roadway vehicles and receptors. The average noise reduction provided by Barrier E would be 9 dBA. An overview of the evaluated barrier parameters and analysis calculations are shown in Table 4-2. Details of the barrier analysis including barrier insertion losses are listed in Table 4-3.

This barrier would provide feasible abatement for at least 50% of impacted receivers, meets the noise reduction design goal of 7 dB for at least one impacted receptor, and has a square feet per benefited receptor value of 841, which is less than 1,600; therefore, Barriers E1 and E2 would be feasible and reasonable in accordance with VDOT's State Noise Abatement Policy. The total number of receptors and frequent outdoor use areas used for feasibility and reasonableness calculations are presented in *Appendix D* within the *Warranted, Feasible, and Reasonableness Worksheet*.

4.4.4. Barrier F – CNE F

Barrier F would be located along northbound Devlin Road along the right-of-way line within CNE F north of Pike Branch. Barrier F would have a height of 10 feet and an approximate total length of 1,040 feet, resulting in a total surface area of 10,400 square feet. With an assumed cost per square foot of \$42, which is the statewide average in Virginia, the estimated cost of Barrier F would be \$436,800. Barrier F is lower in height than Barriers A and B because the receptors located behind Barrier F are at slightly lower elevations compared to the base of the barrier as opposed to Barriers A and B where the receptors are at higher elevations than the base of those barriers. This makes Barrier F more effective than Barriers A and B. Figures 1 and 2 in *Appendix A* show Barrier F.

Barrier F would provide feasible abatement for impacted Receptors F1.1, F4, F5, F10, and F11, which represent a total of five single-family residences. At a height of ten feet, non-impacted Receptors F1.2, F2, F3, F6, F7, F8, F9, F12, F15, F23, F24, F25, F28, and F30 would provide another 13 benefited residences. Barrier F has been optimized to provide feasible noise abatement at all impacted receptors as well as to block the line-of-sight between roadway vehicles and ground floor receptors. The average noise reduction provided by Barrier F would be 7 dBA. An overview of the evaluated barrier parameters and analysis calculations are shown in Table 4-2. Details of the barrier analysis including barrier insertion losses are listed in Table 4-3.

This barrier would provide feasible abatement for at least 50% of impacted receivers, meets the noise reduction design goal of 7 dB for at least one impacted receptor, and has a square feet per benefited receptor value of 578, which is less than 1,600; therefore, Barrier F would be feasible and reasonable in accordance with VDOT's State Noise Abatement Policy. The total number of receptors and frequent outdoor use areas used for feasibility and reasonableness calculations are presented in *Appendix D* within the *Warranted, Feasible, and Reasonableness Worksheet*.

Barrier	Insertion Loss (IL) (dBA)	Average Insertion Loss (dBA)	Height (ft)	Total Length (ft)	Total Area (ft ²)	Impacted and Benefited Units / Total Impacted Units	Additional Benefited Units / Total Benefited Units	Area / Benefited	Cost (\$42/ft ²)
Barrier A	5 to 12	8	14	922	12,908	8/8	6/14	922	\$542,136
Barrier B	5 to 11	9	12 to 18	966	12,832	11/11	1/12	1,069	\$538,944
Barriers E1 & E2	5 to 12	9	10	1,261	12,610	10/10	5/15	841	\$529,620
Barrier F	5 to 12	7	10	1,040	10,400	5/5	13/18	578	\$436,800

Note:

Indicates that evaluated noise barrier meets both feasible and reasonable criteria.

							Pr	edicted	Noi <u>se L</u>	evel <u>s (d</u> l	BA)							
	Build							Bu	ild Conc	lition (20	045) - W	ith Barri	er					
Receptor	Condition	No. of	6	ft	8	ft	1	0ft	1	2ft	1	4ft	1	6ft	1	8ft	20	Oft
Number	(2045) No Barrier	Dwelling Units	Level	IL*	Level	IL*	Level	IL*	Level	IL*	Level	IL*	Level	IL*	Level	IL*	Level	IL*
								Barrie	r A									
A1.1	63		60	3	59	4	59	4	58	5	58	5	58	5	58	5	58	5
A1.2	65	1	63	2	62	3	61	4	59	5 *	59	6	58	6 *	58	6 *	58	7
A2.1	66		62	5 *	60	7 *	58	9 *	56	11 *	55	12 *	54	13 *	53	14 *	52	15 *
A2.2	67	1	66	1	65	2	64	3	63	4	61	6	59	8	58	9	56	11
A3.1	64		60	5 *	58	6	57	8 *	55	9	54	11 *	53	11	52	12	51	13
A3.2	66	1	64	2	63	3	61	4 *	59	6 *	58	8	56	9 *	55	10 *	54	11 *
A4	65	1	60	5	59	6	57	8	55	10	54	11	53	12	52	12 *	52	13
A5.1/ST1	66		61	5	59	6 *	57	8 *	56	10	55	11	54	12	53	13	52	13 *
A5.2	66	1	65	1	63	3	62	4	61	5	59	7	58	9 *	57	9	56	10
A6.1	65		62	3	60	5	58	7	57	8	56	9	55	10	54	11	53	12
A6.2	66	1	64	2	63	3	62	4	60	6	58	7 *	57	9	56	10	55	10 *
A7.1	65		62	3	60	5	58	7	57	8	56	9	55	10	54	11	53	12
A7.2	66	1	65	1	63	3	63	3	62	4	60	6	58	8	57	9	56	10
A8.1	66		64	3 *	62	4	60	6	58	8	57	9	56	10	55	11	55	12 *
A8.2	66	1	64	2	63	3	62	4	60	6	58	7 *	57	9	56	9 *	56	10
A9	65	1	63	3 *	60	5	59	7 *	58	8 *	57	9 *	56	9	56	10 *	55	10
A10.1	65		60	5	59	6	58	7	57	8	56	9	56	9	56	9	55	10
A10.2	66	1	63	3	62	4	60	5 *	59	7	58	7 *	58	8	57	8 *	57	9
A11.1	65		60	5	59	5 *	59	6	58	6 *	58	6 *	58	7	58	7	58	7
A11.2	66	1	63	3	61	5	60	6	59	6 *	59	7	59	7	58	8	58	8
A12.1	64		62	2	62	2	62	2	62	3 *	62	3 *	62	3 *	62	3 *	62	3 *
A12.2	65	1	62	3	62	3	62	3	61	4	61	4	61	4	61	4	61	4
A13	55	1	54	1	54	1	54	1	54	2 *	54	2 *	54	2 *	54	2 *	53	2
A14	50	1	50	0	50	0	50	0	50	0	50	0	50	0	50	0	50	0
A15	49	1	48	1	48	1	48	1	48	1	48	1	47	1 *	47	1 *	47	1 *
A16	46	1	45	1	44	2	44	3 *	43	3	42	4	41	5	41	5	40	6
A17	47	1	46	1	46	1	46	2 *	46	2 *	46	2 *	45	2	45	2	45	2
A18	45	1	42	3	42	3	41	4	40	5	40	5	39	6	39	6	38	7
A19	45	1	42	3	41	4	41	5 *	40	5	39	6	39	6	38	7	38	7
A20	45	1	42	3	41	4	40	5	40	5	40	6 *	39	6	39	6	38	7
A21	45	1	43	2	43	3 *	42	3	42	4 *	41	4	41	4	41	5 *	40	5

Table 4-3. Predicted Noise Barrier Insertion Loss

Project No. 0621-076-605-C501, UPC 118253

							Pr	edicted	Noise L	evels (di	BA)							
	Build							Bu	ild Cond	lition (20	045) - W	ith Barri	er					
Receptor	Condition	No. of	6	ft	8	ft	1	Oft	1	2ft	14	4ft	1	6ft	18	8ft	20	Oft
Number	(2045) No Barrier	Dwelling Units	Level	IL*	Level	IL*	Level	IL*	Level	IL*	Level	IL*	Level	IL*	Level	IL*	Level	IL*
								Barrie	r A									
A22	47	1	44	2 *	44	3	43	3 *	43	4	43	4	43	4	42	4 *	42	4 *
A23	47	1	46	1	46	2 *	45	2	45	2	45	2	45	2	45	2	45	2
A24	50	1	50	1 *	50	1 *	50	1 *	50	1 *	49	1	49	1	49	1	49	1
A25	53	1	53	0	53	0	53	0	53	0	53	0	53	0	53	0	53	0
								Barrie	rВ		•							
B1.1	67		62	5	61	6	61	6	60	6 *	60	6 *	60	6 *	60	7	60	7
B1.2	66	1	65	2 *	63	3	62	4	61	5	61	5	61	5	61	6*	60	6
B2.1	66		60	6	59	7	58	8	57	9	57	9	56	9*	56	10	56	10
B2.2	66	1	64	2	63	3	61	5	59	7	58	8	57	9	57	9	57	9
B3.1	65		59	6	57	8	56	9	55	10	55	10	54	11	54	11	53	12
B3.2	66	1	63	3	61	5	59	7	58	8	57	9	56	10	56	10	55	10 *
B4.1	66		59	7	57	8 *	56	10	55	11	54	12	54	12	53	13	53	13
B4.2	66	1	65	1	64	3 *	63	4 *	60	7*	58	9 *	56	10	55	11	55	11
B5	66	1	61	5	59	6 *	57	8 *	57	8 *	57	9	57	9	56	9*	56	10
B6	65	1	60	5	58	7	55	10	55	10	54	11	54	11	53	12	53	12
B7.1	65		59	6	58	7	55	9 *	55	9 *	55	10	54	10 *	54	11	53	11 *
B7.2	66	1	64	2	62	4	58	8	58	8	57	10 *	55	11	55	12 *	54	12
B8.1	65		59	6	58	7	55	10	55	10	55	10	54	11	54	12 *	53	12
B8.2	66	1	64	3 *	62	5 *	58	9 *	58	9 *	57	10 *	56	11 *	55	11	54	12
B9.1/ST2	66		60	6	59	8 *	56	11 *	56	11 *	56	11 *	55	12 *	54	12	54	13 *
B9.2	66	1	63	3	61	5	58	9 *	58	9 *	57	9	56	10	55	11	54	12
B10	66	1	62	4	61	5	59	7	56	10	57	9	56	10	55	11	55	11
B11	68	1	67	1	65	2 *	63	4 *	61	7	58	10	57	11	56	12	56	12
B12.1	68		67	1	65	2 *	63	5	60	7*	59	9	58	10	57	10 *	56	11 *
B12.2	68	1	68	0	68	0	67	0 *	67	1	65	2 *	64	4	63	5	59	8 *
B13.1	63		62	1	61	2	61	3 *	60	3	60	4 *	60	4 *	59	4	59	4
B13.2	64	1	63	0 *	63	1	62	1 *	61	2 *	61	3	61	3	61	3	61	3
B14	53	1	53	0	53	0	53	0	53	0	53	0	53	0	53	0	53	0
B15	49	1	48	0 *	48	1	48	1	48	1	48	1	48	1	48	1	48	1
B16	46	1	45	1	45	1	44	2	44	2	44	2	43	3	43	3	43	3
B17	46	1	45	1	44	1 *	44	2	44	2	43	3	43	3	42	3 *	42	4

							Pr	edicted	Noise L	evels (dl	BA)							
	Build											ith Barri	er					
Receptor	Condition	No. of	6	ft	8	ft	1	Oft	12	2ft	14	4ft	1	6ft	1	8ft	2	0ft
Number	(2045) No Barrier	Dwelling Units	Level	IL*	Level	IL*	Level	IL*	Level	IL*	Level	IL*	Level	IL*	Level	IL*	Level	IL*
								Barrie	rВ									
B18	45	1	44	1	43	1 *	43	2	43	2	42	2 *	42	3	42	3	42	3
B19	45	1	44	1	43	2	43	2	43	3 *	42	3	42	3	42	3	42	4 *
B20	45	1	44	1	44	1	44	2 *	44	2 *	43	2	43	2	43	2	43	2
B21	47	1	46	1	46	1	45	1 *	45	2	45	2	45	2	45	2	45	2
B22	48	1	48	1 *	48	1 *	47	1	47	1	47	1	47	1	47	2 *	47	2 *
B23	50	1	50	1 *	49	1	48	2	48	3 *	47	3	47	3	47	4 *	46	4
B24	50	1	50	0	50	0	50	0	50	0	50	0	50	0	50	0	50	0
B25	56	1	55	1	55	2 *	54	2	54	2	54	2	54	2	54	2	54	2
							В	arriers E	1 & E2									
E1	67	1	60	7	59	8	58	9	58	9	57	10	57	10	57	10	57	10
E2	67	1	60	8 *	58	9	56	11	55	12	54	13	53	14	53	15 *	52	15
E3	67	1	58	9	57	10	55	12	54	13	53	14	52	15	51	16	51	16
E4	63	1	57	6	55	8	54	9	53	10	52	11	52	12 *	51	12	50	13
E5	68	1	59	9	57	11	56	12	55	13	54	14	53	15	52	15 *	52	16
E6	67	1	59	8	57	10	56	11	55	12	54	13	54	13	53	14	53	14
E7/ST3	63	1	57	6	56	8 *	55	9 *	54	10 *	53	10	53	11 *	52	11	52	12 *
E8	66	1	60	7 *	58	8	58	9 *	57	9	57	9	56	10	56	10	56	10
E9	65	1	62	3	62	3	62	3	61	4	61	4	61	4	61	4	61	4
E10	58	1	55	3	55	4 *	54	4	54	4	54	5 *	54	5 *	53	5	53	5
E11	55	1	51	4	50	4 *	49	5 *	49	6	48	7	48	7	47	7*	47	8
E12	67	1	61	6	60	7	59	8	59	8	59	8	58	9	58	9	58	9
E13	63	1	58	6 *	57	7*	56	7	55	8	55	8	54	9	54	9	54	9
E14	66	1	57	8 *	56	9 *	55	10 *	54	11 *	54	12	53	12 *	53	13	52	13 *
E15	66	1	58	8	56	10	55	11	54	12	53	13	53	14 *	52	14	51	15
E16	66	1	59	8 *	57	9	56	10	55	11	55	12 *	54	12	54	13 *	53	13
E17	54	1	54	0	54	0	54	0	54	0	54	0	54	0	54	0	54	0
E18	59	1	59	0	59	0	59	0	59	0	59	0	59	0	59	0	59	0
E19	63	1	63	0	63	0	63	0	63	0	63	0	63	0	63	0	63	0
E20	61	1	60	1	60	1	60	2 *	60	2 *	60	2 *	60	2 *	59	2	59	2
E21	54	1	52	2	52	2	52	2	51	2 *	51	2 *	51	2 *	51	2 *	51	3
E22	47	1	45	2	45	2	44	3	44	3	43	4	43	4	43	4	43	4

							Pr	edicted	Noise L	evels (di	BA)							
	Build							Bu	ild Cond	lition (20	045) - W	ith Barri	er					
Receptor	Condition	No. of	6	ft	8	ft	1	Oft	1	2ft	1	4ft	1	6ft	1	8ft	20	Oft
Number	(2045) No Barrier	Dwelling Units	Level	IL*	Level	IL*	Level	IL*	Level	IL*	Level	IL*	Level	IL*	Level	IL*	Level	IL*
							B	arriers E	1 & E2									
E23	44	1	43	1	43	2 *	42	2	41	3	41	4 *	40	4	40	4	40	5 *
E24	52	1	51	1	51	1	51	1	51	2 *	51	2 *	51	2 *	50	2	50	2
E25	53	1	53	1 *	52	1	52	1	52	1	52	1	52	1	52	2 *	52	2 *
E26	52	1	49	3	48	4	47	5	45	7	44	8	43	9	43	9	43	9
E27	49	1	48	2 *	47	2	47	2	46	3	46	3	46	4 *	45	4	45	4
E28	49	1	46	3	46	4 *	45	4	44	5	43	6	43	6	42	7	42	7
E29	49	1	48	1	47	2	47	2	46	3	46	3	45	4	45	4	45	4
E30	47	1	47	1 *	46	1	46	1	46	2 *	45	2	45	2	45	3 *	45	3 *
E31	47	1	46	1	45	2	45	2	44	3	43	4	43	4	42	5	42	5
E32	51	1	49	2	49	3 *	48	4 *	47	4	46	5	46	5	46	6*	46	6*
E33	53	1	51	2	50	3	50	3	49	4	49	4	49	4	49	4	49	4
E34	54	1	54	1 *	54	1 *	53	1	53	1	53	1	53	1	53	1	53	1
E35	45	1	44	0 *	44	1	43	1 *	43	1 *	43	2	43	2	43	2	43	2
E36	43	1	42	1	42	2 *	41	2	41	3 *	40	3	40	4 *	40	4 *	39	4
E37	44	1	42	2	42	2	42	2	41	3	41	3	41	3	40	4	40	4
E38	48	1	48	0	48	0	48	0	48	0	47	1	47	1	47	1	47	1
								Barrie	rF									
F1.1	67	1	60	7	58	9	56	11	55	12	54	13	53	14	52	15	51	16
F1.2	65		61	4	57	7 *	55	9 *	53	11 *	52	13	50	14 *	49	15 *	48	16 *
F2	56	1	52	3 *	51	5	50	6	49	7	48	8	47	8 *	47	9	46	9 *
F3	62	1	57	5	56	6	55	8 *	54	9 *	53	9	52	10	52	11 *	51	11
F4	67	1	59	9 *	57	10	56	12 *	55	13 *	54	13	53	14	52	15	52	16 *
F5	68	1	59	9	57	11	56	12	55	13	54	14	53	15	53	15	52	16
F6	64	1	58	6	57	8 *	55	9	54	10	53	11	53	12 *	52	12	51	13
F7	56	1	53	3	52	4	50	6	49	7	48	8	48	9 *	47	9	46	10
F8	53	1	50	4 *	49	5 *	48	6 *	46	7	45	8	44	9	44	10 *	43	11 *
F9	56	1	53	3	52	4	51	5	50	7 *	49	8 *	48	8	48	9 *	47	9
F10/ST4	68	1	61	7	59	9	57	11	56	12	55	13	54	14	53	14 *	53	15
F11	67	1	61	6	59	8	58	9	57	10	57	10	56	11	56	11	56	11
F12	65	1	59	5 *	59	6	58	7	58	7	57	8	57	8	57	8	57	8
F13	50	1	49	0 *	49	1	49	1	49	1	49	1	49	1	49	1	49	1

							Pr	edicted	Noise L	evels (dl	BA)							
	Build							Bu	ild Cond	lition (20	045) - W	ith Barri	er					
Receptor	Condition	No. of	6	ft	8	ßft	1	Oft	12	2ft	14	4ft	1	6ft	18	8ft	2	Oft
Number	(2045) No Barrier	Dwelling Units	Level	IL*	Level	IL*	Level	IL*	Level	IL*	Level	IL*	Level	IL*	Level	IL*	Level	IL*
								Barrie	rF									
F14	49	1	47	2	46	3	45	4	44	6 *	43	7 *	42	7	42	8 *	41	8
F15	49	1	47	2	46	3	45	5 *	44	6 *	43	7 *	42	8 *	42	8 *	41	8
F16	48	1	46	2	45	3	44	4	43	5	42	6	41	7	41	7	41	8 *
F17	47	1	46	1	45	2	44	3	43	4	42	5	42	6 *	41	6	41	6
F18	47	1	46	0 *	46	1	46	1	46	1	46	1	45	1 *	45	1 *	45	1 *
F19	45	1	44	1	44	1	43	2	43	2	43	2	43	2	42	3	42	3
F20	42	1	41	1	41	1	40	2	40	2	39	3	39	3	39	3	38	3 *
F21	43	1	41	1 *	41	2	40	3	39	3 *	39	4	38	4 *	38	5	38	5
F22	47	1	45	2	44	3	44	3	43	4	42	5	41	5 *	41	6	41	6
F23	60	1	55	4 *	55	5	54	5 *	54	6	54	6	53	6 *	53	6*	53	6 *
F24	60	1	55	5	55	5	54	6	53	6 *	53	7	53	7	53	7	52	7*
F25	55	1	50	5	49	6	49	6	47	8	46	9	45	10	45	10	44	11
F26	53	1	50	3	49	4	49	4	48	5	48	5	47	6	47	6	47	6
F27	51	1	49	3 *	48	3	48	4 *	47	4	47	5 *	47	5 *	46	5	46	5
F28	50	1	46	4	45	4 *	45	5	44	6	44	6	43	6 *	43	7	43	7
F29	49	1	46	3	45	3 *	45	4	44	4 *	44	5	44	5	43	5 *	43	6
F30	47	1	44	3	43	4	42	5	41	6	41	7 *	40	7	39	8	39	8
F31	52	1	52	1 *	52	1 *	52	1 *	52	1 *	52	1 *	52	1 *	52	1 *	52	1 *
F32	49	1	49	0	49	0	49	0	48	0 *	48	0 *	48	0 *	48	0 *	48	0 *

Notes:

*

Denotes predicted noise impact at the primary frequent outdoor use area.

Denotes benefit.

Denotes benefit and recommended barrier height.

Predicted Insertion Losses (IL) may be different than the no barrier noise level minus the level with barrier due to rounding.

5 Construction Noise

VDOT is also concerned with noise generated during the construction phase of the proposed project since noise from construction activities may intermittently dominate the noise environment in the immediate area of construction. The degree of construction noise impact will vary, as it is directly related to the types and number of equipment used and the proximity to the noise-sensitive land uses within the project area. Land uses that are sensitive to traffic noise are also potentially considered to be sensitive to construction noise. Any construction noise impacts that do occur as a result of roadway construction measures are anticipated to be temporary in nature and will cease upon completion of the project construction phase.

A method of controlling construction noise is to establish the maximum level of noise that construction operations can generate. In view of this, VDOT has developed and FHWA has approved a specification that establishes construction noise limits. This specification can be located in VDOT's 2020 *Road and Bridge Specifications*, Section 107.16(b.3), "Noise". The contractor will be required to conform to this specification to reduce the impact of construction noise on the surrounding community.

The specifications have been reproduced below:

- The Contractor's operations shall be performed so that exterior noise levels measured during a noise-sensitive activity shall not exceed 80 decibels. Such noise level measurements shall be taken at a point on the perimeter of the construction limit that is closest to the adjoining property on which a noise-sensitive activity is occurring. A noisesensitive activity is any activity for which lowered noise levels are essential if the activity is to serve its intended purpose and not present an unreasonable public nuisance. Such activities include, but are not limited to, those associated with residences, hospitals, nursing homes, churches, schools, libraries, parks, and recreational areas.
- VDOT may monitor construction-related noise. If construction noise levels exceed 80 decibels during noise-sensitive activities, the Contractor shall take corrective action before proceeding with operations. The Contractor shall be responsible for costs associated with the abatement of construction noise and the delay of operations attributable to noncompliance with these requirements.
- VDOT may prohibit or restrict certain portions of the project any work that produces objectionable noise between 10 PM and 6 AM. If other hours are established by local ordinance, the local ordinance shall govern.
- Equipment shall in no way be altered so as to result in noise levels that are greater than those produced by the original equipment.

When feasible, the Contractor shall establish haul routes that direct his vehicles away from developed areas and ensure that noise from hauling operations is kept to a minimum.

These requirements shall not be applicable if the noise produced by sources other than the Contractor's operation at the point of reception is greater than the noise from the Contractor's operation at the same point.

6 Public Involvement Process

FHWA and VDOT policies require that VDOT provides certain information to local officials within whose jurisdiction the highway project is located to minimize future traffic noise impacts of Type I projects on currently undeveloped lands (Type I projects involve highway improvements with noise analysis). This information must include information on noise-compatible land-use planning and noise impact zones in undeveloped land in the highway project corridor. This section of the report provides that information, as well as information about VDOT's noise abatement program.

6.1. Noise-Compatible Land-Use Planning

Sections 12.1 and 12.2 of VDOT's 2022 Highway Traffic Noise Impact Analysis Guidance Manual outline VDOT's approach to communication with local officials and provide information and resources on highway noise and noise-compatible land-use planning. VDOT's intention is to assist local officials in planning the uses of undeveloped land adjacent to highways to minimize the potential impacts of highway traffic noise.

Entering the Quiet Zone is a brochure that provides general information and examples to elected officials, planners, developers, and the general public about the problem of traffic noise and effective responses to it. A link to this brochure on FHWA's website is provided:

http://www.fhwa.dot.gov/environment/noise/noise_compatible_planning/federal_approach/land_ use/qz00.cfm

A wide variety of administrative strategies may be used to minimize or eliminate potential highway noise impacts, thereby preventing the need or desire for costly noise abatement structures such as noise barriers in future years. There are five broad categories of such strategies:

- Zoning,
- Other legal restrictions (subdivision control, building codes, health codes),
- Municipal ownership or control of the land,
- Financial incentives for compatible development, and
- Educational and advisory services.

The Audible Landscape: A Manual for Highway and Land Use is a very well-written and comprehensive guide addressing these noise-compatible land use planning strategies, with significant detailed information. This document is available through FHWA's Website, at

http://www.fhwa.dot.gov/environment/noise/noise_compatible_planning/federal_approach/audib le_landscape/al00.cfm

Noise Impact Zones in Undeveloped Land along the Study Corridor

Also required under the revised 2011 FHWA and VDOT noise policies is information on the noise impact zones adjacent to project roadways in undeveloped lands. To determine these zones, noise levels are computed at various distances from the edge of the project roadways in each of the undeveloped areas of the project study area. Then, the distances from the edge of the roadway to the NAC sound levels are determined through interpolation. Distances vary in the project corridor due to changes in traffic volumes or terrain features. Any noise sensitive sites within these zones should be considered noise impacted if no barrier is present to reduce sound levels. The figures in *Appendix A* show the predicted 66 dBA contours for the project.

6.2. Public Involvement Efforts

For noise barriers determined to be feasible and reasonable, the affected public will be given an opportunity to decide whether they are in favor of construction of the noise barrier. A final determination as to the construction of barriers will be made after the public hearing process. As part of this final design noise analysis, for barriers that are determined to be feasible and reasonable, input from the impacted property owners and renters must be obtained through citizen surveys via certified mail. Of the votes tallied, 50% or more must be in favor of a proposed noise barrier in order for that barrier to be considered further.

Upon completion of the citizen survey, the VDOT Noise Abatement staff which will make recommendations to the Chief Engineer for approval. Approved barriers will be incorporated into the road project plans. A technical memorandum (noise barrier survey addendum report) will be prepared after the voting process has been completed, which documents the voting results and summary of public comments of the noise barrier public survey process.

- 23 CFR Part 772, 2022. Procedures for Abatement of Highway Traffic Noise and Construction Noise, 23 Codes of Federal Regulations, Part 772, July.
- FHWA, 2004. U.S. Department of Transportation, FHWA Traffic Noise Model, TNM 2.5, Report No. FHWA–PD–96–010, Revision No. 1, April.
- FHWA, 2011. U.S. Department of Transportation, FHWA Highway Traffic Noise Analysis and Abatement Policy and Guidance, December.
- Parsons, 2021. Devlin Road Widening: Noise Analysis Technical Report, Parsons, November.
- VDOT, 2022. *Highway Traffic Noise Impact Analysis Guidance Manual*. Virginia Department of Transportation. Version No. 9. February.

THIS PAGE INTENTIONALLY LEFT BLANK

8 List of Preparers

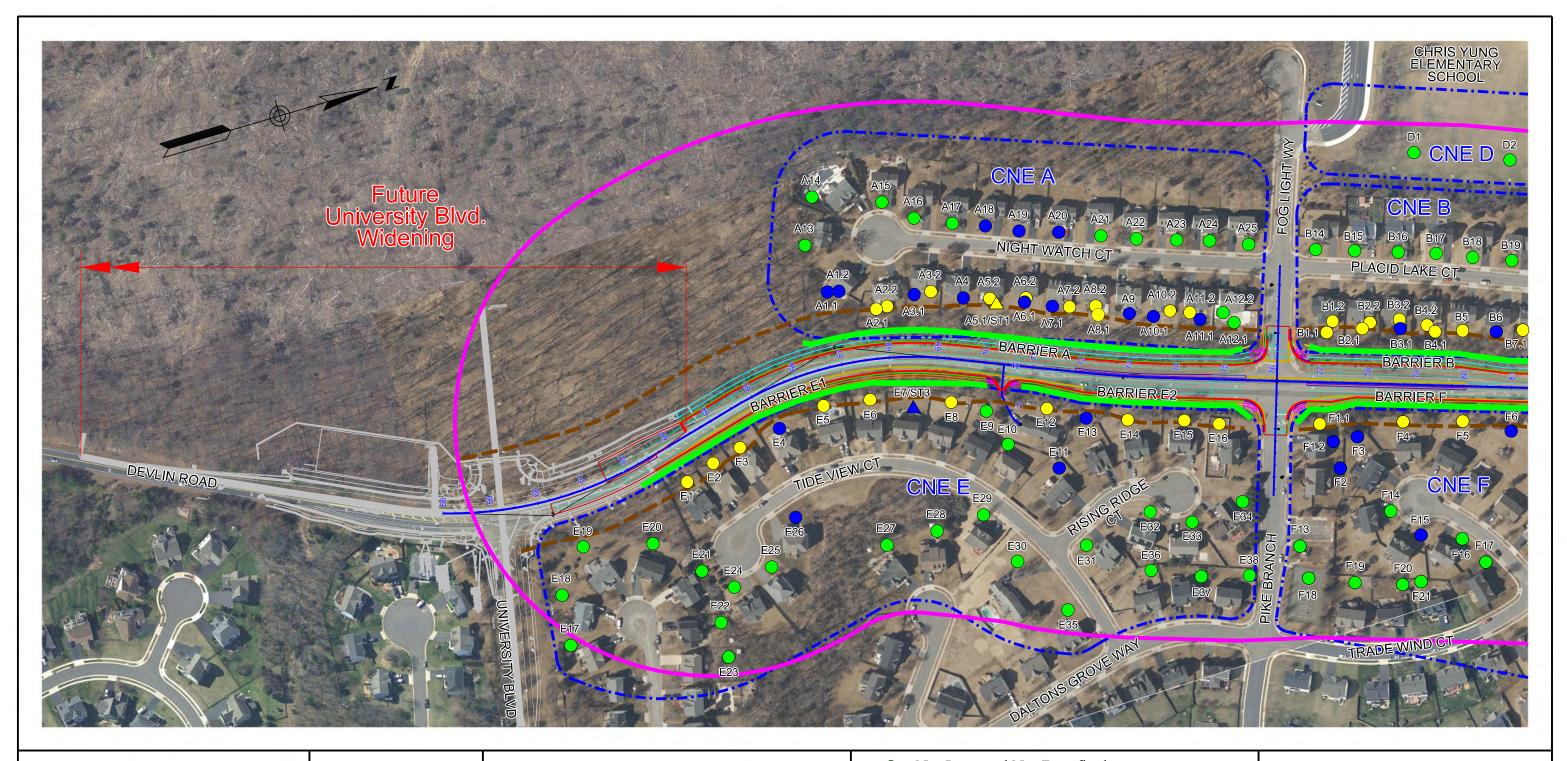
Greg Berg, Principal Noise Control Specialist. Bachelor of Arts, Acoustics, Columbia College Chicago, Chicago, IL; 17 years of experience in environmental noise and vibration analysis. Contribution: Lead author of Noise Analysis Technical Report. Performed traffic noise analysis, noise barrier design, and quality assurance/quality control.


Thanh Luc, Technical Director, Noise and Vibration. Master of Science, Energy, Resources, and Environment, George Washington University, Washington, D.C.; 31 years of experience in environmental and transportation noise and vibration analysis. Contribution: Conducted review and quality control for the Noise Analysis Technical Report.

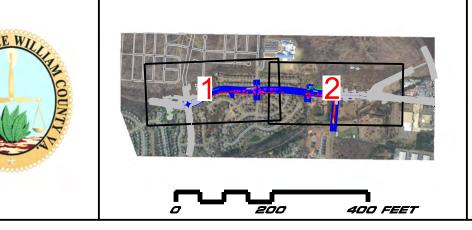
THIS PAGE INTENTIONALLY LEFT BLANK

Appendix A	Receptor Locations and Evaluated Noise Barrier
	Locations

THIS PAGE INTENTIONALLY LEFT BLANK





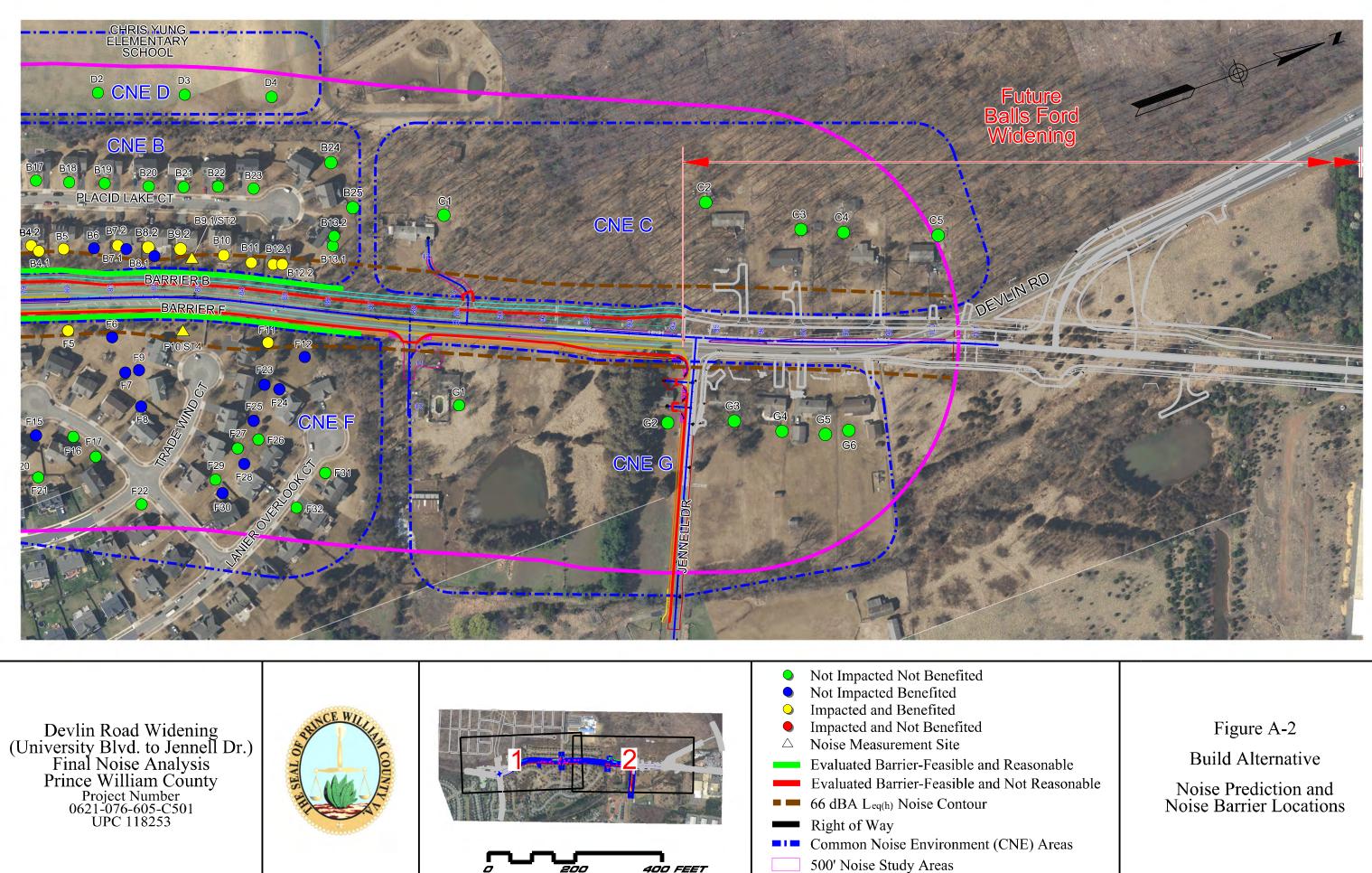


Not Impacted Not Benefited \bigcirc • Not Impacted Benefited Impacted and Benefited \bigcirc Impacted and Not Benefited Noise Measurement Site \bigtriangleup Evaluated Barrier-Feasible and Reasonable Evaluated Barrier-Feasible and Not Reasonable **66** dBA L_{eq(h)} Noise Contour Right of Way Common Noise Environment (CNE) Areas 500' Noise Study Areas

Figure A-1

Build Alternative

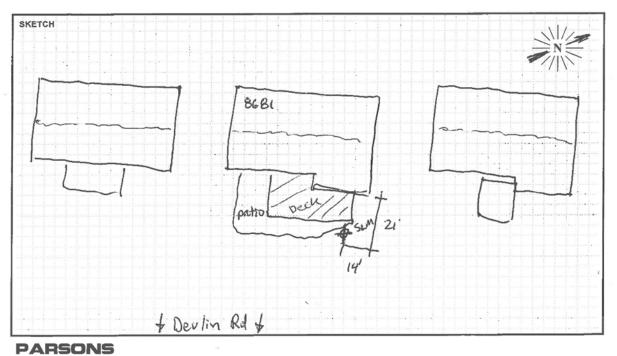
Noise Prediction and Noise Barrier Locations



THIS PAGE INTENTIONALLY LEFT BLANK

	FIELD SURV	EY FORM		
PROJECT: Devlin Road U MEASUREMENT ADDRESS:	videning (North)		GDEN	DATE: 6/23/21
BGBI Nightnatel	h Ct. Bristan,	VA Single-Fam □ Multi-Fam □ School	nily	SITE NO.: ST1
SOUND LEVEL METER: LD-870 LD-820 LD-LxT LD-824 5 ⁴ LD-812 B&K-2250 LD-2900 L	MICROPHONE: INON-POLAR POLARIZED I1/2-INCH FREEFIELD I-INCH RANDOM VININD SCREEN	PRE AMP: □ LD-900 □ LD-LxT Ø-LD-828 □ ZC-0032 □ LD-902 □	NOTES: SYSTEM PWR: DBAT D	
SERIAL #: 0638		SERIAL #: 1891	TEMP: <u>63</u> ∘f r.h.: _	<i>41</i> %
CALIBRATOR: Freq, F4LD CA250 □ LD CA200 52-25 □ B&K 4231 □ □ 10 S/N _2.4.60 □	50 1000 Before <u>114</u> , <u>114</u> , 114		WIND SPEED: 0 M TOWARD (DIR): West SKIES: Cleas	
METER SETTINGS: 16.A-WTD LINEAR 16.SLOT C-WTD IMPULSE FAS	W □ 1/1 OCT 15 INTERVA T □ 1/3 OCT 16 L _N PERCE			DAR

NOTES:												MEASUREMENT TYPE:
												□ Long Term K Short Term
DATE	START TIME	STOP TIME	L _{MIN}	L ₉₉	L ₉₀	L ₅₀	L ₂₅	L ₁₀	L ₀₁	L _{MAX}	L _{EQ}	NOTES:
6/23	9:48	10:00	43.9		47,9	59.7	63,5	66.2		74.2	62,3	
	10:00	10:20	42.6		50.3	60.3	63.0	65.1		69.5	61,5	\checkmark
	10:20	(0:50	47.9		52.7	59. B	62.6	65.0		69.9	61.4	



Short-Term Measurement Site ST1 - Field Form

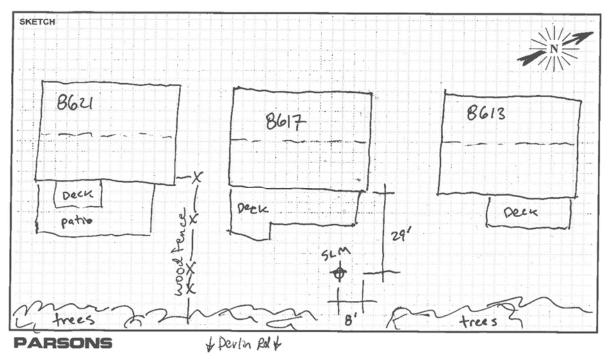


<image>

Short-Term Measurement Site ST1 – Site Photos

	I	FIELD SURV	EY F	ORM		
PROJECT: Devlin Road 1	Niden;	ing (North)		ENGINEER: C	GDEN	DATE: 6/23/21
MEASUREMENT ADDRESS: 8617 Placid Lake		CITY: Bristow, b		⊠_ Single-Fam □ Multi-Fami □ School		SITE NO.: ST2
SOUND LEVEL METER: LD-870 LD-820 LD-LxT LD-824 SCLD-812 B&K-2250 LD-2900 L	1/2-INCH			00 🗆 LD-LxT 28 🗆 ZC-0032	NOTES: SYSTEM PWR: D BAT [(observations during measure	
SERIAL #: 0638 CALIBRATOR:	<u> </u>	3155 ALIBRATION RECORD:	SERIAL #	* 1891	TEMP: 82 F R.H.:	51 %
Freq 【LD CA250 □ LD CA200 25 □ B&K 4231 □ □ 10 S/N 2480 □	50 100 Bef	Input, dB / Readin efore <u> 4 4 </u> fter <u> 4 4 (</u>	D, 6.	9,8:46	TOWARD (DIR): west	
METER SETTINGS: A-WTD LINEAR X SLO C-WTD IMPULSE FAS		OCT 호 INTERVAL OCT 호 L _N PERCEN				DAR

NOTES:							g 15					MEASUREMENT TYPE:
DATE	START TIME	STOP TIME	L _{MIN}	L ₉₉	L ₉₀	L ₅₀	L ₂₅	L ₁₀	L ₀₁	L _{MAX}	LEQ	NOTES:
6/23	8;50	9:00	43.5		51.5	61.0	63.6	65.2		69,3	61.8	
	9:20	9:40	45.5		52.9	60,9	64.0	65.8		72.4	62,3	\checkmark
	9:40	9:43	43.0		48.8	61.1	64.0	65.6		71.2	62.1	7







(Facing West)

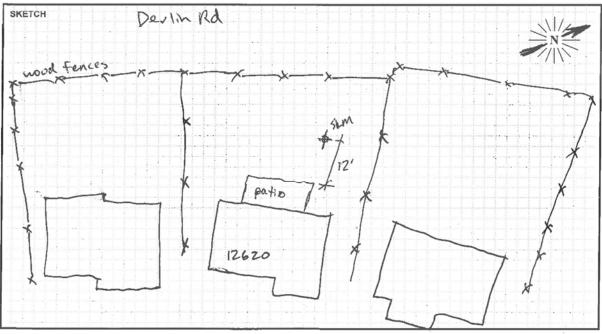


(Facing Northeast)

Short-Term Measurement Site ST2 – Site Photos

	FIELD SURVEY	FORM		
PROJECT: Devlin Road Widen;	ing (North)		ODEN	DATE: 6/23/21
MEASUREMENT ADDRESS: 12620 Tide View Ct.	Bristow, VA	Single-Fan □ Multi-Fami □ School		SITE NO.: ST3
□ LD-824 Ø LD-812 □ B&K-2250 □ 1-INCH	DLAR SPOLARIZED CH I FREEFIELD GR RANDOM /IND SCREEN	AMP: D-900 [] LD-LxT D-828 [] ZC-0032 D-902 [] AL#:]90(NOTES: SYSTEM PWR: DBAT D (observations during measure TEMP: 83 of R.H.: C	ement)
Freq, Hz.	ALIBRATION RECORD: Input, dB / Reading, dB lefore <u> -4 , -4,0 ,</u> After <u> -4 , -4,0 ,</u> After <u> -4 , -4,0 ,</u> OCT な INTERVALS <u>-</u> OCT な L _N PERCENTIL	9,1 , 8:47 9.1 , 10:27 20 - MINUTE	WIND SPEED:M TOWARD (DIR):& SKIES: CAMERA UVIDEO RAD	+

NOTES:												MEASUREMENT TYPE:
												□ Long Term ब्र⊂Short Term
DATE	START TIME	STOP TIME	L _{MIN}	L ₉₉	L ₉₀	L ₅₀	L ₂₅	L ₁₀	L ₀₁	L _{MAX}	LEQ	NOTES:
6/23	9:53	10:00	42.7		47.1	53.5	57.1	59.2		65.8	55.5	
	(0:00	10:20	41.9		45.4	53.4	56,3	58,5		68.6	55.3	\checkmark



PARSONS



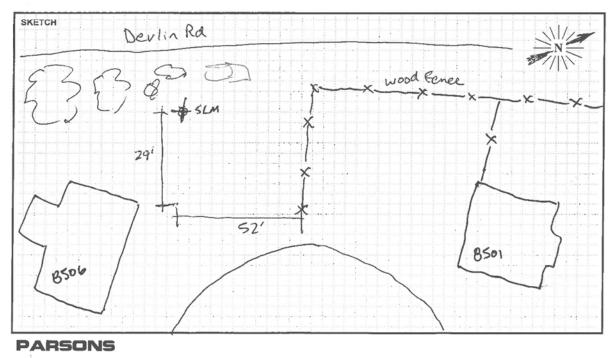


(Facing North)


Short-Term Measurement Site ST3 – Site Photos

	FIE	ELD SURV	'EY F	ORM		
PROJECT: Devin Road	Niden ing	(North)		ENGINEER:	GDEN	DATE: 6/23/21
MEASUREMENT ADDRESS:	/	CITY:		🗗 Single-Fan	nily 🛛 Recreational	SITE NO .:
8506 Trade Wind Ct		Bristow	,VA	□ Multi-Fami □ School	ly Commercial	ST4
SOUND LEVEL METER:	MICROPHONE:		PRE AN	IP:	NOTES:	
□LD-870 □LD-820 □LD-LxT □LD-824 ▶ LD-812 □B&K-2250 □LD-2900 □	D NON-POLAR 1/2-INCH 1-INCH		D LD-8	00 🗆 LD-LxT 328 🗆 ZC-0032 02 🗆	SYSTEM PWR: D BAT I	
SERIAL #: 0639	SERIAL #: 31	59	SERIAL	^{#:} [901	TEMP: 83 °F R.H.:	51 %
CALIBRATOR: Freq ØLD CA250 □ LD CA200	CALIBR , Hz. 0 00 Before	ATION RECORD: Input, dB / Readii <u>[14], []4</u> <u>[14], []4</u>	ng, dB / Of	ffset, dB / Time	WIND SPEED: <u>AB</u> N TOWARD (DIR): <u>Less</u> SKIES: <u>Cleas</u>	IPH
METER SETTINGS:					CAMERA	
Ø A-WTD □ LINEAR Ø SLO □ C-WTD □ IMPULSE □ FAS		JØ€ INTERVA JØL L _N PERCE				DAR

NOTES:						2						MEASUREMENT TYPE:
												□ Long Term ⊠_Short Term
DATE	START TIME	STOP TIME	L _{MIN}	L ₉₉	L ₉₀	L ₅₀	L ₂₅	L ₁₀	L ₀₁	L _{MAX}	L _{EQ}	NOTES:
6/23	9:80	9;20	46.5		51.9	61.3	66.0	68.3		75.6	64.5	
	9:20	9:40	42.3		47.9	61.1	66.0	68.0		75.9	63.9	\checkmark
	9:40	9:43	47,6		50,4	63.0	66.4	68.6		71.4	64.4	







(Facing North)

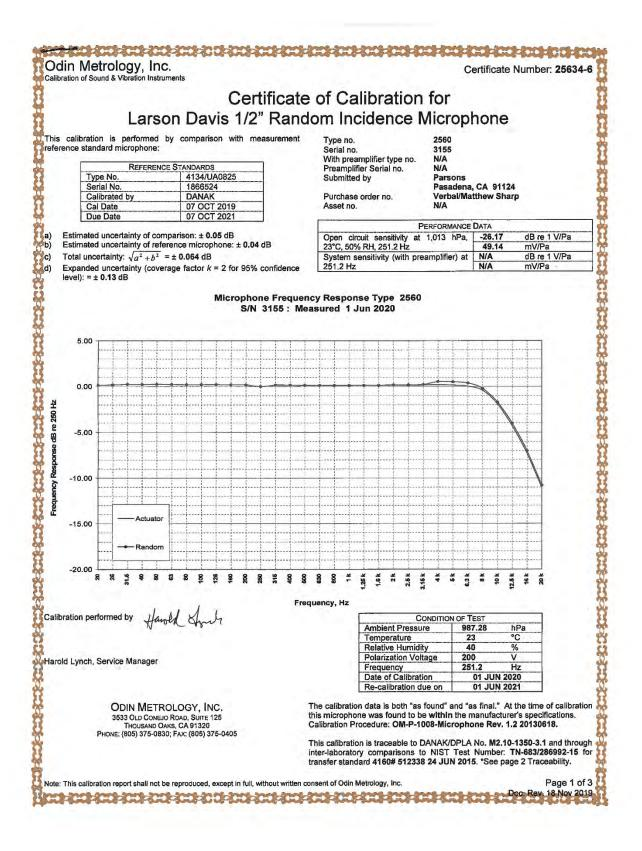
Short-Term Measurement Site ST4 – Site Photos

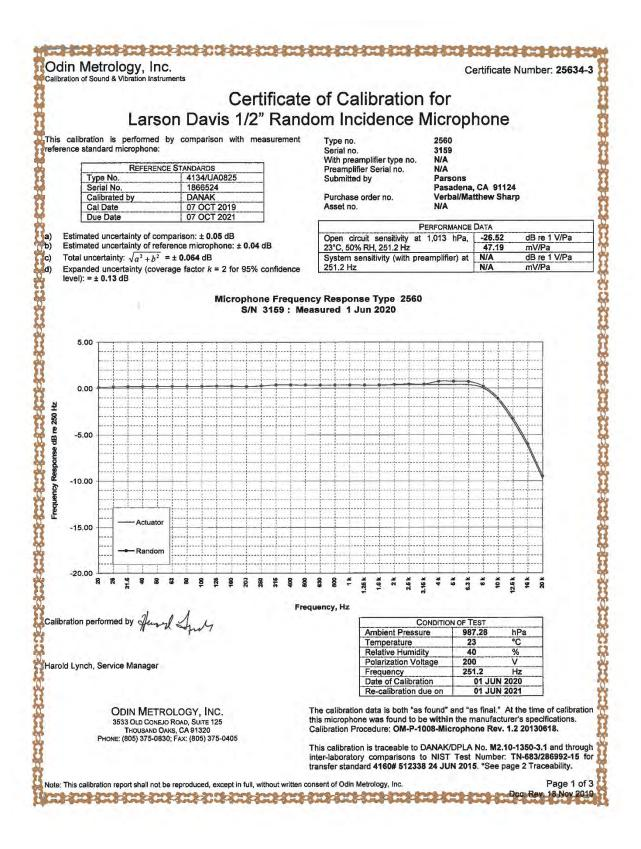
		TIFICATE OF C	ALIBKA	TION
		# 25634		17787C
		FOR LARSON		
DDECI				
PRECI	SION IN			GGING SOUND
		LEVEL MI	ETER	
Mod	el 812		Serial	No. 0638
			ID No). N/A
With	Microphone	Model 2560	Serial	No. 3159
With	Preamplifier	Model PRM828	Serial	No. 1891
Cust	omer: Parson	18		
Cubi		ena, CA 91124	P.O N	No. Verbal/M. Sharp
w		met Larson Davis specifi I in ANSI S1.4-1983 Typ		
on	01 JUN 20	20	BY	HAROLD LYNCH
	A	ived and as left condition	Within Specif	Service Manager
	ASTOCC	Re-calibration due on:		icauoii.
Certified Re	ferences*			
Mfg.	Туре	Serial No.	Cal Date	Due Date
B&K	1051	1777523	30 SEP 2019	30 SEP 2020
B&K	2636	1423390	02 JAN 2020	02 JAN 2021
B&K	4226	1774068	17 MAR 2020	
B&K	4231	1770857	11 SEP 2019	11 SEP 2020
HP	34401A	MY45023668	05 FEB 2020	05 FEB 2021
EPP	3458A	2823A07179	24 JUL 2019	24 JUL 2020
	(2) (3.7) 3.7 (2)			24 JUL 2020
Perio	rined in Comp	liance with ANSI, NCSL Z	-540-1, 1994	
and I *Refe	SU 1/025, ISC	9001:2015 Certification able to NIST (National Institut	NQA NO. 11252	Technology)
		see enclosed pages.	c of Standards and	r cemiology).
		as found" and "as left" co	ndition.	
		: ACCT Procedure 812		5.5.1.
Temperature		Relative Humidity	Ra	rometric Pressure
23°C		40 %	Da	987.28 hPa
	nation wanout shall	l not be reproduced, except in ful	I with and smithan an	
Signed:	A Stranger	i noi be reproduced, except in jui	, without written con	isent by Outh Metrology, Inc.
Signed.	wettyn			
	6	DIN METDOL	OCV INC	1
		DDIN METROL		
		RATION OF SOUND & VIBRAT		
	3333 OLD	CONEJO ROAD, SUITE 125 I PHONE: (805) 375-0830 FAX		CA 91320
		a service of the service of the		

LEVEL METER Model 812 Serial No. 0639 ID No. N/A With Microphone Model 2560 Serial No. 3155 With Preamplifier Model PRM828 Serial No. 1938 Customer: Parsons Pasadena, CA 91124 P.O. No. Verbal/M. Sha was tested and met Larson Davis specifications at the points tested and as outlined in ANSI S1.4-1983 Type 1; IEC 651-1979 Type 1 on 02 JUN 2020 BY HAROLD LYNG Service Manage As received and as left condition: Within Specification. Re-calibration due on: 02 JUN 2021 Certified References* Mfp. Type Serial No. Re-calibration due on: 02 JUN 2020 2 JAN 2020 02 JAN 2020 B&K 1051 1777523 30 SEP 2019 30 SEP 202 B&K 2636 1423390 02 JAN 2020 02 JAN 202 B&K 4261 1774068 17 MAR 2020 17 MAR 202 B&K 4231 1770857 11 SEP 2019 11 SEP 202 B&K 4231 1770857 11 SEP 2019 11 SEP 202 B&K 4231 1770857 11 SEP 2019 14 JUL 202 Performed in Compliance with ANSI, NCSL Z-5	FOR LARSON DAVIS RECISION INTEGRATING AND LOGGING SOUN LEVEL METER Model 812 Erial No. 0639 Model 812 ID No. N/A With Microphone Model 2560 Serial No. 1938 Customer: Paraodena, CA 91124 P.O. No. Verbal/M. Sharp was tested and met Larson Davis specifications at the points tested and as outlined in ANSI S1.4-1983 Type 1; IEC 651-1979 Type 1 On on 02 JUN 2020 BY HAROLD LYNCH Service Manager As received and as left condition: Within Specification. Re-calibration due on: 02 JUN 2021 Trified References* g Type Serial No. Cal Date Due Date K 1051 1777523 30 SEP 2019 30 SEP 2020 K 2636 1423390 02 JAN 2020 12 AN 2021 K 4226 1774068 17 MAR 2020 17 MAR 2022 K 4231 1770857 11 SEP 2019 11 SEP 2020 3458A 2823A07179 24 JUL 2019 24 JUL 2020 Performed in Compliance with ANSI, NCSL	FOR LARSON DAVIS PRECISION INTEGRATING AND LOGGING SOU LEVEL METER Model 812 Serial No. 0639 Model 812 ID No. N/A With Microphone Model 2560 Serial No. 3155 With Preamplifier Model PRM828 Serial No. 1938 Customer: Pasadena, CA 91124 P.O. No. Verbal/M. Sha was tested and met Larson Davis specifications at the points tested and as outlined in ANSI S1.4-1983 Type 1; IEC 651-1979 Type 1 Service Manage on 02 JUN 2020 BY HAROLD LYNG Service Manage As received and as left condition: Within Specification. Re-calibration due on: 02 JUN 2021 Service Manage Certified References* Mfg. Type Mfg. Type Serial No. 30 SEP 2019 30 SEP 2019 B&K 1051 1777523 30 SEP 2019 30 SEP 2019 B&K 2636 1423390 02 JAN 2020 02 JAN 2020	FOR LARSON DAVIS CISION INTEGRATING AND LOGGING SOUN LEVEL METERadel 812Serial No. 0639 ID No. N/Aodel 812ID No. N/AWater of the preamplifier Model 2560Serial No. 3155 Serial No. 1938astomer: Parsons Pasadena, CA 91124P.O. No. Verbal/M. Sharpwas tested and met Larson Davis specifications at the points tested and as outlined in ANSI S1.4-1983 Type 1; IEC 651-1979 Type 1on 02 JUN 2020BY HAROLD LYNCH Service ManagerReferences*Unit Date of the presence of the point section Service ManagerReferences*Due Date 1051Type 1051Serial No. 1777523Cal Date 1051Due Date 1777523105117775232340617 MAR 202024226177406817 MAR 202017 MAR 2021 11 SEP 20194231177085711 SEP 201911 SEP 2020 13458A2823A0717924 JUL 201924 JUL 202024 JUL 2020orformed in Compliance with ANSI, NCSL Z-540-1, 1994	FOR LARSON DAVIS PRECISION INTEGRATING AND LOGGING SOUND LEVEL METER Model 812 Serial No. 0639 ID No. N/A With Microphone Model 2560 Serial No. 3155 With Preamplifier Model PRM828 Serial No. 3155 With Preamplifier Model PRM828 Serial No. 1938 Customer: Parsons Pasadena, CA 91124 P.O. No. Verbal/M. Sharp was tested and met Larson Davis specifications at the points tested and as outlined in ANSI S1.4-1983 Type 1; IEC 651-1979 Type 1 on 02 JUN 2020 BY HAROLD LYNCE Service Manager Mife. Due Date Mfg. Type Serial No. Cal Date B&K 1051 1777523 30 SEP 2019 30 SEP 2020 B&K 4226 1774068 17 MAR 2020 17 MAR 2020 11 SEP 2020 B&K 4231 1770857 11 SEP 2019 11 SEP 2020 HP	FOR LARSON DAVIS PRECISION INTEGRATING AND LOGGING SOUN LEVEL METER Model 812 Serial No. 0639 ID No. N/A With Microphone Model 2560 Serial No. 3155 With Preamplifier Model PRM828 Serial No. 1938 Customer: Parsons Pasadena, CA 91124 P.O. No. Verbal/M. Sharp was tested and met Larson Davis specifications at the points tested and as outlined in ANSI S1.4-1983 Type 1; IEC 651-1979 Type 1 on 02 JUN 2020 BY HAROLD LYNCH Service Manager As received and as left condition: Within Specification. Re-calibration due on: 02 JUN 2021 Due Date Certified References* Mfg. Type Mfg. Type Serial No. Re-calibration due on: 02 JUN 2020 17 MAR 2020 Sek 1051 1777523 30 SEP 2019 30 SEP 2020 3&K 2636 1423390 02 JAN 2020 02 JAN 2021 3&K 1051 17774068 17 MAR 2020 17 MAR 2021 3&K 4226 1774068 17 MAR 2020 05 FEB 2021 3&K 4231 1770857 11 SEP 2019 11 SEP 2019 3&K 4231 1770857 11 SEP 2019 11 SEP 2020	FOR LARSON DAVIS RECISION INTEGRATING AND LOGGING SOUN LEVEL METER Model 812 Serial No. 0639 ID No. N/A With Microphone Model 2560 Serial No. 3155 With Preamplifier Model PRM828 Serial No. 3155 Customer: Parsons Pasadena, CA 91124 P.O. No. Verbal/M. Sharp was tested and met Larson Davis specifications at the points tested and as outlined in ANSI S1.4-1983 Type 1; IEC 651-1979 Type 1 On 02 JUN 2020 BY HAROLD LYNCH Service Manager As received and as left condition: Within Specification. Re-calibration due on: 02 JUN 2021 Or 02 JUN 2020 BY HAROLD LYNCH Service Manager As received and as left condition: Within Specification. Re-calibration due on: 02 JUN 2021 On 02 JUN 2020 BY HAROLD LYNCH Service Manager As received and as left condition: Within Specification. Re-calibration due on: 02 JUN 2021 ON 02 JUN 2020 Prime Serial No. Cal Date Due Date ON 02 JAN 2020 Prime Serial No. Cal Date Due	FOR LARSON DAVIS PRECISION INTEGRATING AND LOGGING SO LEVEL METER Model 812 Serial No. 0639 With Microphone Model 2560 Serial No. 3155 With Preamplifier Model PRM828 Serial No. 1938	UND
PRECISION INTEGRATING AND LOGGING SOULLEVEL METER Model 812 Serial No. 0639 ID No. N/A With Microphone Model 2560 Serial No. 3155 With Preamplifier Model PRM828 Serial No. 3155 With Preamplifier Model PRM828 Serial No. 1938 Customer: Parsons Pasadena, CA 91124 P.O. No. Verbal/M. Sha was tested and met Larson Davis specifications at the points tested and as outlined in ANSI S1.4-1983 Type 1; IEC 651-1979 Type 1 on 02 JUN 2020 BY HAROLD LYNG Service Manage As received and as left condition: Within Specification. Re-calibration due on: 02 JUN 2021 Due Date Certified References* Mfg. Mfg. Type Serial No. Cal Date Due Date B&K 1051 1777523 30 SEP 2019 30 SEP 2020 B&K 1051 1777523 30 SEP 2019 30 SEP 2020 B&K 4226 1774068 17 MAR 2020 17 MAR 2020 B&K 4231 1770857 11 SEP 2019 11 SEP 2020 HP 34401A MY45023668 05 FEB 200 05 FEB 200 HP 3458A 2823A07179 24 JUL 201	RECISION INTEGRATING AND LOGGING SOUN LEVEL METER Model 812 Serial No. 0639 ID No. N/A With Microphone Model 2560 Serial No. 3155 With Preamplifier Model PRM828 Serial No. 1938 Customer: Parsons Pasadena, CA 91124 P.O. No. Verbal/M. Sharp was tested and met Larson Davis specifications at the points tested and as outlined in ANSI S1.4-1983 Type 1; IEC 651-1979 Type 1 on 02 JUN 2020 BY HAROLD LYNCH Service Manager As received and as left condition: Within Specification. Re-calibration due on: 02 JUN 2021 Due Date Manager rtified References* By HAROLD LYNCH Service Manager K 1051 1777523 30 SEP 2019 30 SEP 2020 K 1051 1777657 11 SEP 2019 11 SEP 2020 K 4226 1774068 17 MAR 2020 17 MAR 2021 K 4231 1770857 11 SEP 2019 11 SEP 2020 34401A MY45023668 05 FEB 2020 05 FEB 2021 3458A 2823A07179 24 JUL 2019 24 JUL 2020 Performed in Compliance with ANSI, NCSL Z-540-1, 1994 and ISO 17025, ISO 9001:2015 Certification NQA No. 11252 * *References are traceable to NIST (PRECISION INTEGRATING AND LOGGING SOULEVEL METER Model 812 Serial No. 0639 Model 812 ID No. N/A With Microphone Model 2560 Serial No. 3155 With Preamplifier Model PRM828 Serial No. 1938 Customer: Parsons P.O. No. Verbal/M. Sha was tested and met Larson Davis specifications at the points tested and as outlined in ANSI S1.4-1983 Type 1; IEC 651-1979 Type 1 On on 02 JUN 2020 BY HAROLD LYNG Service Manage As received and as left condition: Within Specification. Re-calibration due on: 02 JUN 2021 Evertified References* Mfg. Type Serial No. Serial No. 30 SEP 2019 Due Date 30 SEP 2019 B&K 1051 1777523 30 SEP 2019 30 SEP 202 B&K 2636 1423390 02 JAN 2020 02 JAN 202	CISION INTEGRATING AND LOGGING SOUN LEVEL METERTodel 812Serial No. 0639 ID No. N/AToth Microphone Model 2560Serial No. 3155 Serial No. 1938Toth Microphone Model PRM828Serial No. 1938austomer: Parsons Pasadena, CA 91124P.O. No. Verbal/M. Sharpwas tested and met Larson Davis specifications at the points tested and as outlined in ANSI S1.4-1983 Type 1; IEC 651-1979 Type 1on02 JUN 2020BY HAROLD LYNCH Service Manager As received and as left condition: Within Specification. Re-calibration due on: 02 JUN 2021References*TypeSerial No. Service Manager1051177752330 SEP 20192636142339002 JAN 20202636177406817 MAR 20204226177406817 MAR 20204231177085711 SEP 201934401AMY4502366805 FEB 202034401AMY4502366805 FEB 20203458A2823A0717924 JUL 201924 JUL 201924 JUL 2020Aformed in Compliance with ANSI, NCSL Z-540-1, 1994	PRECISION INTEGRATING AND LOGGING SOUNLEVEL METER Model 812 Serial No. 0639 ID No. N/A With Microphone Model 2560 Serial No. 3155 With Preamplifier Model PRM828 Serial No. 1938 Customer: Parsons Pasadena, CA 91124 P.O. No. Verbal/M. Sharp was tested and met Larson Davis specifications at the points tested and as outlined in ANSI S1.4-1983 Type 1; IEC 651-1979 Type 1 on 02 JUN 2020 BY HAROLD LYNCI Service Manager As received and as left condition: Within Specification. Re-calibration due on: 02 JUN 2021 Service Manager Certified References* Mfg. Due Date Mgk 1051 1777523 30 SEP 2019 30 SEP 2020 B&K 1051 17770857 11 SEP 2019 11 SEP 2020 B&K 4231 1770857 11 SEP 2019 11 SEP 2020 HP 34401A MY45023668 05 FEB 2020 05 FEB 2021 HP 34401A MY45023668 05 FEB 2020 05 FEB 2021 HP 34401A MY45023668 05 FEB 2020 05 FEB 2021 HP 34401A MY45023668 05 FEB 2020 05 FEB 2021 </th <th>PRECISION INTEGRATING AND LOGGING SOUN LEVEL METER Model 812 Model 812 Model 812 Model 812 Model 812 Model 2560 Serial No. 0639 ID No. N/A Serial No. 3155 Serial No. 3155 Serial No. 1938 Customer: Parsons Pasadena, CA 91124 P.O. No. Verbal/M. Sharp Vasa tested and met Larson Davis specifications at the points tested and as outlined in ANSI S1.4-1983 Type 1; IEC 651-1979 Type 1 Marked and as left condition: Within Specification. Re-calibration due on: 02 JUN 2021 Certified References* Mfg. Type Serial No. Cal Date Due Date Service Manager As received and as left condition: Within Specification. Re-calibration due on: 02 JUN 2021 Certified References* Mfg. Type Serial No. Cal Date Due Date Section 2 JUN 2020 Section 2 JAN 2020 Sectio</th> <th>RECISION INTEGRATING AND LOGGING SOUN LEVEL METER Model 812 Serial No. 0639 ID No. N/A Model 812 Serial No. 0135 With Microphone Model 2560 Serial No. 3155 With Preamplifier Model PRM828 Serial No. 1938 Customer: Parsons Pasadena, CA 91124 P.O. No. Verbal/M. Sharp was tested and met Larson Davis specifications at the points tested and as outlined in ANSI S1.4-1983 Type 1; IEC 651-1979 Type 1 on 02 JUN 2020 BY HAROLD LYNCH Service Manager As received and as left condition: Within Specification. Re-calibration due on: 02 JUN 2021 Due Date wtified References* Due Date Ex 1051 1777523 30 SEP 2019 30 SEP 2020 VEX 4226 1774068 17 MAR 2020 17 MAR 2021 EX 4231 1770857 11 SEP 2019 11 SEP 2020 VEX 4231 1770857 11 SEP 2019 14 JUL 2020 Performed in Compliance with ANSI, NCSL Z-540-1, 1994 and ISO 17025, ISO 9001:2015 Certification NQA No. 11252 * *References are traceable to NIST (National Institute of Standards and Technology). tect arepresent both "as found" and "as left" condition. tee data represent both "as found" and "as left" co</th> <th>Model 812 Serial No. 0639 ID No. N/A With Microphone Model 2560 Serial No. 3155 With Preamplifier Model PRM828 Serial No. 1938</th> <th>UND</th>	PRECISION INTEGRATING AND LOGGING SOUN LEVEL METER Model 812 Model 812 Model 812 Model 812 Model 812 Model 2560 Serial No. 0639 ID No. N/A Serial No. 3155 Serial No. 3155 Serial No. 1938 Customer: Parsons Pasadena, CA 91124 P.O. No. Verbal/M. Sharp Vasa tested and met Larson Davis specifications at the points tested and as outlined in ANSI S1.4-1983 Type 1; IEC 651-1979 Type 1 Marked and as left condition: Within Specification. Re-calibration due on: 02 JUN 2021 Certified References* Mfg. Type Serial No. Cal Date Due Date Service Manager As received and as left condition: Within Specification. Re-calibration due on: 02 JUN 2021 Certified References* Mfg. Type Serial No. Cal Date Due Date Section 2 JUN 2020 Section 2 JAN 2020 Sectio	RECISION INTEGRATING AND LOGGING SOUN LEVEL METER Model 812 Serial No. 0639 ID No. N/A Model 812 Serial No. 0135 With Microphone Model 2560 Serial No. 3155 With Preamplifier Model PRM828 Serial No. 1938 Customer: Parsons Pasadena, CA 91124 P.O. No. Verbal/M. Sharp was tested and met Larson Davis specifications at the points tested and as outlined in ANSI S1.4-1983 Type 1; IEC 651-1979 Type 1 on 02 JUN 2020 BY HAROLD LYNCH Service Manager As received and as left condition: Within Specification. Re-calibration due on: 02 JUN 2021 Due Date wtified References* Due Date Ex 1051 1777523 30 SEP 2019 30 SEP 2020 VEX 4226 1774068 17 MAR 2020 17 MAR 2021 EX 4231 1770857 11 SEP 2019 11 SEP 2020 VEX 4231 1770857 11 SEP 2019 14 JUL 2020 Performed in Compliance with ANSI, NCSL Z-540-1, 1994 and ISO 17025, ISO 9001:2015 Certification NQA No. 11252 * *References are traceable to NIST (National Institute of Standards and Technology). tect arepresent both "as found" and "as left" condition. tee data represent both "as found" and "as left" co	Model 812 Serial No. 0639 ID No. N/A With Microphone Model 2560 Serial No. 3155 With Preamplifier Model PRM828 Serial No. 1938	UND
PRECISION INTEGRATING AND LOGGING SOULLEVEL METER Model 812 Serial No. 0639 ID No. N/A With Microphone Model 2560 Serial No. 3155 With Preamplifier Model PRM828 Serial No. 3155 With Preamplifier Model PRM828 Serial No. 1938 Customer: Parsons Pasadena, CA 91124 P.O. No. Verbal/M. Sha was tested and met Larson Davis specifications at the points tested and as outlined in ANSI S1.4-1983 Type 1; IEC 651-1979 Type 1 on 02 JUN 2020 BY HAROLD LYNG Service Manage As received and as left condition: Within Specification. Re-calibration due on: 02 JUN 2021 Due Date Certified References* Mfg. Mfg. Type Serial No. Cal Date Due Date B&K 1051 1777523 30 SEP 2019 30 SEP 2020 B&K 1051 1777523 30 SEP 2019 30 SEP 2020 B&K 4226 1774068 17 MAR 2020 17 MAR 2020 B&K 4231 1770857 11 SEP 2019 11 SEP 2020 HP 34401A MY45023668 05 FEB 200 05 FEB 200 HP 3458A 2823A07179 24 JUL 201	RECISION INTEGRATING AND LOGGING SOUN LEVEL METER Model 812 Serial No. 0639 ID No. N/A With Microphone Model 2560 Serial No. 3155 With Preamplifier Model PRM828 Serial No. 1938 Customer: Parsons Pasadena, CA 91124 P.O. No. Verbal/M. Sharp was tested and met Larson Davis specifications at the points tested and as outlined in ANSI S1.4-1983 Type 1; IEC 651-1979 Type 1 on 02 JUN 2020 BY HAROLD LYNCH Service Manager As received and as left condition: Within Specification. Re-calibration due on: 02 JUN 2021 Due Date Manager rtified References* By HAROLD LYNCH Service Manager K 1051 1777523 30 SEP 2019 30 SEP 2020 K 1051 1777657 11 SEP 2019 11 SEP 2020 K 4226 1774068 17 MAR 2020 17 MAR 2021 K 4231 1770857 11 SEP 2019 11 SEP 2020 34401A MY45023668 05 FEB 2020 05 FEB 2021 3458A 2823A07179 24 JUL 2019 24 JUL 2020 Performed in Compliance with ANSI, NCSL Z-540-1, 1994 and ISO 17025, ISO 9001:2015 Certification NQA No. 11252 * *References are traceable to NIST (PRECISION INTEGRATING AND LOGGING SOULEVEL METER Model 812 Serial No. 0639 Model 812 ID No. N/A With Microphone Model 2560 Serial No. 3155 With Preamplifier Model PRM828 Serial No. 1938 Customer: Parsons P.O. No. Verbal/M. Sha was tested and met Larson Davis specifications at the points tested and as outlined in ANSI S1.4-1983 Type 1; IEC 651-1979 Type 1 On on 02 JUN 2020 BY HAROLD LYNG Service Manage As received and as left condition: Within Specification. Re-calibration due on: 02 JUN 2021 Evertified References* Mfg. Type Serial No. Serial No. 30 SEP 2019 Due Date 30 SEP 2019 B&K 1051 1777523 30 SEP 2019 30 SEP 202 B&K 2636 1423390 02 JAN 2020 02 JAN 202	CISION INTEGRATING AND LOGGING SOUN LEVEL METERTodel 812Serial No. 0639 ID No. N/AToth Microphone Model 2560Serial No. 3155 Serial No. 1938Toth Microphone Model PRM828Serial No. 1938austomer: Parsons Pasadena, CA 91124P.O. No. Verbal/M. Sharpwas tested and met Larson Davis specifications at the points tested and as outlined in ANSI S1.4-1983 Type 1; IEC 651-1979 Type 1on02 JUN 2020BY HAROLD LYNCH Service Manager As received and as left condition: Within Specification. Re-calibration due on: 02 JUN 2021References*TypeSerial No. Service Manager1051177752330 SEP 20192636142339002 JAN 20202636177406817 MAR 20204226177406817 MAR 20204231177085711 SEP 201934401AMY4502366805 FEB 202034401AMY4502366805 FEB 20203458A2823A0717924 JUL 201924 JUL 201924 JUL 2020Aformed in Compliance with ANSI, NCSL Z-540-1, 1994	PRECISION INTEGRATING AND LOGGING SOUNLEVEL METER Model 812 Serial No. 0639 ID No. N/A With Microphone Model 2560 Serial No. 3155 With Preamplifier Model PRM828 Serial No. 1938 Customer: Parsons Pasadena, CA 91124 P.O. No. Verbal/M. Sharp was tested and met Larson Davis specifications at the points tested and as outlined in ANSI S1.4-1983 Type 1; IEC 651-1979 Type 1 on 02 JUN 2020 BY HAROLD LYNCI Service Manager As received and as left condition: Within Specification. Re-calibration due on: 02 JUN 2021 Service Manager Certified References* Mfg. Due Date Mgk 1051 1777523 30 SEP 2019 30 SEP 2020 B&K 1051 17770857 11 SEP 2019 11 SEP 2020 B&K 4231 1770857 11 SEP 2019 11 SEP 2020 HP 34401A MY45023668 05 FEB 2020 05 FEB 2021 HP 34401A MY45023668 05 FEB 2020 05 FEB 2021 HP 34401A MY45023668 05 FEB 2020 05 FEB 2021 HP 34401A MY45023668 05 FEB 2020 05 FEB 2021 </th <th>PRECISION INTEGRATING AND LOGGING SOUN LEVEL METER Model 812 Model 812 Model 812 Model 812 Model 812 Model 2560 Serial No. 0639 ID No. N/A Serial No. 3155 Serial No. 3155 Serial No. 1938 Customer: Parsons Pasadena, CA 91124 P.O. No. Verbal/M. Sharp Vasa tested and met Larson Davis specifications at the points tested and as outlined in ANSI S1.4-1983 Type 1; IEC 651-1979 Type 1 Marked and as left condition: Within Specification. Re-calibration due on: 02 JUN 2021 Certified References* Mfg. Type Serial No. Cal Date Due Date Service Manager As received and as left condition: Within Specification. Re-calibration due on: 02 JUN 2021 Certified References* Mfg. Type Serial No. Cal Date Due Date Section 2 JUN 2020 Section 2 JAN 2020 Sectio</th> <th>RECISION INTEGRATING AND LOGGING SOUN LEVEL METER Model 812 Serial No. 0639 ID No. N/A Model 812 Serial No. 0135 With Microphone Model 2560 Serial No. 3155 With Preamplifier Model PRM828 Serial No. 1938 Customer: Parsons Pasadena, CA 91124 P.O. No. Verbal/M. Sharp was tested and met Larson Davis specifications at the points tested and as outlined in ANSI S1.4-1983 Type 1; IEC 651-1979 Type 1 on 02 JUN 2020 BY HAROLD LYNCH Service Manager As received and as left condition: Within Specification. Re-calibration due on: 02 JUN 2021 Due Date wtified References* Due Date Ex 1051 1777523 30 SEP 2019 30 SEP 2020 VEX 4226 1774068 17 MAR 2020 17 MAR 2021 EX 4231 1770857 11 SEP 2019 11 SEP 2020 VEX 4231 1770857 11 SEP 2019 14 JUL 2020 Performed in Compliance with ANSI, NCSL Z-540-1, 1994 and ISO 17025, ISO 9001:2015 Certification NQA No. 11252 * *References are traceable to NIST (National Institute of Standards and Technology). tect arepresent both "as found" and "as left" condition. tee data represent both "as found" and "as left" co</th> <th>Model 812 Serial No. 0639 ID No. N/A With Microphone Model 2560 Serial No. 3155 With Preamplifier Model PRM828 Serial No. 1938</th> <th>DUNE</th>	PRECISION INTEGRATING AND LOGGING SOUN LEVEL METER Model 812 Model 812 Model 812 Model 812 Model 812 Model 2560 Serial No. 0639 ID No. N/A Serial No. 3155 Serial No. 3155 Serial No. 1938 Customer: Parsons Pasadena, CA 91124 P.O. No. Verbal/M. Sharp Vasa tested and met Larson Davis specifications at the points tested and as outlined in ANSI S1.4-1983 Type 1; IEC 651-1979 Type 1 Marked and as left condition: Within Specification. Re-calibration due on: 02 JUN 2021 Certified References* Mfg. Type Serial No. Cal Date Due Date Service Manager As received and as left condition: Within Specification. Re-calibration due on: 02 JUN 2021 Certified References* Mfg. Type Serial No. Cal Date Due Date Section 2 JUN 2020 Section 2 JAN 2020 Sectio	RECISION INTEGRATING AND LOGGING SOUN LEVEL METER Model 812 Serial No. 0639 ID No. N/A Model 812 Serial No. 0135 With Microphone Model 2560 Serial No. 3155 With Preamplifier Model PRM828 Serial No. 1938 Customer: Parsons Pasadena, CA 91124 P.O. No. Verbal/M. Sharp was tested and met Larson Davis specifications at the points tested and as outlined in ANSI S1.4-1983 Type 1; IEC 651-1979 Type 1 on 02 JUN 2020 BY HAROLD LYNCH Service Manager As received and as left condition: Within Specification. Re-calibration due on: 02 JUN 2021 Due Date wtified References* Due Date Ex 1051 1777523 30 SEP 2019 30 SEP 2020 VEX 4226 1774068 17 MAR 2020 17 MAR 2021 EX 4231 1770857 11 SEP 2019 11 SEP 2020 VEX 4231 1770857 11 SEP 2019 14 JUL 2020 Performed in Compliance with ANSI, NCSL Z-540-1, 1994 and ISO 17025, ISO 9001:2015 Certification NQA No. 11252 * *References are traceable to NIST (National Institute of Standards and Technology). tect arepresent both "as found" and "as left" condition. tee data represent both "as found" and "as left" co	Model 812 Serial No. 0639 ID No. N/A With Microphone Model 2560 Serial No. 3155 With Preamplifier Model PRM828 Serial No. 1938	DUNE
LEVEL METER Model 812 Serial No. 0639 ID No. N/A With Microphone Model 2560 Serial No. 3155 With Preamplifier Model PRM828 Serial No. 1938 Customer: Parsons Pasadena, CA 91124 P.O. No. Verbal/M. Sha was tested and met Larson Davis specifications at the points tested and as outlined in ANSI S1.4-1983 Type 1; IEC 651-1979 Type 1 on 02 JUN 2020 BY HAROLD LYNG Service Manage As received and as left condition: Within Specification. Re-calibration due on: 02 JUN 2021 Certified References* Mfp. Type Serial No. Re-calibration due on: 02 JUN 2020 2 JAN 2020 02 JAN 2020 B&K 1051 1777523 30 SEP 2019 30 SEP 202 B&K 2636 1423390 02 JAN 2020 02 JAN 202 B&K 4261 1774068 17 MAR 2020 17 MAR 202 B&K 4231 1770857 11 SEP 2019 11 SEP 202 B&K 4231 1770857 11 SEP 2019 11 SEP 202 B&K 4231 1770857 11 SEP 2019 14 JUL 202 Performed in Compliance with ANSI, NCSL Z-5	LEVEL METER Model 812 Serial No. 0639 ID No. N/A With Microphone Model 2560 Serial No. 3155 With Preamplifier Model PRM828 Serial No. 1938 Customer: Parsons Pasadena, CA 91124 P.O. No. Verbal/M. Sharp was tested and met Larson Davis specifications at the points tested and as outlined in ANSI S1.4-1983 Type 1; IEC 651-1979 Type 1 on 02 JUN 2020 BY HAROLD LYNCH Service Manager As received and as left condition: Within Specification. Re-calibration due on: 02 JUN 2021 Pue Date rtified References* By Pue Date g Type Serial No. 1777523 30 SEP 2019 30 SEP 2020 K 1051 1777523 30 SEP 2019 30 SEP 2020 K 2636 1423390 02 JAN 2020 02 JAN 2021 K 4226 1774068 17 MAR 2020 17 MAR 2022 K 4231 1770857 1 SEP 2019 11 SEP 2020 34401A MY45023668 65 FEB 2020 05 FEB 2021 3458A 2823A07179 24 JUL 2019 24 JUL 2020 Performed in Compliance with ANSI, NCSL Z-540-1, 1994 and ISO 1	LEVEL METER Model 812 Serial No. 0639 ID No. N/A With Microphone Model 2560 Serial No. 3155 With Preamplifier Model PRM828 Serial No. 1938 Customer: Parsons Pasadena, CA 91124 P.O. No. Verbal/M. Sha was tested and met Larson Davis specifications at the points tested and as outlined in ANSI S1.4-1983 Type 1; IEC 651-1979 Type 1 on 02 JUN 2020 BY HAROLD LYNG Service Manage As received and as left condition: Within Specification. Re-calibration due on: 02 JUN 2021 Service Manage Certified References* Mfg. Type Mfg. Type Serial No. Mfg. Type Serial No. Mfg. Type Serial No. B&K 1051 1777523 30 SEP 2019 30 SEP 202 B&K 2636 1423390 02 JAN 2020 02 JAN 202	LEVEL METERIodel 812Serial No. 0639 ID No. N/ATith Microphone Model 2560Serial No. 3155 Serial No. 1938Tith Preamplifier Model PRM828Serial No. 1938ustomer: Parsons Pasadena, CA 91124P.O. No. Verbal/M. Sharpwas tested and met Larson Davis specifications at the points tested and as outlined in ANSI S1.4-1983 Type 1; IEC 651-1979 Type 1on02 JUN 2020BYHAROLD LYNCH Service Manager As received and as left condition: Within Specification. Re-calibration due on: 02 JUN 2021References*TypeSerial No. Service Manager 30 SEP 20192636142339002 JAN 20202636177406817 MAR 20202636177406817 MAR 20204231177085711 SEP 20194231177085711 SEP 201943401AMY4502366805 FEB 20213458A2823A0717924 JUL 2019atom compliance with ANSI, NCSL Z-540-1, 1994	LEVEL METER Model 812 Serial No. 0639 ID No. N/A With Microphone Model 2560 Serial No. 3155 With Preamplifier Model PRM828 Serial No. 1938 Customer: Parsons Pasadena, CA 91124 P.O. No. Verbal/M. Sharp was tested and met Larson Davis specifications at the points tested and as outlined in ANSI S1.4-1983 Type 1; IEC 651-1979 Type 1 on 02 JUN 2020 BY HAROLD LYNCI Service Manager As received and as left condition: Within Specification. Re-calibration due on: 02 JUN 2021 Due Date Certified References* Mfg. Type Mfg. Type Serial No. 1774068 Date B&K 226 1774068 17 MAR 2020 B&K 4231 1770857 11 SEP 2019 11 SEP 2020 HP 34401A MY45023668 05 FEB 2020 05 FEB 2021 HP 34401A MY45023668 05 FEB 2020 05 FEB 2021 HP 34401A MY45023668 05 FEB 2020 05 FEB 2021 HP 34401A MY45023668 05 FEB 2020 05 FEB 2021 HP 34401A MY45023668 05 FEB 2020 05 FEB 2021 H	LEVEL METER Model 812 Serial No. 0639 ID No. N/A With Microphone Model 2560 Serial No. 3155 With Preamplifier Model PRM828 Serial No. 1938 Customer: Parsons Pasadena, CA 91124 P.O. No. Verbal/M. Sharp was tested and met Larson Davis specifications at the points tested and as outlined in ANSI S1.4-1983 Type 1; IEC 651-1979 Type 1 On 02 JUN 2020 BY HAROLD LYNCH Service Manager As received and as left condition: Within Specification. Re-calibration due on: 02 JUN 2021 Certified References* Mfg. Type Serial No. Cal Date Mgg 1777523 30 SEP 2019 30 SEP 2020 3&K 1051 3&K 1051 1777523 30 SEP 2019 3&K 2636 1423390 02 JAN 2020 3&K 2131 170857 11 SEP 2019 11 SEP 2019 11 SEP 2020 B 3458A 2823A07179 24 JUL 2019 24 JUL 2020 Performed in Compliance with ANSI, NCSL Z-540-1, 1994 and ISO 17025, ISO 9001:2015	LEVEL METER Model 812 Serial No. 0639 ID No. N/A With Microphone Model 2560 Serial No. 3155 With Preamplifier Model PRM828 Serial No. 1938 Customer: Parsons Pasadena, CA 91124 P.O. No. Verbal/M. Sharp Was tested and met Larson Davis specifications at the points tested and as outlined in ANSI S1.4-1983 Type 1; IEC 651-1979 Type 1 On 02 JUN 2020 BY HAROLD LYNCH Service Manager As received and as left condition: Within Specification. Re-calibration due on: 02 JUN 2021 Triffied References* Eg. Type Serial No. Cal Date Due Date Due Date CK 1051 1077523 30 SEP 2019 30 SEP 2020 02 JAN 2021 KK 4226 1770857 11 SEP 2019 CK 1051 1077523 30 SEP 2019 30 SEP 2020 02 JAN 2021 KK 4226 1770857 11 SEP 2019 CK 1051 34401A MY45023668 05 FEB 2021 CFordmed in Co	Model 812 Serial No. 0639 Model 812 ID No. N/A With Microphone Model 2560 Serial No. 3155 With Preamplifier Model PRM828 Serial No. 1938	
Model 812 Serial No. 0639 ID No. N/A With Microphone Model 2560 Serial No. 3155 With Preamplifier Model PRM828 Serial No. 1938 Customer: Parsons Pasadena, CA 91124 P.O. No. Verbal/M. Sha was tested and met Larson Davis specifications at the points tested and as outlined in ANSI S1.4-1983 Type 1; IEC 651-1979 Type 1 on 02 JUN 2020 BY HAROLD LYNO Service Manage As received and as left condition: Within Specification. Re-calibration due on: 02 JUN 2021 Due Date Certified References* Mfg. Type Mfg. Type Serial No. Service Manage B&K 1051 1777523 B&K 2636 1423390 02 JAN 2020 B&K 2636 1423390 02 JAN 2020 02 JAN 20 B&K 4231 1770857 11 SEP 2019 11 SEP 2019 HP 34401A MY45023668 05 FEB 2020 05 FEB 20 HP 3458A 2823A07179 24 JUL 2019 24 JUL 202 Performed in Compliance with ANSI, NCSL Z-540-1, 1994 and ISO 17025, ISO 9001:2015 Certification NQA No. 11252	Model 812 Serial No. 0639 ID No. N/A With Microphone Model 2560 Serial No. 3155 With Preamplifier Model PRM828 Serial No. 1938 Customer: Parsons Pasadena, CA 91124 P.O. No. Verbal/M. Sharp was tested and met Larson Davis specifications at the points tested and as outlined in ANSI S1.4-1983 Type 1; IEC 651-1979 Type 1 on 02 JUN 2020 BY HAROLD LYNCH Service Manager As received and as left condition: Within Specification. Re-calibration due on: 02 JUN 2021 Service Manager trified References* Due Date g Type Serial No. 1777523 30 SEP 2019 30 SEP 2020 K 1051 1777523 30 SEP 2019 30 SEP 2020 K 4236 1774068 17 MAR 2020 17 MAR 2021 K 4231 1770857 11 SEP 2019 11 SEP 2020 34401A MY45023668 05 FEB 2020 05 FEB 2021 3458A 2823A07179 24 JUL 2019 24 JUL 2020 Performed in Compliance with ANSI, NCSL Z-540-1, 1994 and ISO 17025, ISO 9001:2015 Certification NQA No. 11252 * *References are traceable to NIST (National Institute of Standards and Technology). te: For calibration data see enclosed pages.	Model 812 Serial No. 0639 ID No. N/A With Microphone Model 2560 Serial No. 3155 With Preamplifier Model PRM828 Serial No. 1938 Customer: Parsons Pasadena, CA 91124 P.O. No. Verbal/M. Sha was tested and met Larson Davis specifications at the points tested and as outlined in ANSI S1.4-1983 Type 1; IEC 651-1979 Type 1 on 02 JUN 2020 BY As received and as left condition: Within Specification. Re-calibration due on: 02 JUN 2021 Certified References* Mfg. Type Mfg. Type Serial No. Cal Date Due Date 30 SEP 2019 30 SEP 2019 B&K 1051 1777523 30 SEP 2019 30 SEP 202 B&K 2636 1423390 02 JAN 2020 02 JAN 202	Indel812Serial No. 0639 ID No. N/AWith Microphone Model 2560Serial No. 3155With Preamplifier Model PRM828Serial No. 1938Instomer: Parsons Pasadena, CA 91124P.O. No. Verbal/M. SharpWas tested and met Larson Davis specifications at the points tested and as outlined in ANSI S1.4-1983 Type 1; IEC 651-1979 Type 1On02 JUN 2020BYHAROLD LYNCH Service Manager As received and as left condition: Within Specification. Re-calibration due on: 02 JUN 2021References*TypeSerial No.Cal DateDue Date 10511051177752330 SEP 201930 SEP 20202636142339002 JAN 202017 MAR 20214226177406817085711 SEP 201911 SEP 201911 SEP 202034401AMY4502366805 FEB 202005 FEB 20213458A2823A0717924 JUL 201924 JUL 2020vertormed in Compliance with ANSI, NCSL Z-540-1, 1994	Model 812 Serial No. 0639 ID No. N/A With Microphone Model 2560 Serial No. 3155 With Preamplifier Model PRM828 Serial No. 1938 Customer: Parsons Pasadena, CA 91124 P.O. No. Verbal/M. Sharp was tested and met Larson Davis specifications at the points tested and as outlined in ANSI S1.4-1983 Type 1; IEC 651-1979 Type 1 on 02 JUN 2020 BY HAROLD LYNCH Service Manager As received and as left condition: Within Specification. Re-calibration due on: 02 JUN 2021 Due Date Certified References* Mfg. Mfg. 1051 Type Serial No. 20 JAN 2020 Due Date B&K 1051 1777523 30 SEP 2019 30 SEP 2020 B&K 226 1774068 17 MAR 2020 17 MAR 202 B&K 4226 1774068 17 MAR 2020 17 MAR 202 B&K 4231 1770857 11 SEP 2019 11 SEP 2020 HP 34401A MY45023668 05 FEB 2020 05 FEB 2021 HP 34401A MY45023668 05 FEB 2020 05 FEB 2021 HP 3458A 2823A07179 24 JUL 2019 24 JUL 2020 Performed in Compliance with ANSI, NCSL Z-540-1, 1994 and ISO 17025, ISO 9001:2015 </th <th>Model 812 Serial No. 0639 ID No. N/A With Microphone Model 2560 Serial No. 3155 With Preamplifier Model PRM828 Serial No. 1938 Customer: Parsons Pasadena, CA 91124 P.O. No. Verbal/M. Sharp was tested and met Larson Davis specifications at the points tested and as outlined in ANSI S1.4-1983 Type 1; IEC 651-1979 Type 1 on 02 JUN 2020 BY HAROLD LYNCH Service Manager As received and as left condition: Within Specification. Re-calibration due on: 02 JUN 2021 Due Date Certified References* Mfg. Mfg. Type Serial No. Service Manager S&K 1051 1777523 30 SEP 2019 30 SEP 2020 3&K 2636 1423390 02 JAN 2020 02 JAN 2021 3&K 4231 1770857 11 SEP 2019 11 SEP 2020 3&K 4231 1770857 11 SEP 2019 11 SEP 2020 IP 34401A MY45023668 65 FEB 2020 05 FEB 2021 IP 3458A 2823A07179 24 JUL 2019 24 JUL 2020 Performed in Compliance with ANSI, NCSL Z-540-1, 1994 and ISO 17025, ISO 9001:2015 Certification NQA No. 11252 *References are traceable to NIST (National Institue of Standards and Technology). <t< th=""><th>Model 812 Serial No. 0639 ID No. N/A With Microphone Model 2560 Serial No. 3155 With Preamplifier Model PRM828 Serial No. 1938 Customer: Parsons Pasadena, CA 91124 P.O. No. Verbal/M. Sharp was tested and met Larson Davis specifications at the points tested and as outlined in ANSI S1.4-1983 Type 1; IEC 651-1979 Type 1 on 02 JUN 2020 BY HAROLD LYNCH Service Manager As received and as left condition: Within Specification. Re-calibration due on: 02 JUN 2021 wrified References* Due Date fg. Type Serial No. Errified References* fg. Type Serial No. 2019 O SEP 2019 30 SEP 2020 eX 4236 1777523 30 SEP 2019 30 SEP 2020 Due Date eX 4236 1774068 17 MAR 2020 17 MAR 2021 17 MAR 2021 eX 4231 1770857 11 SEP 2019 34401A 11 SEP 2019 11 SEP 2020 11 SEP 2020 24 JUL 2019 24 JUL 2019 24 JUL 2020 Performed in Compliance with ANSI, NCSL Z-540-1, 1994 and ISO 17025, ISO 9001:2015 Certification NQA No. 11252 *References are traceable to NIST (National Institute of Standards and Technology). wte: For calibration data see enclosed pages. e data represent both "as found" and "as left" condition. e data represent both "as found" and "as left" condition. ference Test Proced</th><th>Model812Serial No. 0639ID No. N/AWith Microphone Model 2560With Preamplifier Model PRM828Serial No. 1938</th><th></th></t<></th>	Model 812 Serial No. 0639 ID No. N/A With Microphone Model 2560 Serial No. 3155 With Preamplifier Model PRM828 Serial No. 1938 Customer: Parsons Pasadena, CA 91124 P.O. No. Verbal/M. Sharp was tested and met Larson Davis specifications at the points tested and as outlined in ANSI S1.4-1983 Type 1; IEC 651-1979 Type 1 on 02 JUN 2020 BY HAROLD LYNCH Service Manager As received and as left condition: Within Specification. Re-calibration due on: 02 JUN 2021 Due Date Certified References* Mfg. Mfg. Type Serial No. Service Manager S&K 1051 1777523 30 SEP 2019 30 SEP 2020 3&K 2636 1423390 02 JAN 2020 02 JAN 2021 3&K 4231 1770857 11 SEP 2019 11 SEP 2020 3&K 4231 1770857 11 SEP 2019 11 SEP 2020 IP 34401A MY45023668 65 FEB 2020 05 FEB 2021 IP 3458A 2823A07179 24 JUL 2019 24 JUL 2020 Performed in Compliance with ANSI, NCSL Z-540-1, 1994 and ISO 17025, ISO 9001:2015 Certification NQA No. 11252 *References are traceable to NIST (National Institue of Standards and Technology). <t< th=""><th>Model 812 Serial No. 0639 ID No. N/A With Microphone Model 2560 Serial No. 3155 With Preamplifier Model PRM828 Serial No. 1938 Customer: Parsons Pasadena, CA 91124 P.O. No. Verbal/M. Sharp was tested and met Larson Davis specifications at the points tested and as outlined in ANSI S1.4-1983 Type 1; IEC 651-1979 Type 1 on 02 JUN 2020 BY HAROLD LYNCH Service Manager As received and as left condition: Within Specification. Re-calibration due on: 02 JUN 2021 wrified References* Due Date fg. Type Serial No. Errified References* fg. Type Serial No. 2019 O SEP 2019 30 SEP 2020 eX 4236 1777523 30 SEP 2019 30 SEP 2020 Due Date eX 4236 1774068 17 MAR 2020 17 MAR 2021 17 MAR 2021 eX 4231 1770857 11 SEP 2019 34401A 11 SEP 2019 11 SEP 2020 11 SEP 2020 24 JUL 2019 24 JUL 2019 24 JUL 2020 Performed in Compliance with ANSI, NCSL Z-540-1, 1994 and ISO 17025, ISO 9001:2015 Certification NQA No. 11252 *References are traceable to NIST (National Institute of Standards and Technology). wte: For calibration data see enclosed pages. e data represent both "as found" and "as left" condition. e data represent both "as found" and "as left" condition. ference Test Proced</th><th>Model812Serial No. 0639ID No. N/AWith Microphone Model 2560With Preamplifier Model PRM828Serial No. 1938</th><th></th></t<>	Model 812 Serial No. 0639 ID No. N/A With Microphone Model 2560 Serial No. 3155 With Preamplifier Model PRM828 Serial No. 1938 Customer: Parsons Pasadena, CA 91124 P.O. No. Verbal/M. Sharp was tested and met Larson Davis specifications at the points tested and as outlined in ANSI S1.4-1983 Type 1; IEC 651-1979 Type 1 on 02 JUN 2020 BY HAROLD LYNCH Service Manager As received and as left condition: Within Specification. Re-calibration due on: 02 JUN 2021 wrified References* Due Date fg. Type Serial No. Errified References* fg. Type Serial No. 2019 O SEP 2019 30 SEP 2020 eX 4236 1777523 30 SEP 2019 30 SEP 2020 Due Date eX 4236 1774068 17 MAR 2020 17 MAR 2021 17 MAR 2021 eX 4231 1770857 11 SEP 2019 34401A 11 SEP 2019 11 SEP 2020 11 SEP 2020 24 JUL 2019 24 JUL 2019 24 JUL 2020 Performed in Compliance with ANSI, NCSL Z-540-1, 1994 and ISO 17025, ISO 9001:2015 Certification NQA No. 11252 *References are traceable to NIST (National Institute of Standards and Technology). wte: For calibration data see enclosed pages. e data represent both "as found" and "as left" condition. e data represent both "as found" and "as left" condition. ference Test Proced	Model812Serial No. 0639ID No. N/AWith Microphone Model 2560With Preamplifier Model PRM828Serial No. 1938	
ID No. N/A With Microphone Model 2560 Serial No. 3155 With Preamplifier Model PRM828 Serial No. 1938 Customer: Parsons Pasadena, CA 91124 P.O. No. Verbal/M. Sha was tested and met Larson Davis specifications at the points tested and as outlined in ANSI S1.4-1983 Type 1; IEC 651-1979 Type 1 on 02 JUN 2020 BY HAROLD LYNC Service Manage As received and as left condition: Within Specification. Re-calibration due on: 02 JUN 2021 Certified References* Mfg. Type Serial No. Cal Date Due Date B&K 1051 1777523 30 SEP 2019 30 SEP 202 B&K 2636 1423390 02 JAN 2020 02 JAN 202 B&K 4226 1774068 17 MAR 2020 17 MAR 202 B&K 4231 1770857 11 SEP 2019 11 SEP 202 HP 34401A MY45023668 05 FEB 202 05 FEB 202 HP 3458A 2823A07179 24 JUL 2019 24 JUL 2019 Performed in Compliance with ANSI, NCSL Z-540-1, 1994 and ISO 17025, ISO 9001:2015 Certification NQA No. 11252	ID No. N/A With Microphone Model 2560 With Preamplifier Model PRM828 Customer: Parsons Pasadena, CA 91124 was tested and met Larson Davis specifications at the points tested and as outlined in ANSI S1.4-1983 Type 1; IEC 651-1979 Type 1 on 02 JUN 2020 BY HAROLD LYNCH Service Manager As received and as left condition: Within Specification. Re-calibration due on: 02 JUN 2021 rtified References* g. <u>Type</u> <u>Serial No.</u> <u>Cal Date</u> <u>Due Date</u> K 1051 1777523 30 SEP 2019 30 SEP 2020 K 2636 1423390 02 JAN 2020 02 JAN 2021 K 4226 1774068 17 MAR 2020 17 MAR 2022 K 4231 1770857 11 SEP 2019 11 SEP 2020 34401A MY45023668 05 FEB 2020 05 FEB 2021 3448A 2823A07179 24 JUL 2019 24 JUL 2020 Performed in Compliance with ANSI, NCSL Z-540-1, 1994 and ISO 17025, ISO 9001:2015 Certification NQA No. 11252 "References are traceable to NIST (National Institute of Standards and Technology). te: For calibration data see enclosed pages. e data represent both "as found" and "as left" condition.	ID No. N/A With Microphone Model 2560 Serial No. 3155 With Preamplifier Model PRM828 Serial No. 1938 Customer: Parsons Pasadena, CA 91124 P.O. No. Verbal/M. Sha was tested and met Larson Davis specifications at the points tested and as outlined in ANSI S1.4-1983 Type 1; IEC 651-1979 Type 1 on 02 JUN 2020 BY HAROLD LYNG Service Manage As received and as left condition: Within Specification. Re-calibration due on: 02 JUN 2021 Certified References* <u>Mfg. Type Serial No. Cal Date Due Date</u> B&K 1051 1777523 30 SEP 2019 30 SEP 202 B&K 2636 1423390 02 JAN 2020 02 JAN 202	ID No. N/AWith Microphone Model 2560Serial No. 3155With Preamplifier Model PRM828Serial No. 1938Pasadena, CA 91124P.O. No. Verbal/M. SharpWas tested and met Larson Davis specifications at the points tested and as outlined in ANSI S1.4-1983 Type 1; IEC 651-1979 Type 1On02 JUN 2020BYHAROLD LYNCH Service ManagerAs received and as left condition: Within Specification. Re-calibration due on: 02 JUN 2021Due DateReferences*Due DateTypeSerial No. Serial No.Cal DateDue Date1051177752330 SEP 20192636142339002 JAN 20202636142339002 JAN 20202636142339002 JAN 20204226177406817 MAR 20204231177085711 SEP 20194231177085711 SEP 201934401AMY4502366805 FEB 202034401AMY4502366805 FEB 20203458A2823A0717924 JUL 201924 JUL 201924 JUL 2020vertormed in Compliance with ANSI, NCSL Z-540-1, 1994	ID No. N/A With Microphone Model 2560 Serial No. 3155 With Preamplifier Model PRM828 Serial No. 1938 Customer: Parsons Pasadena, CA 91124 P.O. No. Verbal/M. Sharp was tested and met Larson Davis specifications at the points tested and as outlined in ANSI S1.4-1983 Type 1; IEC 651-1979 Type 1 on 02 JUN 2020 BY HAROLD LYNCE Service Manager As received and as left condition: Within Specification. Re-calibration due on: 02 JUN 2021 Certified References* <u>Mfg. Type Serial No. Cal Date Due Date</u> B&K 1051 1777523 30 SEP 2019 30 SEP 2020 B&K 2636 1423390 02 JAN 2020 02 JAN 2021 B&K 4226 1774068 17 MAR 2020 17 MAR 202 B&K 4231 1770857 11 SEP 2019 11 SEP 2020 HP 34401A MY45023668 05 FEB 2020 05 FEB 2021 HP 3458A 2823A07179 24 JUL 2019 24 JUL 2020 Performed in Compliance with ANSI, NCSL Z-540-1, 1994 and ISO 17025, ISO 9001:2015 Certification NQA No. 11252 *References are traceable to NIST (National Institute of Standards and Technology). Note: For calibration data see enclosed pages.	ID No. N/A With Microphone Model 2560 With Preamplifier Model PRM828 Customer: Parsons Pasadena, CA 91124 Was tested and met Larson Davis specifications at the points tested and as outlined in ANSI S1.4-1983 Type 1; IEC 651-1979 Type 1 on 02 JUN 2020 BY HAROLD LYNCH Service Manager As received and as left condition: Within Specification. Re-calibration due on: 02 JUN 2021 Certified References* Mfg. Type Serial No. Cal Date Due Date 3&K 1051 1777523 30 SEP 2019 30 SEP 2020 3&K 2636 1423390 02 JAN 2020 02 JAN 2021 3&K 4226 1774068 17 MAR 2020 17 MAR 2021 3&K 4231 1770857 11 SEP 2019 11 SEP 2020 IP 34401A MY45023668 05 FEB 2020 05 FEB 2021 IP 3458A 2823A07179 24 JUL 2019 24 JUL 2020 Performed in Compliance with ANSI, NCSL Z-540-1, 1994 and ISO 17025, ISO 9001:2015 Certification NQA No. 11252 *References are traceable to NIST (National Institute of Standards and Technology). Note: For calibration data see enclosed pages. Che data represent both "as found" and "as left" condition.	ID No. N/A With Microphone Model 2560 With Preamplifier Model PRM828 Customer: Parsons Pasadena, CA 91124 Was tested and met Larson Davis specifications at the points tested and as outlined in ANSI S1.4-1983 Type 1; IEC 651-1979 Type 1 on 02 JUN 2020 BY HAROLD LYNCH Service Manager As received and as left condition: Within Specification. Re-calibration due on: 02 JUN 2021 Prtified References* fg. Type Serial No. Re-calibration due on: 02 JUN 2021 Prtified References* fg. Type Serial No. K 2636 1423390 02 JAN 2020 02 JAN 2020 EX 2636 1423390 02 JAN 2020 02 JAN 2021 EX 4226 1774068 17 MAR 2020 17 MAR 2021 EX 4226 1774068 17 MAR 2020 17 MAR 2021 EX 4231 1770857 11 SEP 2019 11 SEP 2020 Performed in Compliance with ANSI, NCSL Z-540-1, 1994 and ISO 17025, ISO 9001:2015 Certification NQA No. 11252 *References are traceable to NIST (National Institute of Standards and Technology). the: For calibration data see enclosed pages. te data represent both "as found" and "as left" condition.	ID No. N/AWith Microphone Model 2560Serial No. 3155With Preamplifier Model PRM828Serial No. 1938	
ID No. N/A With Microphone Model 2560 Serial No. 3155 With Preamplifier Model PRM828 Serial No. 1938 Customer: Parsons Pasadena, CA 91124 P.O. No. Verbal/M. Sha was tested and met Larson Davis specifications at the points tested and as outlined in ANSI S1.4-1983 Type 1; IEC 651-1979 Type 1 on 02 JUN 2020 BY HAROLD LYNC Service Manage As received and as left condition: Within Specification. Re-calibration due on: 02 JUN 2021 Certified References* Mfg. Type Serial No. Cal Date Due Date B&K 1051 1777523 30 SEP 2019 30 SEP 202 B&K 2636 1423390 02 JAN 2020 02 JAN 202 B&K 4226 1774068 17 MAR 2020 17 MAR 202 B&K 4231 1770857 11 SEP 2019 11 SEP 202 HP 34401A MY45023668 05 FEB 202 05 FEB 202 HP 3458A 2823A07179 24 JUL 2019 24 JUL 2019 Performed in Compliance with ANSI, NCSL Z-540-1, 1994 and ISO 17025, ISO 9001:2015 Certification NQA No. 11252	ID No. N/A With Microphone Model 2560 With Preamplifier Model PRM828 Customer: Parsons Pasadena, CA 91124 was tested and met Larson Davis specifications at the points tested and as outlined in ANSI S1.4-1983 Type 1; IEC 651-1979 Type 1 on 02 JUN 2020 BY HAROLD LYNCH Service Manager As received and as left condition: Within Specification. Re-calibration due on: 02 JUN 2021 rtified References* g. <u>Type</u> <u>Serial No.</u> <u>Cal Date</u> <u>Due Date</u> K 1051 1777523 30 SEP 2019 30 SEP 2020 K 2636 1423390 02 JAN 2020 02 JAN 2021 K 4226 1774068 17 MAR 2020 17 MAR 2022 K 4231 1770857 11 SEP 2019 11 SEP 2020 34401A MY45023668 05 FEB 2020 05 FEB 2021 3448A 2823A07179 24 JUL 2019 24 JUL 2020 Performed in Compliance with ANSI, NCSL Z-540-1, 1994 and ISO 17025, ISO 9001:2015 Certification NQA No. 11252 "References are traceable to NIST (National Institute of Standards and Technology). te: For calibration data see enclosed pages. e data represent both "as found" and "as left" condition.	ID No. N/A With Microphone Model 2560 Serial No. 3155 With Preamplifier Model PRM828 Serial No. 1938 Customer: Parsons Pasadena, CA 91124 P.O. No. Verbal/M. Sha was tested and met Larson Davis specifications at the points tested and as outlined in ANSI S1.4-1983 Type 1; IEC 651-1979 Type 1 on 02 JUN 2020 BY HAROLD LYNG Service Manage As received and as left condition: Within Specification. Re-calibration due on: 02 JUN 2021 Certified References* <u>Mfg. Type Serial No. Cal Date Due Date</u> B&K 1051 1777523 30 SEP 2019 30 SEP 202 B&K 2636 1423390 02 JAN 2020 02 JAN 202	ID No. N/AWith Microphone Model 2560Serial No. 3155With Preamplifier Model PRM828Serial No. 1938Pasadena, CA 91124P.O. No. Verbal/M. SharpWas tested and met Larson Davis specifications at the points tested and as outlined in ANSI S1.4-1983 Type 1; IEC 651-1979 Type 1On02 JUN 2020BYHAROLD LYNCH Service ManagerAs received and as left condition: Within Specification. Re-calibration due on: 02 JUN 2021Due DateReferences*Due DateTypeSerial No. Serial No.Cal DateDue Date1051177752330 SEP 20192636142339002 JAN 20202636142339002 JAN 20202636142339002 JAN 20204226177406817 MAR 20204231177085711 SEP 20194231177085711 SEP 201934401AMY4502366805 FEB 202034401AMY4502366805 FEB 20203458A2823A0717924 JUL 201924 JUL 201924 JUL 2020vertormed in Compliance with ANSI, NCSL Z-540-1, 1994	ID No. N/A With Microphone Model 2560 Serial No. 3155 With Preamplifier Model PRM828 Serial No. 1938 Customer: Parsons Pasadena, CA 91124 P.O. No. Verbal/M. Sharp was tested and met Larson Davis specifications at the points tested and as outlined in ANSI S1.4-1983 Type 1; IEC 651-1979 Type 1 on 02 JUN 2020 BY HAROLD LYNCE Service Manager As received and as left condition: Within Specification. Re-calibration due on: 02 JUN 2021 Certified References* <u>Mfg.</u> Type Serial No. Re-calibration due on: 02 JUN 2021 Certified References* <u>Mfg.</u> Type Serial No. Re-calibration 02 JUN 2020 02 JAN 2020 B&K 2636 1423390 02 JAN 2020 02 JAN 2021 B&K 4226 1774068 17 MAR 2020 17 MAR 202 B&K 4231 1770857 11 SEP 2019 11 SEP 2020 HP 34401A MY45023668 05 FEB 2020 05 FEB 2021 HP 34401A MY45023668 05 FEB 2020 05 FEB 2021 HP 3458A 2823A07179 24 JUL 2019 24 JUL 2020 Performed in Compliance with ANSI, NCSL Z-540-1, 1994 and ISO 17025, ISO 9001:2015 Certification NQA No. 11252 *References are traceable to NIST (National Institute of Standards and Technology). Note: For calibration data see enclosed pages.	ID No. N/A With Microphone Model 2560 With Preamplifier Model PRM828 Customer: Parsons Pasadena, CA 91124 Was tested and met Larson Davis specifications at the points tested and as outlined in ANSI S1.4-1983 Type 1; IEC 651-1979 Type 1 on 02 JUN 2020 BY HAROLD LYNCH Service Manager As received and as left condition: Within Specification. Re-calibration due on: 02 JUN 2021 Certified References* Mfg. Type Serial No. Cal Date Due Date 3&K 1051 1777523 30 SEP 2019 30 SEP 2020 3&K 2636 1423390 02 JAN 2020 02 JAN 2021 3&K 4226 1774068 17 MAR 2020 17 MAR 2021 3&K 4231 1770857 11 SEP 2019 11 SEP 2020 IP 34401A MY45023668 05 FEB 2020 05 FEB 2021 IP 3458A 2823A07179 24 JUL 2019 24 JUL 2020 Performed in Compliance with ANSI, NCSL Z-540-1, 1994 and ISO 17025, ISO 9001:2015 Certification NQA No. 11252 *References are traceable to NIST (National Institute of Standards and Technology). Note: For calibration data see enclosed pages. Che data represent both "as found" and "as left" condition.	ID No. N/A With Microphone Model 2560 With Preamplifier Model PRM828 Customer: Parsons Pasadena, CA 91124 Was tested and met Larson Davis specifications at the points tested and as outlined in ANSI S1.4-1983 Type 1; IEC 651-1979 Type 1 on 02 JUN 2020 BY HAROLD LYNCH Service Manager As received and as left condition: Within Specification. Re-calibration due on: 02 JUN 2021 Prtified References* fg. Type Serial No. Re-calibration due on: 02 JUN 2021 Prtified References* fg. Type Serial No. K 2636 1423390 02 JAN 2020 02 JAN 2020 EX 2636 1423390 02 JAN 2020 02 JAN 2021 EX 4226 1774068 17 MAR 2020 17 MAR 2021 EX 4226 1774068 17 MAR 2020 17 MAR 2021 EX 4231 1770857 11 SEP 2019 11 SEP 2020 Performed in Compliance with ANSI, NCSL Z-540-1, 1994 and ISO 17025, ISO 9001:2015 Certification NQA No. 11252 *References are traceable to NIST (National Institute of Standards and Technology). the: For calibration data see enclosed pages. te data represent both "as found" and "as left" condition.	ID No. N/AWith Microphone Model 2560Serial No. 3155With Preamplifier Model PRM828Serial No. 1938	
With Preamplifier Model PRM828 Serial No. 1938 Customer: Parsons Pasadena, CA 91124 P.O. No. Verbal/M. Sha was tested and met Larson Davis specifications at the points tested and as outlined in ANSI S1.4-1983 Type 1; IEC 651-1979 Type 1 on 02 JUN 2020 BY HAROLD LYNG Service Manage As received and as left condition: Within Specification. Re-calibration due on: 02 JUN 2021 Due Date Mfg. Type Serial No. Cal Date Due Date B&K 1051 1777523 30 SEP 2019 30 SEP 2020 B&K 2636 1423390 02 JAN 2020 02 JAN 2020 B&K 4226 1774068 17 MAR 2020 17 MAR 2020 B&K 4231 1770857 11 SEP 2019 11 SEP 2020 HP 34401A MY45023668 05 FEB 2020 05 FEB 202 HP 3458A 2823A07179 24 JUL 2019 24 JUL 202 Performed in Compliance with ANSI, NCSL Z-540-1, 1994 and ISO 17025, ISO 9001:2015 Certification NQA No. 11252	With Preamplifier Model PRM828 Serial No. 1938 Customer: Parsons Pasadena, CA 91124 P.O. No. Verbal/M. Sharp was tested and met Larson Davis specifications at the points tested and as outlined in ANSI S1.4-1983 Type 1; IEC 651-1979 Type 1 on 02 JUN 2020 BY HAROLD LYNCH Service Manager As received and as left condition: Within Specification. Re-calibration due on: 02 JUN 2021 rtified References* Due Date g. Type Serial No. Re-calibration due on: 02 JUN 2020 Due Date K 1051 1777523 30 SEP 2019 30 SEP 2020 K 2636 1423390 02 JAN 2020 02 JAN 2021 K 4226 1774068 17 MAR 2020 17 MAR 2022 K 4231 1770857 11 SEP 2019 11 SEP 2020 Stata 2823A07179 24 JUL 2019 24 JUL 2020 Performed in Compliance with ANSI, NCSL Z-540-1, 1994 and ISO 17025, ISO 9001:2015 Certification NQA No. 11252 *References are traceable to NIST (National Institute of Standards and Technology). te: For calibration data see enclosed pages. e data represent both "as found" and "as left" condition. ference Test Procedure: ACCT Procedure 812-820 Version 3.5.1. <td>With Preamplifier Model PRM828 Serial No. 1938 Customer: Parsons Pasadena, CA 91124 P.O. No. Verbal/M. Sha was tested and met Larson Davis specifications at the points tested and as outlined in ANSI S1.4-1983 Type 1; IEC 651-1979 Type 1 On 02 JUN 2020 BY HAROLD LYNG Service Manage As received and as left condition: Within Specification. Re-calibration due on: 02 JUN 2021 Service Manage Certified References* Mfg. Type Serial No. Cal Date Due Date B&K 1051 1777523 30 SEP 2019 30 SEP 202 30 SEP 2019 30 SEP 202</td> <td>Type Serial No. 1938 References* Type Serial No. 1938 Type Serial No. Verbal/M. Sharp References* Type Serial No. 1938 1051 1777523 30 SEP 2019 30 SEP 2020 2636 1423390 02 JAN 2020 100 SEP 2020 2636 1423390 02 JAN 2020 100 SEP 2020 2636 1423390 02 JAN 2020 100 SEP 2020 2636 1423390 02 JAN 2020 107 MAR 2021 4226 1774068 17 MAR 2020 17 MAR 2021 4231 1770857 11 SEP 2019 11 SEP 2020 34401A MY45023668 05 FEB 2020 05 FEB 2021 3458A 2823A07179 24 JUL 2019 24 JUL 2020 vertored in Compliance with ANSI, NCSL Z-540-1, 1994 100 Sep 2020 100 Sep 2020</td> <td>With Preamplifier Model PRM828 Serial No. 1938 Customer: Parsons Pasadena, CA 91124 P.O. No. Verbal/M. Sharp was tested and met Larson Davis specifications at the points tested and as outlined in ANSI S1.4-1983 Type 1; IEC 651-1979 Type 1 on 02 JUN 2020 BY HAROLD LYNCI Service Manager As received and as left condition: Within Specification. Re-calibration due on: 02 JUN 2021 Due Date Octrified References* Due Date Due Date Mfg. Type Serial No. Cal Date Due Date B&K 1051 1777523 30 SEP 2019 30 SEP 2020 B&K 2636 1423390 02 JAN 2020 02 JAN 2021 B&K 4226 1774068 17 MAR 2020 17 MAR 202 B&K 4231 1770857 11 SEP 2019 11 SEP 2020 HP 34401A MY45023668 05 FEB 2020 05 FEB 2021 HP 3458A 2823A07179 24 JUL 2019 24 JUL 2020 Performed in Compliance with ANSI, NCSL Z-540-1, 1994 and ISO 17025, ISO 9001:2015 Certification NQA No. 11252 *References are traceable to NIST (National Institute of Standards and Technology). Note: For calibration data see enclosed pages.</td> <td>With Preamplifier Model PRM828 Serial No. 1938 Customer: Parsons Pasadena, CA 91124 P.O. No. Verbal/M. Sharp was tested and met Larson Davis specifications at the points tested and as outlined in ANSI S1.4-1983 Type 1; IEC 651-1979 Type 1 on 02 JUN 2020 BY HAROLD LYNCH Service Manager As received and as left condition: Within Specification. Re-calibration due on: 02 JUN 2021 Due Date Mfg. Type Serial No. Cal Date Due Date 3&K 1051 1777523 30 SEP 2019 30 SEP 2020 3&K 2636 1423390 02 JAN 2020 02 JAN 2021 3&K 4226 1774068 17 MAR 2020 17 MAR 2021 3&K 4231 1770857 11 SEP 2019 11 SEP 2020 IP 34458A 2823A07179 24 JUL 2019 24 JUL 2020 Performed in Compliance with ANSI, NCSL Z-540-1, 1994 and ISO 17025, ISO 9001:2015 Certification NQA No. 11252 *References are traceable to NIST (National Institute of Standards and Technology). Note: For calibration data see enclosed pages. The data represent both "as found" and "as left" condition. Hered ata represent both "as found" and "as left" condition.</td> <td>With Preamplifier Model PRM828 Serial No. 1938 Customer: Parsons Pasadena, CA 91124 P.O. No. Verbal/M. Sharp was tested and met Larson Davis specifications at the points tested and as outlined in ANSI S1.4-1983 Type 1; IEC 651-1979 Type 1 on 02 JUN 2020 BY HAROLD LYNCH Service Manager As received and as left condition: Within Specification. Re-calibration due on: 02 JUN 2021 Due Date variable Service Manager As received and as left condition: Within Specification. Re-calibration due on: 02 JUN 2021 writified References* Due Date fg. Type Serial No. (Cal Date Due Date variable Addition of the service of the</td> <td>With Preamplifier Model PRM828 Serial No. 1938</td> <td></td>	With Preamplifier Model PRM828 Serial No. 1938 Customer: Parsons Pasadena, CA 91124 P.O. No. Verbal/M. Sha was tested and met Larson Davis specifications at the points tested and as outlined in ANSI S1.4-1983 Type 1; IEC 651-1979 Type 1 On 02 JUN 2020 BY HAROLD LYNG Service Manage As received and as left condition: Within Specification. Re-calibration due on: 02 JUN 2021 Service Manage Certified References* Mfg. Type Serial No. Cal Date Due Date B&K 1051 1777523 30 SEP 2019 30 SEP 202 30 SEP 2019 30 SEP 202	Type Serial No. 1938 References* Type Serial No. 1938 Type Serial No. Verbal/M. Sharp References* Type Serial No. 1938 1051 1777523 30 SEP 2019 30 SEP 2020 2636 1423390 02 JAN 2020 100 SEP 2020 2636 1423390 02 JAN 2020 100 SEP 2020 2636 1423390 02 JAN 2020 100 SEP 2020 2636 1423390 02 JAN 2020 107 MAR 2021 4226 1774068 17 MAR 2020 17 MAR 2021 4231 1770857 11 SEP 2019 11 SEP 2020 34401A MY45023668 05 FEB 2020 05 FEB 2021 3458A 2823A07179 24 JUL 2019 24 JUL 2020 vertored in Compliance with ANSI, NCSL Z-540-1, 1994 100 Sep 2020 100 Sep 2020	With Preamplifier Model PRM828 Serial No. 1938 Customer: Parsons Pasadena, CA 91124 P.O. No. Verbal/M. Sharp was tested and met Larson Davis specifications at the points tested and as outlined in ANSI S1.4-1983 Type 1; IEC 651-1979 Type 1 on 02 JUN 2020 BY HAROLD LYNCI Service Manager As received and as left condition: Within Specification. Re-calibration due on: 02 JUN 2021 Due Date Octrified References* Due Date Due Date Mfg. Type Serial No. Cal Date Due Date B&K 1051 1777523 30 SEP 2019 30 SEP 2020 B&K 2636 1423390 02 JAN 2020 02 JAN 2021 B&K 4226 1774068 17 MAR 2020 17 MAR 202 B&K 4231 1770857 11 SEP 2019 11 SEP 2020 HP 34401A MY45023668 05 FEB 2020 05 FEB 2021 HP 3458A 2823A07179 24 JUL 2019 24 JUL 2020 Performed in Compliance with ANSI, NCSL Z-540-1, 1994 and ISO 17025, ISO 9001:2015 Certification NQA No. 11252 *References are traceable to NIST (National Institute of Standards and Technology). Note: For calibration data see enclosed pages.	With Preamplifier Model PRM828 Serial No. 1938 Customer: Parsons Pasadena, CA 91124 P.O. No. Verbal/M. Sharp was tested and met Larson Davis specifications at the points tested and as outlined in ANSI S1.4-1983 Type 1; IEC 651-1979 Type 1 on 02 JUN 2020 BY HAROLD LYNCH Service Manager As received and as left condition: Within Specification. Re-calibration due on: 02 JUN 2021 Due Date Mfg. Type Serial No. Cal Date Due Date 3&K 1051 1777523 30 SEP 2019 30 SEP 2020 3&K 2636 1423390 02 JAN 2020 02 JAN 2021 3&K 4226 1774068 17 MAR 2020 17 MAR 2021 3&K 4231 1770857 11 SEP 2019 11 SEP 2020 IP 34458A 2823A07179 24 JUL 2019 24 JUL 2020 Performed in Compliance with ANSI, NCSL Z-540-1, 1994 and ISO 17025, ISO 9001:2015 Certification NQA No. 11252 *References are traceable to NIST (National Institute of Standards and Technology). Note: For calibration data see enclosed pages. The data represent both "as found" and "as left" condition. Hered ata represent both "as found" and "as left" condition.	With Preamplifier Model PRM828 Serial No. 1938 Customer: Parsons Pasadena, CA 91124 P.O. No. Verbal/M. Sharp was tested and met Larson Davis specifications at the points tested and as outlined in ANSI S1.4-1983 Type 1; IEC 651-1979 Type 1 on 02 JUN 2020 BY HAROLD LYNCH Service Manager As received and as left condition: Within Specification. Re-calibration due on: 02 JUN 2021 Due Date variable Service Manager As received and as left condition: Within Specification. Re-calibration due on: 02 JUN 2021 writified References* Due Date fg. Type Serial No. (Cal Date Due Date variable Addition of the service of the	With Preamplifier Model PRM828 Serial No. 1938	
With Preamplifier Model PRM828 Serial No. 1938 Customer: Parsons Pasadena, CA 91124 P.O. No. Verbal/M. Sha was tested and met Larson Davis specifications at the points tested and as outlined in ANSI S1.4-1983 Type 1; IEC 651-1979 Type 1 On 02 JUN 2020 BY HAROLD LYNG Service Manage on 02 JUN 2020 BY HAROLD LYNG Service Manage As received and as left condition: Within Specification. Re-calibration due on: 02 JUN 2021 Service Manage Certified References* Mfg. Type Serial No. Cal Date Due Date B&K 1051 1777523 B&K 2636 1423390 02 JAN 2020 B&K 4226 1774068 17 MAR 2020 B&K 4231 1770857 11 SEP 2019 11 SEP 202 HP 34401A MY45023668 05 FEB 2020 05 FEB 202 HP 3458A 2823A07179 24 JUL 2019 24 JUL 202 Performed in Compliance with ANSI, NCSL Z-540-1, 1994 and ISO 17025, ISO 9001:2015 Certification NQA No. 11252	With Preamplifier Model PRM828 Serial No. 1938 Customer: Parsons Pasadena, CA 91124 P.O. No. Verbal/M. Sharp was tested and met Larson Davis specifications at the points tested and as outlined in ANSI S1.4-1983 Type 1; IEC 651-1979 Type 1 On 02 JUN 2020 BY HAROLD LYNCH Service Manager on 02 JUN 2020 BY HAROLD LYNCH Service Manager As received and as left condition: Within Specification. Re-calibration due on: 02 JUN 2021 Due Date trified References* Due Date g. Type Serial No. Service Manager K 1051 1777523 30 SEP 2019 30 SEP 2020 K 2636 1423390 02 JAN 2020 02 JAN 2021 K 4226 1774068 17 MAR 2020 17 MAR 2022 K 4231 1770857 11 SEP 2019 11 SEP 2020 3458A 2823A07179 24 JUL 2019 24 JUL 2020 Performed in Compliance with ANSI, NCSL Z-540-1, 1994 and ISO 17025, ISO 9001:2015 Certification NQA No. 11252 *References are traceable to NIST (National Institute of Standards and Technology). te: For calibration data see enclosed pages. e e data represent both "as found" and "as left" condition. ference Test Procedure: ACCT Procedur	With Preamplifier Model PRM828 Serial No. 1938 Customer: Parsons Pasadena, CA 91124 P.O. No. Verbal/M. Sha was tested and met Larson Davis specifications at the points tested and as outlined in ANSI S1.4-1983 Type 1; IEC 651-1979 Type 1 on 02 JUN 2020 BY HAROLD LYNG Service Manage on 02 JUN 2020 BY HAROLD LYNG Service Manage As received and as left condition: Within Specification. Re-calibration due on: 02 JUN 2021 Certified References* Mfg. Type Mfg. Type Serial No. Cal Date B&K 1051 1777523 30 SEP 2019 30 SEP 202 B&K 2636 1423390 02 JAN 2020 02 JAN 202	Tith Preamplifier Model PRM828 Serial No. 1938 Serial No. 1938 Pasadena, CA 91124 P.O. No. Verbal/M. Sharp was tested and met Larson Davis specifications at the points tested and as outlined in ANSI S1.4-1983 Type 1; IEC 651-1979 Type 1 on 02 JUN 2020 BY HAROLD LYNCH Service Manager As received and as left condition: Within Specification. Re-calibration due on: 02 JUN 2021 References* Type Serial No. Cal Date Due Date 1051 1777523 30 SEP 2019 30 SEP 2020 2636 1423390 02 JAN 2020 02 JAN 2021 4226 1774068 17 MAR 2020 17 MAR 2021 4231 1770857 11 SEP 2019 11 SEP 2020 34401A MY45023668 05 FEB 2020 05 FEB 2021 3458A 2823A07179 24 JUL 2019 24 JUL 2020 virformed in Compliance with ANSI, NCSL Z-540-1, 1994 24 JUL 2020 27	With Preamplifier Model PRM828 Serial No. 1938 Customer: Parsons Pasadena, CA 91124 P.O. No. Verbal/M. Sharp P.O. No. Verbal/M. Sharp was tested and met Larson Davis specifications at the points tested and as outlined in ANSI S1.4-1983 Type 1; IEC 651-1979 Type 1 on 02 JUN 2020 BY HAROLD LYNCI Service Manager As received and as left condition: Within Specification. Re-calibration due on: 02 JUN 2021 Due Date Octrified References* Due Date Due Date Mfg. Type Serial No. Cal Date Due Date B&K 1051 1777523 30 SEP 2019 30 SEP 2020 B&K 2636 1423390 02 JAN 2020 02 JAN 2021 B&K 4226 1774068 17 MAR 2020 17 MAR 202 B&K 4231 1770857 11 SEP 2019 11 SEP 2020 HP 344601A MY45023668 05 FEB 2020 05 FEB 2021 HP 3458A 2823A07179 24 JUL 2019 24 JUL 2020 Performed in Compliance with ANSI, NCSL Z-540-1, 1994 and ISO 17025, ISO 9001:2015 Certification NQA No. 11252 *References are traceable to NIST (National Institute of Standards and Technology). Note: For calibration data see	With Preamplifier Model PRM828 Serial No. 1938 Customer: Parsons Pasadena, CA 91124 P.O. No. Verbal/M. Sharp was tested and met Larson Davis specifications at the points tested and as outlined in ANSI S1.4-1983 Type 1; IEC 651-1979 Type 1 on 02 JUN 2020 BY HAROLD LYNCH Service Manager As received and as left condition: Within Specification. Re-calibration due on: 02 JUN 2021 Due Date Mfg. Type Serial No. Cal Date Due Date 3&K 1051 1777523 30 SEP 2019 30 SEP 2020 3&K 1051 1777523 30 SEP 2019 30 SEP 2020 3&K 4226 1774068 17 MAR 2020 17 MAR 2021 3&K 4226 1774068 11 SEP 2019 11 SEP 2020 B&K 4231 1770857 11 SEP 2019 11 SEP 2020 B&K 4231 1770857 11 SEP 2019 14 JUL 2020 Performed in Compliance with ANSI, NCSL Z-540-1, 1994 and ISO 17025, ISO 9001:2015 Certification NQA No. 11252 *References are traceable to NIST (National Institute of Standards and Technology). Note: For calibration data see enclosed pages. The data represent both "as found" and "as left" condition. Extended and c	With Preamplifier Model PRM828 Serial No. 1938 Customer: Parsons Pasadena, CA 91124 P.O. No. Verbal/M. Sharp was tested and met Larson Davis specifications at the points tested and as outlined in ANSI S1.4-1983 Type 1; IEC 651-1979 Type 1 on 02 JUN 2020 BY HAROLD LYNCH Service Manager As received and as left condition: Within Specification. Re-calibration due on: 02 JUN 2021 Due Date ortified References* Due Date Due Date K 1051 1777523 30 SEP 2019 30 SEP 2020 K 2636 1423390 02 JAN 2020 02 JAN 2021 K 4226 1774068 17 MAR 2020 17 MAR 2021 K 4231 1770857 11 SEP 2019 11 SEP 2020 Y 3458A 2823A07179 24 JUL 2019 24 JUL 2020 Performed in Compliance with ANSI, NCSL Z-540-1, 1994 and ISO 17025, ISO 9001:2015 Certification NQA No. 11252 *References are traceable to NIST (National Institute of Standards and Technology). ote: For calibration data see enclosed pages. te data represent both "as found" and "as left" condition. Standards and Technology.	With Preamplifier Model PRM828 Serial No. 1938	
Pasadena, CA 91124 P.O. No. Verbal/M. Sha was tested and met Larson Davis specifications at the points tested and as outlined in ANSI S1.4-1983 Type 1; IEC 651-1979 Type 1 on 02 JUN 2020 BY HAROLD LYNG Service Manage on 02 JUN 2020 BY HAROLD LYNG Service Manage As received and as left condition: Within Specification. Re-calibration due on: 02 JUN 2021 Certified References* Mfg. Type Serial No. Cal Date Due Date B&K 1051 1777523 30 SEP 2019 30 SEP 202 B&K 2636 1423390 02 JAN 2020 02 JAN 202 B&K 4226 1774068 17 MAR 2020 17 MAR 202 B&K 4231 1770857 11 SEP 2019 11 SEP 202 HP 34401A MY45023668 05 FEB 2020 05 FEB 202 HP 3458A 2823A07179 24 JUL 2019 24 JUL 2019 Performed in Compliance with ANSI, NCSL Z-540-1, 1994 and ISO 17025, ISO 9001:2015 Certification NQA No. 11252	Pasadena, CA 91124 P.O. No. Verbal/M. Sharp was tested and met Larson Davis specifications at the points tested and as outlined in ANSI S1.4-1983 Type 1; IEC 651-1979 Type 1 on 02 JUN 2020 BY HAROLD LYNCH Service Manager on 02 JUN 2020 BY HAROLD LYNCH Service Manager As received and as left condition: Within Specification. Re-calibration due on: 02 JUN 2021 rtified References* g. Type Serial No. Cal Date Due Date K 1051 1777523 30 SEP 2019 30 SEP 2020 K 2636 1423390 02 JAN 2020 02 JAN 2021 K 4226 1774068 17 MAR 2020 17 MAR 2020 K 4231 1770857 11 SEP 2019 11 SEP 2020 34401A MY45023668 05 FEB 2020 05 FEB 2021 3458A 2823A07179 24 JUL 2019 24 JUL 2020 Performed in Compliance with ANSI, NCSL Z-540-1, 1994 and ISO 17025, ISO 9001:2015 Certification NQA No. 11252 *References are traceable to NIST (National Institute of Standards and Technology). te: For calibration data see enclosed pages. e data represent both "as found" and "as	Pasadena, CA 91124 P.O. No. Verbal/M. Sha was tested and met Larson Davis specifications at the points tested and as outlined in ANSI S1.4-1983 Type 1; IEC 651-1979 Type 1 On on 02 JUN 2020 BY HAROLD LYNG Service Manage As received and as left condition: Within Specification. Re-calibration due on: 02 JUN 2021 Service Manage Certified References* Mfg. Type Serial No. Cal Date Due Date B&K 1051 1777523 30 SEP 2019 30 SEP 202 30 SEP 2019 30 SEP 202	Pasadena, CA 91124 P.O. No. Verbal/M. Sharp was tested and met Larson Davis specifications at the points tested and as outlined in ANSI S1.4-1983 Type 1; IEC 651-1979 Type 1 on 02 JUN 2020 BY HAROLD LYNCH Service Manager As received and as left condition: Within Specification. Re-calibration due on: 02 JUN 2021 References* Type Serial No. Cal Date Due Date 1051 1777523 30 SEP 2019 30 SEP 2020 2636 1423390 02 JAN 2020 02 JAN 2021 4226 1774068 17 MAR 2020 17 MAR 2021 4231 1770857 11 SEP 2019 11 SEP 2020 34401A MY45023668 05 FEB 2020 05 FEB 2021 3458A 2823A07179 24 JUL 2019 24 JUL 2020 variable with ANSI, NCSL Z-540-1, 1994 102	Pasadena, CA 91124 P.O. No. Verbal/M. Sharp was tested and met Larson Davis specifications at the points tested and as outlined in ANSI S1.4-1983 Type 1; IEC 651-1979 Type 1 on 02 JUN 2020 BY HAROLD LYNCH Service Manager on 02 JUN 2020 BY HAROLD LYNCH Service Manager As received and as left condition: Within Specification. Re-calibration due on: 02 JUN 2021 Certified References* Mfg. Type Serial No. Cal Date Due Date B&K 1051 1777523 30 SEP 2019 30 SEP 2020 B&K 2636 1423390 02 JAN 2020 02 JAN 2021 B&K 4226 1774068 17 MAR 2020 17 MAR 202 B&K 4231 1770857 11 SEP 2019 11 SEP 2020 HP 34401A MY45023668 05 FEB 2020 05 FEB 2021 HP 3458A 2823A07179 24 JUL 2019 24 JUL 2020 Performed in Compliance with ANSI, NCSL Z-540-1, 1994 and ISO 17025, ISO 9001:2015 Certification NQA No. 11252 *References are traceable to NIST (National Institute of Standards and Technology). Note: For calibration data see enclosed p	Pasadena, CA 91124P.O. No. Verbal/M. Sharpwas tested and met Larson Davis specifications at the points tested and as outlined in ANSI S1.4-1983 Type 1; IEC 651-1979 Type 1on 02 JUN 2020BY HAROLD LYNCH Service Manager As received and as left condition: Within Specification. Re-calibration due on: 02 JUN 2021Certified References*Mfg.TypeSerial No.Cal DateDue Date3&K1051177752330 SEP 201930 SEP 20203&K2636142339002 JAN 202002 JAN 20213&K4226177406817 MAR 202017 MAR 20213&K4231177085711 SEP 201911 SEP 20204P34401AMY4502366805 FEB 202005 FEB 20214P3458A2823A0717924 JUL 201924 JUL 2020Performed in Compliance with ANSI, NCSL Z-540-1, 1994 and ISO 17025, ISO 9001:2015Certification NQA No. 11252 *References are traceable to NIST (National Institute of Standards and Technology).Note: For calibration data see enclosed pages.Che data represent both "as found" and "as left" condition.	Pasadena, CA 91124 P.O. No. Verbal/M. Sharp was tested and met Larson Davis specifications at the points tested and as outlined in ANSI S1.4-1983 Type 1; IEC 651-1979 Type 1 on 02 JUN 2020 BY HAROLD LYNCH Service Manager on 02 JUN 2020 BY HAROLD LYNCH Service Manager As received and as left condition: Within Specification. Re-calibration due on: 02 JUN 2021 on 102 JUN 2020 Or Erified References* fg. Type Serial No. Cal Date Due Date of Serial No. Cal Date Due Date CAS 2036 1777523 30 SEP 2019 30 SEP 2020 SEP 2019 30 SEP 2020 OK 423390 02 JAN 2020 02 JAN 2021 OK 4231 1770857 11 SEP 2019 11 SEP 2020 OS FEB 2020 OS FEB 2021 A 34401A MY45023668 OS FEB 2020 OS FEB 2021 A 34401A MY45023668 OS FEB 2021 A 34401A MY45023668 OS FEB 2021 <t< td=""><td>Customer: Parsons</td><td></td></t<>	Customer: Parsons	
Pasadena, CA 91124 P.O. No. Verbal/M. Sha was tested and met Larson Davis specifications at the points tested and as outlined in ANSI S1.4-1983 Type 1; IEC 651-1979 Type 1 on 02 JUN 2020 BY HAROLD LYNG Service Manage on 02 JUN 2020 BY HAROLD LYNG Service Manage As received and as left condition: Within Specification. Re-calibration due on: 02 JUN 2021 Certified References* Mfg. Type Serial No. Cal Date Due Date B&K 1051 1777523 30 SEP 2019 30 SEP 202 B&K 2636 1423390 02 JAN 2020 02 JAN 202 B&K 4226 1774068 17 MAR 2020 17 MAR 202 B&K 4231 1770857 11 SEP 2019 11 SEP 202 HP 34401A MY45023668 05 FEB 2020 05 FEB 202 HP 3458A 2823A07179 24 JUL 2019 24 JUL 2019 Performed in Compliance with ANSI, NCSL Z-540-1, 1994 and ISO 17025, ISO 9001:2015 Certification NQA No. 11252	Pasadena, CA 91124 P.O. No. Verbal/M. Sharp was tested and met Larson Davis specifications at the points tested and as outlined in ANSI S1.4-1983 Type 1; IEC 651-1979 Type 1 on 02 JUN 2020 BY HAROLD LYNCH Service Manager on 02 JUN 2020 BY HAROLD LYNCH Service Manager As received and as left condition: Within Specification. Re-calibration due on: 02 JUN 2021 rtified References* g. Type Serial No. Cal Date Due Date K 1051 1777523 30 SEP 2019 30 SEP 2020 K 2636 1423390 02 JAN 2020 02 JAN 2021 K 4226 1774068 17 MAR 2020 17 MAR 2020 K 4231 1770857 11 SEP 2019 11 SEP 2020 34401A MY45023668 05 FEB 2020 05 FEB 2021 3458A 2823A07179 24 JUL 2019 24 JUL 2020 Performed in Compliance with ANSI, NCSL Z-540-1, 1994 and ISO 17025, ISO 9001:2015 Certification NQA No. 11252 *References are traceable to NIST (National Institute of Standards and Technology). te: For calibration data see enclosed pages. e data represent both "as found" and "as	Pasadena, CA 91124 P.O. No. Verbal/M. Sha was tested and met Larson Davis specifications at the points tested and as outlined in ANSI S1.4-1983 Type 1; IEC 651-1979 Type 1 On on 02 JUN 2020 BY HAROLD LYNG Service Manage As received and as left condition: Within Specification. Re-calibration due on: 02 JUN 2021 Service Manage Certified References* Mfg. Type Serial No. Cal Date Due Date B&K 1051 1777523 30 SEP 2019 30 SEP 202 30 SEP 2019 30 SEP 202	Pasadena, CA 91124 P.O. No. Verbal/M. Sharp was tested and met Larson Davis specifications at the points tested and as outlined in ANSI S1.4-1983 Type 1; IEC 651-1979 Type 1 on 02 JUN 2020 BY HAROLD LYNCH Service Manager As received and as left condition: Within Specification. Re-calibration due on: 02 JUN 2021 References* Type Serial No. Cal Date Due Date 1051 1777523 30 SEP 2019 30 SEP 2020 2636 1423390 02 JAN 2020 02 JAN 2021 4226 1774068 17 MAR 2020 17 MAR 2021 4231 1770857 11 SEP 2019 11 SEP 2020 34401A MY45023668 05 FEB 2020 05 FEB 2021 3458A 2823A07179 24 JUL 2019 24 JUL 2020 variable with ANSI, NCSL Z-540-1, 1994 102	Pasadena, CA 91124 P.O. No. Verbal/M. Sharp was tested and met Larson Davis specifications at the points tested and as outlined in ANSI S1.4-1983 Type 1; IEC 651-1979 Type 1 on 02 JUN 2020 BY HAROLD LYNCH Service Manager on 02 JUN 2020 BY HAROLD LYNCH Service Manager As received and as left condition: Within Specification. Re-calibration due on: 02 JUN 2021 Certified References* Mfg. Type Serial No. Cal Date Due Date B&K 1051 1777523 30 SEP 2019 30 SEP 2020 B&K 2636 1423390 02 JAN 2020 02 JAN 2021 B&K 4226 1774068 17 MAR 2020 17 MAR 202 B&K 4231 1770857 11 SEP 2019 11 SEP 2020 HP 34401A MY45023668 05 FEB 2020 05 FEB 2021 HP 3458A 2823A07179 24 JUL 2019 24 JUL 2020 Performed in Compliance with ANSI, NCSL Z-540-1, 1994 and ISO 17025, ISO 9001:2015 Certification NQA No. 11252 *References are traceable to NIST (National Institute of Standards and Technology). Note: For calibration data see enclosed p	Pasadena, CA 91124P.O. No. Verbal/M. Sharpwas tested and met Larson Davis specifications at the points tested and as outlined in ANSI S1.4-1983 Type 1; IEC 651-1979 Type 1on 02 JUN 2020BY HAROLD LYNCH Service Manager As received and as left condition: Within Specification. Re-calibration due on: 02 JUN 2021Certified References*Mfg.TypeSerial No.Cal DateDue Date3&K1051177752330 SEP 201930 SEP 20203&K2636142339002 JAN 202002 JAN 20213&K4226177406817 MAR 202017 MAR 20213&K4231177085711 SEP 201911 SEP 20204P34401AMY4502366805 FEB 202005 FEB 20214P3458A2823A0717924 JUL 201924 JUL 2020Performed in Compliance with ANSI, NCSL Z-540-1, 1994 and ISO 17025, ISO 9001:2015Certification NQA No. 11252 *References are traceable to NIST (National Institute of Standards and Technology).Note: For calibration data see enclosed pages.Che data represent both "as found" and "as left" condition.	Pasadena, CA 91124 P.O. No. Verbal/M. Sharp was tested and met Larson Davis specifications at the points tested and as outlined in ANSI S1.4-1983 Type 1; IEC 651-1979 Type 1 on 02 JUN 2020 BY HAROLD LYNCH Service Manager on 02 JUN 2020 BY HAROLD LYNCH Service Manager As received and as left condition: Within Specification. Re-calibration due on: 02 JUN 2021 on 102 JUN 2020 Or Erified References* fg. Type Serial No. Cal Date Due Date of Serial No. Cal Date Due Date CAS 2036 1777523 30 SEP 2019 30 SEP 2020 SEP 2019 30 SEP 2020 OK 423390 02 JAN 2020 02 JAN 2021 OK 4231 1770857 11 SEP 2019 11 SEP 2020 OS FEB 2020 OS FEB 2021 A 34401A MY45023668 OS FEB 2020 OS FEB 2021 A 34401A MY45023668 OS FEB 2021 A 34401A MY45023668 OS FEB 2021 <t< td=""><td></td><td></td></t<>		
was tested and met Larson Davis specifications at the points tested and as outlined in ANSI S1.4-1983 Type 1; IEC 651-1979 Type 1 on 02 JUN 2020 BY HAROLD LYNG Service Manage As received and as left condition: Within Specification. Re-calibration due on: 02 JUN 2021 Certified References* <u>Mfg. Type Serial No. Cal Date Due Date</u> B&K 1051 1777523 30 SEP 2019 30 SEP 202 B&K 2636 1423390 02 JAN 2020 02 JAN 202 B&K 4226 1774068 17 MAR 2020 17 MAR 20 B&K 4231 1770857 11 SEP 2019 11 SEP 202 HP 34401A MY45023668 05 FEB 2020 05 FEB 202 HP 34401A MY45023668 05 FEB 2020 05 FEB 202 HP 3458A 2823A07179 24 JUL 2019 24 JUL 202 Performed in Compliance with ANSI, NCSL Z-540-1, 1994 and ISO 17025, ISO 9001:2015 Certification NQA No. 11252	was tested and met Larson Davis specifications at the points tested and as outlined in ANSI S1.4-1983 Type 1; IEC 651-1979 Type 1 on 02 JUN 2020 BY HAROLD LYNCH Service Manager As received and as left condition: Within Specification. Re-calibration due on: 02 JUN 2021 rtified References* g. Type Serial No. Cal Date Due Date K 1051 1777523 30 SEP 2019 30 SEP 2020 K 2636 1423390 02 JAN 2020 02 JAN 2021 K 4226 1774068 17 MAR 2020 17 MAR 2022 K 4231 1770857 11 SEP 2019 11 SEP 2020 34401A MY45023668 05 FEB 2020 05 FEB 2021 3458A 2823A07179 24 JUL 2019 24 JUL 2020 Performed in Compliance with ANSI, NCSL Z-540-1, 1994 and ISO 17025, ISO 9001:2015 Certification NQA No. 11252 *References are traceable to NIST (National Institute of Standards and Technology). te: For calibration data see enclosed pages. e data represent both "as found" and "as left" condition. ference Test Procedure: ACCT Procedure 812-820 Version 3.5.1.	was tested and met Larson Davis specifications at the points tested and as outlined in ANSI S1.4-1983 Type 1; IEC 651-1979 Type 1 on 02 JUN 2020 BY HAROLD LYNG Service Manage As received and as left condition: Within Specification. Re-calibration due on: 02 JUN 2021 Certified References* <u>Mfg. Type Serial No. Cal Date Due Date</u> B&K 1051 1777523 30 SEP 2019 30 SEP 202 B&K 2636 1423390 02 JAN 2020 02 JAN 200	was tested and met Larson Davis specifications at the points tested and as outlined in ANSI S1.4-1983 Type 1; IEC 651-1979 Type 1on 02 JUN 2020BY HAROLD LYNCH Service Manager As received and as left condition: Within Specification. Re-calibration due on: 02 JUN 2021References*TypeSerial No.Cal DateDue Date1051177752330 SEP 201930 SEP 20202636142339002 JAN 202002 JAN 20214226177406817 MAR 202017 MAR 20214231177085711 SEP 201911 SEP 202034401AMY4502366805 FEB 202005 FEB 20213458A2823A0717924 JUL 201924 JUL 2020vertice with ANSI, NCSL Z-540-1, 1994194	was tested and met Larson Davis specifications at the points tested and as outlined in ANSI S1.4-1983 Type 1; IEC 651-1979 Type 1 on 02 JUN 2020 BY HAROLD LYNCH Service Manager As received and as left condition: Within Specification. Re-calibration due on: 02 JUN 2021 Certified References* <u>Mfg. Type Serial No. Cal Date Due Date</u> B&K 1051 1777523 30 SEP 2019 30 SEP 2020 B&K 2636 1423390 02 JAN 2020 02 JAN 2021 B&K 4226 1774068 17 MAR 2020 17 MAR 202 B&K 4231 1770857 11 SEP 2019 11 SEP 2020 HP 34401A MY45023668 05 FEB 2020 05 FEB 2021 HP 3458A 2823A07179 24 JUL 2019 24 JUL 2020 Performed in Compliance with ANSI, NCSL Z-540-1, 1994 and ISO 17025, ISO 9001:2015 Certification NQA No. 11252 *References are traceable to NIST (National Institute of Standards and Technology). Note: For calibration data see enclosed pages.	was tested and met Larson Davis specifications at the points tested and as outlined in ANSI S1.4-1983 Type 1; IEC 651-1979 Type 1 on 02 JUN 2020 BY HAROLD LYNCH Service Manager As received and as left condition: Within Specification. Re-calibration due on: 02 JUN 2021 Certified References* Mfg. Type Serial No. Cal Date Due Date 3&K 1051 1777523 30 SEP 2019 30 SEP 2020 3&K 2636 1423390 02 JAN 2020 02 JAN 2021 3&K 4226 1774068 17 MAR 2020 17 MAR 2021 3&K 4231 1770857 11 SEP 2019 11 SEP 2020 IP 34401A MY45023668 05 FEB 2020 05 FEB 2021 IP 34401A MY45023668 05 FEB 2020 05 FEB 2021 IP 3458A 2823A07179 24 JUL 2019 24 JUL 2020 Performed in Compliance with ANSI, NCSL Z-540-1, 1994 and ISO 17025, ISO 9001:2015 Certification NQA No. 11252 *References are traceable to NIST (National Institute of Standards and Technology). Note: For calibration data see enclosed pages. Che data represent both "as found" and "as left" condition. Endatin the s	was tested and met Larson Davis specifications at the points tested and as outlined in ANSI S1.4-1983 Type 1; IEC 651-1979 Type 1 on 02 JUN 2020 BY HAROLD LYNCH Service Manager As received and as left condition: Within Specification. Re-calibration due on: 02 JUN 2021 ortified References* fg. Type Serial No. Cal Date Due Date KK 1051 1777523 30 SEP 2019 30 SEP 2020 KK 2636 1423390 02 JAN 2020 02 JAN 2021 CK 4226 1774068 17 MAR 2020 17 MAR 2021 CK 4231 1770857 11 SEP 2019 11 SEP 2020 CK 4231 1770857 11 SEP 2019 11 SEP 2020 CF 34401A MY45023668 05 FEB 2020 05 FEB 2021 CF 3458A 2823A07179 24 JUL 2019 24 JUL 2020 Performed in Compliance with ANSI, NCSL Z-540-1, 1994 and ISO 17025, ISO 9001:2015 Certification NQA No. 11252 *References are traceable to NIST (National Institute of Standards and Technology). ote: For calibration data see enclosed pages. le data represent both "as found" and "as left" condition.	Pasadena, CA 91124 P.O. No Verbal/M.S.	harn
as outlined in ANSI S1.4-1983 Type 1; IEC 651-1979 Type 1 on 02 JUN 2020 BY HAROLD LYNG Service Manage As received and as left condition: Within Specification. Re-calibration due on: 02 JUN 2021 Certified References* <u>Mfg. Type Serial No. Cal Date Due Date</u> B&K 1051 1777523 30 SEP 2019 30 SEP 202 B&K 2636 1423390 02 JAN 2020 02 JAN 202 B&K 4226 1774068 17 MAR 2020 17 MAR 202 B&K 4231 1770857 11 SEP 2019 11 SEP 202 HP 34401A MY45023668 05 FEB 2020 05 FEB 202 HP 3458A 2823A07179 24 JUL 2019 24 JUL 202 Performed in Compliance with ANSI, NCSL Z-540-1, 1994 and ISO 17025, ISO 9001:2015 Certification NQA No. 11252	as outlined in ANSI S1.4-1983 Type 1; IEC 651-1979 Type 1 on 02 JUN 2020 BY HAROLD LYNCH Service Manager As received and as left condition: Within Specification. Re-calibration due on: 02 JUN 2021 rtified References* g. <u>Type Serial No.</u> <u>Cal Date Due Date</u> K 1051 1777523 30 SEP 2019 30 SEP 2020 K 2636 1423390 02 JAN 2020 02 JAN 2021 K 4226 1774068 17 MAR 2020 17 MAR 2022 K 4231 1770857 11 SEP 2019 11 SEP 2020 34401A MY45023668 05 FEB 2020 05 FEB 2021 3458A 2823A07179 24 JUL 2019 24 JUL 2020 Performed in Compliance with ANSI, NCSL Z-540-1, 1994 and ISO 17025, ISO 9001:2015 Certification NQA No. 11252 *References are traceable to NIST (National Institute of Standards and Technology). te: For calibration data see enclosed pages. e data represent both "as found" and "as left" condition. Ference Test Procedure: ACCT Procedure 812-820 Version 3.5.1.	as outlined in ANSI S1.4-1983 Type 1; IEC 651-1979 Type 1 on 02 JUN 2020 BY HAROLD LYNG Service Manage As received and as left condition: Within Specification. Re-calibration due on: 02 JUN 2021 Certified References* Mfg. Type Serial No. Cal Date Due Date B&K 1051 1777523 30 SEP 2019 30 SEP 202 B&K 2636 1423390 02 JAN 2020 02 JAN 202	as outlined in ANSI S1.4-1983 Type 1; IEC 651-1979 Type 1 on 02 JUN 2020 BY HAROLD LYNCH Service Manager As received and as left condition: Within Specification. Re-calibration due on: 02 JUN 2021 References* $\frac{Type}{1051} \frac{Serial No.}{1777523} \frac{Cal Date}{30 SEP 2019} \frac{Due Date}{30 SEP 2020} 2636 1423390 02 JAN 2020 02 JAN 2021 4226 1774068 17 MAR 2020 17 MAR 2021 4231 1770857 11 SEP 2019 11 SEP 2020 34401A MY45023668 05 FEB 2020 05 FEB 2021 3458A 2823A07179 24 JUL 2019 24 JUL 2020 rformed in Compliance with ANSI, NCSL Z-540-1, 1994$	as outlined in ANSI S1.4-1983 Type 1; IEC 651-1979 Type 1 on 02 JUN 2020 BY HAROLD LYNCH Service Manager As received and as left condition: Within Specification. Re-calibration due on: 02 JUN 2021 Certified References* Mfg. Type Serial No. Cal Date Due Date B&K 1051 1777523 30 SEP 2019 30 SEP 2020 B&K 2636 1423390 02 JAN 2020 02 JAN 2021 B&K 4226 1774068 17 MAR 2020 02 JAN 2020 B&K 4231 1770857 11 SEP 2019 11 SEP 2020 HP 34401A MY45023668 05 FEB 2020 05 FEB 2021 HP 3458A 2823A07179 24 JUL 2019 24 JUL 2020 Performed in Compliance with ANSI, NCSL Z-540-1, 1994 and ISO 17025, ISO 9001:2015 Certification NQA No. 11252 *References are traceable to NIST (National Institute of Standards and Technology). Note: For calibration data see enclosed pages.	as outlined in ANSI S1.4-1983 Type 1; IEC 651-1979 Type 1 on 02 JUN 2020 BY HAROLD LYNCH Service Manager As received and as left condition: Within Specification. Re-calibration due on: 02 JUN 2021 Certified References* <u>Mfg. Type Serial No. Cal Date Due Date</u> 3&K 1051 1777523 30 SEP 2019 30 SEP 2020 3&K 2636 1423390 02 JAN 2020 02 JAN 2021 3&K 4226 1774068 17 MAR 2020 17 MAR 2021 3&K 4226 1774068 17 MAR 2020 17 MAR 2021 3&K 4231 1770857 11 SEP 2019 11 SEP 2020 IP 34401A MY45023668 05 FEB 2020 05 FEB 2021 IP 3458A 2823A07179 24 JUL 2019 24 JUL 2020 Performed in Compliance with ANSI, NCSL Z-540-1, 1994 and ISO 17025, ISO 9001:2015 Certification NQA No. 11252 *References are traceable to NIST (National Institute of Standards and Technology). Note: For calibration data see enclosed pages. Che data represent both "as found" and "as left" condition.	as outlined in ANSI S1.4-1983 Type 1; IEC 651-1979 Type 1 on 02 JUN 2020 BY HAROLD LYNCH Service Manager As received and as left condition: Within Specification. Re-calibration due on: 02 JUN 2021 pertified References* fg. Type Serial No. Cal Date Due Date K 1051 1777523 30 SEP 2019 30 SEP 2020 EK 2636 1423390 02 JAN 2020 02 JAN 2021 EK 4226 1774068 17 MAR 2020 17 MAR 2021 EK 4231 1770857 11 SEP 2019 11 SEP 2020 Ad401A MY45023668 05 FEB 2020 05 FEB 2021 Ad401A MY45023668 05 FEB 2020 05 FEB 2021 Ad58A 2823A07179 24 JUL 2019 24 JUL 2020 Performed in Compliance with ANSI, NCSL Z-540-1, 1994 and ISO 17025, ISO 9001:2015 Certification NQA No. 11252 *References are traceable to NIST (National Institute of Standards and Technology). Dete: For calibration data see enclosed pages. the data represent both "as found" and "as left" condition. Dete: For calibration data see enclosed pages.		h
on 02 JUN 2020 BY HAROLD LYNG Service Manage As received and as left condition: Within Specification. Re-calibration due on: 02 JUN 2021 Certified References* Mfg. Type Serial No. Cal Date Due Date B&K 1051 1777523 30 SEP 2019 30 SEP 202 B&K 2636 1423390 02 JAN 2020 02 JAN 202 B&K 4226 1774068 17 MAR 2020 17 MAR 202 B&K 4231 1770857 11 SEP 2019 11 SEP 202 HP 34401A MY45023668 05 FEB 2020 05 FEB 202 HP 34458A 2823A07179 24 JUL 2019 24 JUL 202 Performed in Compliance with ANSI, NCSL Z-540-1, 1994 and ISO 17025, ISO 9001:2015 Certification NQA No. 11252	on 02 JUN 2020 BY HAROLD LYNCH Service Manager As received and as left condition: Within Specification. Re-calibration due on: 02 JUN 2021 rtified References* g. <u>Type</u> <u>Serial No.</u> <u>Cal Date</u> <u>Due Date</u> K 1051 1777523 30 SEP 2019 30 SEP 2020 K 2636 1423390 02 JAN 2020 02 JAN 2021 K 4226 1774068 17 MAR 2020 17 MAR 2022 K 4231 1770857 11 SEP 2019 11 SEP 2020 34401A MY45023668 05 FEB 2020 05 FEB 2021 3458A 2823A07179 24 JUL 2019 24 JUL 2020 Performed in Compliance with ANSI, NCSL Z-540-1, 1994 and ISO 17025, ISO 9001:2015 Certification NQA No. 11252 *References are traceable to NIST (National Institute of Standards and Technology). te: For calibration data see enclosed pages. e data represent both "as found" and "as left" condition. Ference Test Procedure: ACCT Procedure 812-820 Version 3.5.1.	on 02 JUN 2020 As received and as left condition: Within Specification. Re-calibration due on: 02 JUN 2021 Certified References* <u>Mfg. Type Serial No. Cal Date Due Date</u> B&K 1051 1777523 30 SEP 2019 30 SEP 202 B&K 2636 1423390 02 JAN 2020 02 JAN 202	$\begin{array}{c c c c c c c c c c c c c c c c c c c $	on 02 JUN 2020 BY HAROLD LYNCH Service Manager As received and as left condition: Within Specification. Re-calibration due on: 02 JUN 2021 Certified References* <u>Mfg. Type Serial No. Cal Date Due Date</u> B&K 1051 1777523 30 SEP 2019 30 SEP 2020 B&K 2636 1423390 02 JAN 2020 02 JAN 2021 B&K 4226 1774068 17 MAR 2020 17 MAR 202 B&K 4231 1770857 11 SEP 2019 11 SEP 2020 HP 34401A MY45023668 05 FEB 2020 05 FEB 2021 HP 3458A 2823A07179 24 JUL 2019 24 JUL 2020 Performed in Compliance with ANSI, NCSL Z-540-1, 1994 and ISO 17025, ISO 9001:2015 Certification NQA No. 11252 *References are traceable to NIST (National Institute of Standards and Technology). Note: For calibration data see enclosed pages.	on 02 JUN 2020 BY HAROLD LYNCH Service Manager As received and as left condition: Within Specification. Re-calibration due on: 02 JUN 2021 Certified References* <u>Mfg. Type Serial No. Cal Date Due Date</u> 3&K 1051 1777523 30 SEP 2019 30 SEP 2020 3&K 2636 1423390 02 JAN 2020 02 JAN 2021 3&K 4226 1774068 17 MAR 2020 17 MAR 2021 3&K 4231 1770857 11 SEP 2019 11 SEP 2020 HP 34401A MY45023668 05 FEB 2020 05 FEB 2021 HP 3458A 2823A07179 24 JUL 2019 24 JUL 2020 Performed in Compliance with ANSI, NCSL Z-540-1, 1994 and ISO 17025, ISO 9001:2015 Certification NQA No. 11252 *References are traceable to NIST (National Institute of Standards and Technology). Note: For calibration data see enclosed pages. Che data represent both "as found" and "as left" condition.	on 02 JUN 2020 BY HAROLD LYNCH Service Manager As received and as left condition: Within Specification. Re-calibration due on: 02 JUN 2021 Triffied References* fg. Type Serial No. Cal Date Due Date K 1051 1777523 30 SEP 2019 30 SEP 2020 EK 2636 1423390 02 JAN 2020 02 JAN 2021 EK 4226 1774068 17 MAR 2020 17 MAR 2021 EK 4231 1770857 11 SEP 2019 11 SEP 2020 A4401A MY45023668 05 FEB 2020 05 FEB 2021 A58A 2823A07179 24 JUL 2019 24 JUL 2020 Performed in Compliance with ANSI, NCSL Z-540-1, 1994 and ISO 17025, ISO 9001:2015 Certification NQA No. 11252 *References are traceable to NIST (National Institute of Standards and Technology). The: For calibration data see enclosed pages. The data represent both "as found" and "as left" condition.		
Service Manage As received and as left condition: Within Specification. Re-calibration due on: 02 JUN 2021 Certified References* Mfg. Type Serial No. Cal Date Due Date B&K 1051 1777523 30 SEP 2019 30 SEP 202 B&K 2636 1423390 02 JAN 2020 02 JAN 202 B&K 4226 1774068 17 MAR 2020 17 MAR 202 B&K 4231 1770857 11 SEP 2019 11 SEP 202 HP 34401A MY45023668 05 FEB 2020 05 FEB 202 HP 3458A 2823A07179 24 JUL 2019 24 JUL 202 Performed in Compliance with ANSI, NCSL Z-540-1, 1994 and ISO 17025, ISO 9001:2015 Certification NQA No. 11252	Service Manager As received and as left condition: Within Specification. Re-calibration due on: 02 JUN 2021rtified References*g.TypeSerial No.Cal DateDue DateK1051177752330 SEP 201930 SEP 2020K2636142339002 JAN 202002 JAN 2021K4226177406817 MAR 202017 MAR 2022K4231177085711 SEP 201911 SEP 202034401AMY4502366805 FEB 202005 FEB 20213458A2823A0717924 JUL 201924 JUL 2020Performed in Compliance with ANSI, NCSL Z-540-1, 1994 and ISO 17025, ISO 9001:2015Certification NQA No. 11252 *References are traceable to NIST (National Institute of Standards and Technology).te: For calibration data see enclosed pages. e data represent both "as found" and "as left" condition.ference Test Procedure:ACCT Procedure 812-820 Version 3.5.1.	Service Manage As received and as left condition: Within Specification. Re-calibration due on: 02 JUN 2021 Certified References* Mfg. Type Serial No. Cal Date Due Date B&K 1051 1777523 30 SEP 2019 30 SEP 202 B&K 2636 1423390 02 JAN 2020 02 JAN 202	Service Manager As received and as left condition: Within Specification. Re-calibration due on: 02 JUN 2021 References* Due Date 1051 1777523 30 SEP 2019 30 SEP 2020 2636 1423390 02 JAN 2020 02 JAN 2021 4226 1774068 17 MAR 2020 17 MAR 2021 4231 1770857 11 SEP 2019 11 SEP 2020 34401A MY45023668 05 FEB 2020 05 FEB 2021 3458A 2823A07179 24 JUL 2019 24 JUL 2020	Service Manager As received and as left condition: Within Specification. Re-calibration due on: 02 JUN 2021Certified References*Mfg.TypeSerial No.Cal DateDue DateB&K1051177752330 SEP 201930 SEP 2020B&K2636142339002 JAN 202002 JAN 2020B&K4226177406817 MAR 202017 MAR 202B&K4231177085711 SEP 201911 SEP 2020HP34401AMY4502366805 FEB 202005 FEB 2021HP3458A2823A0717924 JUL 201924 JUL 2020Performed in Compliance with ANSI, NCSL Z-540-1, 1994 and ISO 17025, ISO 9001:2015Certification NQA No. 11252 *References are traceable to NIST (National Institute of Standards and Technology).Note: For calibration data see enclosed pages.	Service Manager As received and as left condition: Within Specification. Re-calibration due on: 02 JUN 2021Certified References*Mfg.TypeSerial No.Cal DateDue Date3&K1051177752330 SEP 201930 SEP 20203&K2636142339002 JAN 202002 JAN 20213&K4226177406817 MAR 202017 MAR 20213&K4231177085711 SEP 201911 SEP 2020IP34401AMY4502366805 FEB 202005 FEB 2021IP3458A2823A0717924 JUL 201924 JUL 2020Performed in Compliance with ANSI, NCSL Z-540-1, 1994 and ISO 17025, ISO 9001:2015Certification NQA No. 11252 *References are traceable to NIST (National Institute of Standards and Technology).Note: For calibration data see enclosed pages. Che data represent both "as found" and "as left" condition.	Service Manager As received and as left condition: Within Specification. Re-calibration due on: 02 JUN 2021 artified References* fg. Type Serial No. Cal Date Due Date kK 1051 1777523 30 SEP 2019 30 SEP 2020 cK 2636 1423390 02 JAN 2020 02 JAN 2021 cK 4226 1774068 17 MAR 2020 17 MAR 2021 cK 4231 1770857 11 SEP 2019 11 SEP 2020 cK 4231 1770857 11 SEP 2019 24 JUL 2020 c 3458A 2823A07179 24 JUL 2019 24 JUL 2020 Performed in Compliance with ANSI, NCSL Z-540-1, 1994 and ISO 17025, ISO 9001:2015 Certification NQA No. 11252 *References are traceable to NIST (National Institute of Standards and Technology). otte: For calibration data see enclosed pages. Enclosed pages. Enclosed pages. te data represent both "as found" and "as left" condition. Enclosed pages. Enclosed pages. te data represent both "as found" and "as left" condition. Enclosed pages. Enclosed pages. te data represent both "as found" and "as left" condition. Enclosed	as outlined in ANSI S1.4-1983 Type 1; IEC 651-1979 Type 1	
Service Manage As received and as left condition: Within Specification. Re-calibration due on: 02 JUN 2021 Certified References* Mfg. Type Serial No. Cal Date Due Date B&K 1051 1777523 30 SEP 2019 30 SEP 202 B&K 2636 1423390 02 JAN 2020 02 JAN 202 B&K 4226 1774068 17 MAR 2020 17 MAR 202 B&K 4231 1770857 11 SEP 2019 11 SEP 202 HP 34401A MY45023668 05 FEB 2020 05 FEB 202 HP 3458A 2823A07179 24 JUL 2019 24 JUL 202 Performed in Compliance with ANSI, NCSL Z-540-1, 1994 and ISO 17025, ISO 9001:2015 Certification NQA No. 11252	Service Manager As received and as left condition: Within Specification. Re-calibration due on: 02 JUN 2021rtified References*g.TypeSerial No.Cal DateDue DateK1051177752330 SEP 201930 SEP 2020K2636142339002 JAN 202002 JAN 2021K4226177406817 MAR 202017 MAR 2022K4231177085711 SEP 201911 SEP 202034401AMY4502366805 FEB 202005 FEB 20213458A2823A0717924 JUL 201924 JUL 2020Performed in Compliance with ANSI, NCSL Z-540-1, 1994 and ISO 17025, ISO 9001:2015Certification NQA No. 11252 *References are traceable to NIST (National Institute of Standards and Technology).te: For calibration data see enclosed pages. e data represent both "as found" and "as left" condition.ference Test Procedure:ACCT Procedure 812-820 Version 3.5.1.	Service Manage As received and as left condition: Within Specification. Re-calibration due on: 02 JUN 2021 Certified References* Mfg. Type Serial No. Cal Date Due Date B&K 1051 1777523 30 SEP 2019 30 SEP 202 B&K 2636 1423390 02 JAN 2020 02 JAN 202	Service Manager As received and as left condition: Within Specification. Re-calibration due on: 02 JUN 2021 References* Due Date 1051 1777523 30 SEP 2019 30 SEP 2020 2636 1423390 02 JAN 2020 02 JAN 2021 4226 1774068 17 MAR 2020 17 MAR 2021 4231 1770857 11 SEP 2019 11 SEP 2020 34401A MY45023668 05 FEB 2020 05 FEB 2021 3458A 2823A07179 24 JUL 2019 24 JUL 2020	Service Manager As received and as left condition: Within Specification. Re-calibration due on: 02 JUN 2021Certified References*Mfg.TypeSerial No.Cal DateDue DateB&K1051177752330 SEP 201930 SEP 2020B&K2636142339002 JAN 202002 JAN 2020B&K4226177406817 MAR 202017 MAR 202B&K4231177085711 SEP 201911 SEP 2020HP34401AMY4502366805 FEB 202005 FEB 2021HP3458A2823A0717924 JUL 201924 JUL 2020Performed in Compliance with ANSI, NCSL Z-540-1, 1994 and ISO 17025, ISO 9001:2015Certification NQA No. 11252 *References are traceable to NIST (National Institute of Standards and Technology).Note: For calibration data see enclosed pages.	Service Manager As received and as left condition: Within Specification. Re-calibration due on: 02 JUN 2021Certified References*Mfg.TypeSerial No.Cal DateDue Date3&K1051177752330 SEP 201930 SEP 20203&K2636142339002 JAN 202002 JAN 20213&K4226177406817 MAR 202017 MAR 20213&K4231177085711 SEP 201911 SEP 2020IP34401AMY4502366805 FEB 202005 FEB 2021IP3458A2823A0717924 JUL 201924 JUL 2020Performed in Compliance with ANSI, NCSL Z-540-1, 1994 and ISO 17025, ISO 9001:2015Certification NQA No. 11252 *References are traceable to NIST (National Institute of Standards and Technology).Note: For calibration data see enclosed pages. Che data represent both "as found" and "as left" condition.	Service Manager As received and as left condition: Within Specification. Re-calibration due on: 02 JUN 2021 artified References* fg. Type Serial No. Cal Date Due Date kK 1051 1777523 30 SEP 2019 30 SEP 2020 cK 2636 1423390 02 JAN 2020 02 JAN 2021 cK 4226 1774068 17 MAR 2020 17 MAR 2021 cK 4231 1770857 11 SEP 2019 11 SEP 2020 cK 4231 1770857 11 SEP 2019 24 JUL 2020 c 3458A 2823A07179 24 JUL 2019 24 JUL 2020 Performed in Compliance with ANSI, NCSL Z-540-1, 1994 and ISO 17025, ISO 9001:2015 Certification NQA No. 11252 *References are traceable to NIST (National Institute of Standards and Technology). otte: For calibration data see enclosed pages. Enclosed pages. Enclosed pages. te data represent both "as found" and "as left" condition. Enclosed pages. Enclosed pages. te data represent both "as found" and "as left" condition. Enclosed pages. Enclosed pages. te data represent both "as found" and "as left" condition. Enclosed	on 02 JUN 2020 BY HAROLD LY	NCH
As received and as left condition: Within Specification. Re-calibration due on: 02 JUN 2021 Certified References* Mfg. Type Serial No. Cal Date Due Date B&K 1051 1777523 30 SEP 2019 30 SEP 202 B&K 2636 1423390 02 JAN 2020 02 JAN 202 B&K 4226 1774068 17 MAR 2020 17 MAR 202 B&K 4231 1770857 11 SEP 2019 11 SEP 202 HP 34401A MY45023668 05 FEB 2020 05 FEB 202 HP 3458A 2823A07179 24 JUL 2019 24 JUL 202 Performed in Compliance with ANSI, NCSL Z-540-1, 1994 and ISO 17025, ISO 9001:2015 Certification NQA No. 11252 11252	As received and as left condition: Within Specification. Re-calibration due on: 02 JUN 2021 rtified References* g. Type Serial No. Cal Date Due Date K 1051 1777523 30 SEP 2019 30 SEP 2020 K 2636 1423390 02 JAN 2020 02 JAN 2021 K 4226 1774068 17 MAR 2020 17 MAR 2022 K 4231 1770857 11 SEP 2019 11 SEP 2020 34401A MY45023668 05 FEB 2020 05 FEB 2021 3458A 2823A07179 24 JUL 2019 24 JUL 2020 Performed in Compliance with ANSI, NCSL Z-540-1, 1994 and ISO 17025, ISO 9001:2015 Certification NQA No. 11252 *References are traceable to NIST (National Institute of Standards and Technology). te: For calibration data see enclosed pages. e data represent both "as found" and "as left" condition. Ference Test Procedure: ACCT Procedure 812-820 Version 3.5.1.	As received and as left condition: Within Specification. Re-calibration due on: 02 JUN 2021 Certified References* Mfg. Type Serial No. Cal Date Due Date B&K 1051 1777523 30 SEP 2019 30 SEP 202 B&K 2636 1423390 02 JAN 2020 02 JAN 202	As received and as left condition: Within Specification. Re-calibration due on: 02 JUN 2021 References* Due Date Due Date 1051 1777523 30 SEP 2019 30 SEP 2020 2636 1423390 02 JAN 2020 02 JAN 2021 4226 1774068 17 MAR 2020 17 MAR 2021 4231 1770857 11 SEP 2019 11 SEP 2020 34401A MY45023668 05 FEB 2020 05 FEB 2021 3458A 2823A07179 24 JUL 2019 24 JUL 2020 vformed in Compliance with ANSI, NCSL Z-540-1, 1994 194 194	As received and as left condition: Within Specification. Re-calibration due on: 02 JUN 2021Certified References*Mfg.TypeSerial No.Cal DateDue DateB&K1051177752330 SEP 201930 SEP 2020B&K2636142339002 JAN 202002 JAN 2021B&K4226177406817 MAR 202017 MAR 202B&K4231177085711 SEP 201911 SEP 2020HP34401AMY4502366805 FEB 202005 FEB 2021HP3458A2823A0717924 JUL 201924 JUL 2020Performed in Compliance with ANSI, NCSL Z-540-1, 1994 and ISO 17025, ISO 9001:2015Certification NQA No. 11252 *References are traceable to NIST (National Institute of Standards and Technology).Note: For calibration data see enclosed pages.	As received and as left condition: Within Specification. Re-calibration due on: 02 JUN 2021Certified References*Mfg.TypeSerial No.Cal DateDue Date3&K1051177752330 SEP 201930 SEP 20203&K2636142339002 JAN 202002 JAN 20213&K4226177406817 MAR 202017 MAR 20213&K4231177085711 SEP 201911 SEP 2020IP34401AMY4502366805 FEB 202005 FEB 2021IP3458A2823A0717924 JUL 201924 JUL 2020Performed in Compliance with ANSI, NCSL Z-540-1, 1994 and ISO 17025, ISO 9001:2015Certification NQA No. 11252 *References are traceable to NIST (National Institute of Standards and Technology).Note: For calibration data see enclosed pages.Che data represent both "as found" and "as left" condition.	As received and as left condition: Within Specification. Re-calibration due on: 02 JUN 2021ertified References*fg.TypeSerial No.Cal DateDue Date EK 1051177752330 SEP 201930 SEP 2020 EK 2636142339002 JAN 202002 JAN 2021 EK 4226177406817 MAR 202017 MAR 2021 EK 4231177085711 SEP 201911 SEP 2020 EK 4231177085711 SEP 201924 JUL 2020 EK 423A2823A0717924 JUL 201924 JUL 2020 EF Performed in Compliance with ANSI, NCSL Z-540-1, 1994 and ISO 17025, ISO 9001:2015Certification NQA No. 11252 *References are traceable to NIST (National Institute of Standards and Technology).the:For calibration data see enclosed pages. te data represent both "as found" and "as left" condition.the:For calibration data see enclosed pages. te cata represent both "as found" and "as left" condition.		1.1.2.32
Certified References* Due Date Due Date Mfg. Type Serial No. Cal Date Due Date B&K 1051 1777523 30 SEP 2019 30 SEP 202 B&K 2636 1423390 02 JAN 2020 02 JAN 202 B&K 4226 1774068 17 MAR 2020 17 MAR 202 B&K 4231 1770857 11 SEP 2019 11 SEP 202 HP 34401A MY45023668 05 FEB 2020 05 FEB 202 HP 3458A 2823A07179 24 JUL 2019 24 JUL 202 Performed in Compliance with ANSI, NCSL Z-540-1, 1994 and ISO 17025, ISO 9001:2015 Certification NQA No. 11252	Type Serial No. Cal Date Due Date K 1051 1777523 30 SEP 2019 30 SEP 2020 K 2636 1423390 02 JAN 2020 02 JAN 2021 K 4226 1774068 17 MAR 2020 17 MAR 2022 K 4231 1770857 11 SEP 2019 11 SEP 2020 34401A MY45023668 05 FEB 2020 05 FEB 2021 3458A 2823A07179 24 JUL 2019 24 JUL 2020 Performed in Compliance with ANSI, NCSL Z-540-1, 1994 and ISO 17025, ISO 9001:2015 Certification NQA No. 11252 *References are traceable to NIST (National Institute of Standards and Technology). te: For calibration data see enclosed pages. e data represent both "as found" and "as left" condition. ference Test Procedure: ACCT Procedure 812-820 Version 3.5.1.	Certified References* Serial No. Cal Date Due Date Mfg. Type Serial No. Cal Date Due Date B&K 1051 1777523 30 SEP 2019 30 SEP 202 B&K 2636 1423390 02 JAN 2020 02 JAN 202	Type Serial No. Cal Date Due Date 1051 1777523 30 SEP 2019 30 SEP 2020 2636 1423390 02 JAN 2020 02 JAN 2021 4226 1774068 17 MAR 2020 17 MAR 2021 4231 1770857 11 SEP 2019 11 SEP 2020 34401A MY45023668 05 FEB 2020 05 FEB 2021 3458A 2823A07179 24 JUL 2019 24 JUL 2020 vrformed in Compliance with ANSI, NCSL Z-540-1, 1994 194 194	$\begin{array}{c c c c c c c c c c c c c c c c c c c $	Certified References* Mfg. Type Serial No. Cal Date Due Date 3&K 1051 1777523 30 SEP 2019 30 SEP 2020 3&K 1051 1777523 30 SEP 2019 30 SEP 2020 3&K 2636 1423390 02 JAN 2020 02 JAN 2021 3&K 4226 1774068 17 MAR 2020 17 MAR 2021 3&K 4231 1770857 11 SEP 2019 11 SEP 2020 IP 34401A MY45023668 05 FEB 2020 05 FEB 2021 IP 3458A 2823A07179 24 JUL 2019 24 JUL 2020 Performed in Compliance with ANSI, NCSL Z-540-1, 1994 and ISO 17025, ISO 9001:2015 Certification NQA No. 11252 *References are traceable to NIST (National Institute of Standards and Technology). Note: For calibration data see enclosed pages. Che data represent both "as found" and "as left" condition. Condition	rrtified References* fg. Type Serial No. Cal Date Due Date kK 1051 1777523 30 SEP 2019 30 SEP 2020 kK 2636 1423390 02 JAN 2020 02 JAN 2021 kK 4226 1774068 17 MAR 2020 17 MAR 2021 kK 4231 1770857 11 SEP 2019 11 SEP 2020 b 34401A MY45023668 05 FEB 2020 05 FEB 2021 b 3458A 2823A07179 24 JUL 2019 24 JUL 2020 Performed in Compliance with ANSI, NCSL Z-540-1, 1994 and ISO 17025, ISO 9001:2015 Certification NQA No. 11252 *References are traceable to NIST (National Institute of Standards and Technology). ote: For calibration data see enclosed pages. te data represent both "as found" and "as left" condition. ofference Test Procedure: ACCT Procedure 812-820 Version 3.5.1.		
Mfg. Type Serial No. Cal Date Due Date B&K 1051 1777523 30 SEP 2019 30 SEP 202 B&K 2636 1423390 02 JAN 2020 02 JAN 202 B&K 4226 1774068 17 MAR 2020 17 MAR 202 B&K 4231 1770857 11 SEP 2019 11 SEP 202 HP 34401A MY45023668 05 FEB 2020 05 FEB 202 HP 3458A 2823A07179 24 JUL 2019 24 JUL 202 Performed in Compliance with ANSI, NCSL Z-540-1, 1994 and ISO 17025, ISO 9001:2015 Certification NQA No. 11252	g. Type Serial No. Cal Date Due Date K 1051 1777523 30 SEP 2019 30 SEP 2020 K 2636 1423390 02 JAN 2020 02 JAN 2021 K 4226 1774068 17 MAR 2020 17 MAR 2022 K 4231 1770857 11 SEP 2019 11 SEP 2020 34401A MY45023668 05 FEB 2020 05 FEB 2021 3458A 2823A07179 24 JUL 2019 24 JUL 2020 Performed in Compliance with ANSI, NCSL Z-540-1, 1994 and ISO 17025, ISO 9001:2015 Certification NQA No. 11252 *References are traceable to NIST (National Institute of Standards and Technology). te: For calibration data see enclosed pages. e data represent both "as found" and "as left" condition. ference Test Procedure: ACCT Procedure 812-820 Version 3.5.1.	Mfg. Type Serial No. Cal Date Due Date B&K 1051 1777523 30 SEP 2019 30 SEP 202 B&K 2636 1423390 02 JAN 2020 02 JAN 202	TypeSerial No.Cal DateDue Date1051177752330 SEP 201930 SEP 20202636142339002 JAN 202002 JAN 20214226177406817 MAR 202017 MAR 20214231177085711 SEP 201911 SEP 202034401AMY4502366805 FEB 202005 FEB 20213458A2823A0717924 JUL 201924 JUL 2020vrformed in Compliance with ANSI, NCSL Z-540-1, 1994194	Mfg. Type Serial No. Cal Date Due Date B&K 1051 1777523 30 SEP 2019 30 SEP 2020 B&K 2636 1423390 02 JAN 2020 02 JAN 2021 B&K 4226 1774068 17 MAR 2020 17 MAR 2022 B&K 4231 1770857 11 SEP 2019 11 SEP 2020 HP 34401A MY45023668 05 FEB 2020 05 FEB 2021 HP 3458A 2823A07179 24 JUL 2019 24 JUL 2020 Performed in Compliance with ANSI, NCSL Z-540-1, 1994 and ISO 17025, ISO 9001:2015 Certification NQA No. 11252 *References are traceable to NIST (National Institute of Standards and Technology). Note: For calibration data see enclosed pages.	Mfg.TypeSerial No.Cal DateDue Date $3\&K$ 1051177752330 SEP 201930 SEP 2020 $3\&K$ 2636142339002 JAN 202002 JAN 2021 $3\&K$ 4226177406817 MAR 202017 MAR 2021 $3\&K$ 4231177085711 SEP 201911 SEP 2020 $4P$ 34401AMY4502366805 FEB 202005 FEB 2021 $4P$ 3458A2823A0717924 JUL 201924 JUL 2020Performed in Compliance with ANSI, NCSL Z-540-1, 1994and ISO 17025, ISO 9001:2015Certification NQA No. 11252*References are traceable to NIST (National Institute of Standards and Technology).Note: For calibration data see enclosed pages.Che data represent both "as found" and "as left" condition.	fg. Type Serial No. Cal Date Due Date kK 1051 1777523 30 SEP 2019 30 SEP 2020 kK 2636 1423390 02 JAN 2020 02 JAN 2021 kK 4226 1774068 17 MAR 2020 17 MAR 2021 kK 4231 1770857 11 SEP 2019 11 SEP 2020 o 34401A MY45023668 05 FEB 2020 05 FEB 2021 o 3458A 2823A07179 24 JUL 2019 24 JUL 2020 Performed in Compliance with ANSI, NCSL Z-540-1, 1994 and ISO 17025, ISO 9001:2015 Certification NQA No. 11252 *References are traceable to NIST (National Institute of Standards and Technology). ote: For calibration data see enclosed pages. te data represent both "as found" and "as left" condition. te data represent both "as found" and "as left" condition.	Re-calibration due on: 02 JUN 2021	_
B&K 1051 1777523 30 SEP 2019 30 SEP 202 B&K 2636 1423390 02 JAN 2020 02 JAN 202 B&K 4226 1774068 17 MAR 2020 17 MAR 202 B&K 4231 1770857 11 SEP 2019 11 SEP 202 HP 34401A MY45023668 05 FEB 2020 05 FEB 202 HP 3458A 2823A07179 24 JUL 2019 24 JUL 202 Performed in Compliance with ANSI, NCSL Z-540-1, 1994 and ISO 17025, ISO 9001:2015 Certification NQA No. 11252	K 1051 1777523 30 SEP 2019 30 SEP 2020 K 2636 1423390 02 JAN 2020 02 JAN 2021 K 4226 1774068 17 MAR 2020 17 MAR 2022 K 4231 1770857 11 SEP 2019 11 SEP 2020 34401A MY45023668 05 FEB 2020 05 FEB 2021 3458A 2823A07179 24 JUL 2019 24 JUL 2020 Performed in Compliance with ANSI, NCSL Z-540-1, 1994 and ISO 17025, ISO 9001:2015 Certification NQA No. 11252 *References are traceable to NIST (National Institute of Standards and Technology). te: For calibration data see enclosed pages. e data represent both "as found" and "as left" condition. ference Test Procedure: ACCT Procedure 812-820 Version 3.5.1.	B&K 1051 1777523 30 SEP 2019 30 SEP 202 B&K 2636 1423390 02 JAN 2020 02 JAN 202	1051177752330 SEP 201930 SEP 20202636142339002 JAN 202002 JAN 20214226177406817 MAR 202017 MAR 20214231177085711 SEP 201911 SEP 202034401AMY4502366805 FEB 202005 FEB 20213458A2823A0717924 JUL 201924 JUL 2020vformed in Compliance with ANSI, NCSL Z-540-1, 19941994	B&K 1051 1777523 30 SEP 2019 30 SEP 2020 B&K 2636 1423390 02 JAN 2020 02 JAN 2021 B&K 4226 1774068 17 MAR 2020 17 MAR 2021 B&K 4231 1770857 11 SEP 2019 11 SEP 2020 HP 34401A MY45023668 05 FEB 2020 05 FEB 2021 HP 3458A 2823A07179 24 JUL 2019 24 JUL 2020 Performed in Compliance with ANSI, NCSL Z-540-1, 1994 and ISO 17025, ISO 9001:2015 Certification NQA No. 11252 *References are traceable to NIST (National Institute of Standards and Technology). Note: For calibration data see enclosed pages. Value 2000 Value 2000	3&K 1051 1777523 30 SEP 2019 30 SEP 2020 3&K 2636 1423390 02 JAN 2020 02 JAN 2021 3&K 4226 1774068 17 MAR 2020 17 MAR 2021 3&K 4226 1774068 17 MAR 2020 17 MAR 2021 3&K 4231 1770857 11 SEP 2019 11 SEP 2020 IP 34401A MY45023668 05 FEB 2020 05 FEB 2021 IP 3458A 2823A07179 24 JUL 2019 24 JUL 2020 Performed in Compliance with ANSI, NCSL Z-540-1, 1994 and ISO 17025, ISO 9001:2015 Certification NQA No. 11252 *References are traceable to NIST (National Institute of Standards and Technology). Note: For calibration data see enclosed pages. Che data represent both "as found" and "as left" condition.	kK 1051 1777523 30 SEP 2019 30 SEP 2020 kK 2636 1423390 02 JAN 2020 02 JAN 2021 kK 4226 1774068 17 MAR 2020 17 MAR 2021 kK 4226 1774068 17 MAR 2020 17 MAR 2021 kK 4231 1770857 11 SEP 2019 11 SEP 2020 o 34401A MY45023668 05 FEB 2020 05 FEB 2021 o 3458A 2823A07179 24 JUL 2019 24 JUL 2020 Performed in Compliance with ANSI, NCSL Z-540-1, 1994 and ISO 17025, ISO 9001:2015 Certification NQA No. 11252 *References are traceable to NIST (National Institute of Standards and Technology). otte: For calibration data see enclosed pages. te data represent both "as found" and "as left" condition. otte: Forcedure: ACCT Procedure 812-820 Version 3.5.1.	Certified References*	
B&K 2636 1423390 02 JAN 2020 02 JAN 200 B&K 4226 1774068 17 MAR 2020 17 MAR 2020 B&K 4231 1770857 11 SEP 2019 11 SEP 2020 HP 34401A MY45023668 05 FEB 2020 05 FEB 2020 HP 3458A 2823A07179 24 JUL 2019 24 JUL 2020 Performed in Compliance with ANSI, NCSL Z-540-1, 1994 and ISO 17025, ISO 9001:2015 Certification NQA No. 11252	K 2636 1423390 02 JAN 2020 02 JAN 2021 K 4226 1774068 17 MAR 2020 17 MAR 2022 K 4231 1770857 11 SEP 2019 11 SEP 2020 34401A MY45023668 05 FEB 2020 05 FEB 2021 3458A 2823A07179 24 JUL 2019 24 JUL 2020 Performed in Compliance with ANSI, NCSL Z-540-1, 1994 and ISO 17025, ISO 9001:2015 Certification NQA No. 11252 *References are traceable to NIST (National Institute of Standards and Technology). te: For calibration data see enclosed pages. e data represent both "as found" and "as left" condition. ference Test Procedure: ACCT Procedure 812-820 Version 3.5.1.	B&K 2636 1423390 02 JAN 2020 02 JAN 20	2636142339002 JAN 202002 JAN 20214226177406817 MAR 202017 MAR 20214231177085711 SEP 201911 SEP 202034401AMY4502366805 FEB 202005 FEB 20213458A2823A0717924 JUL 201924 JUL 2020orformed in Compliance with ANSI, NCSL Z-540-1, 19941994	B&K 2636 1423390 02 JAN 2020 02 JAN 2021 B&K 4226 1774068 17 MAR 2020 17 MAR 2020 B&K 4231 1770857 11 SEP 2019 11 SEP 2020 HP 34401A MY45023668 05 FEB 2020 05 FEB 2021 HP 3458A 2823A07179 24 JUL 2019 24 JUL 2020 Performed in Compliance with ANSI, NCSL Z-540-1, 1994 and ISO 17025, ISO 9001:2015 Certification NQA No. 11252 *References are traceable to NIST (National Institute of Standards and Technology). Note: For calibration data see enclosed pages.	3&K 2636 1423390 02 JAN 2020 02 JAN 2021 3&K 4226 1774068 17 MAR 2020 17 MAR 2021 3&K 4231 1770857 11 SEP 2019 11 SEP 2020 4P 34401A MY45023668 05 FEB 2020 05 FEB 2021 4P 3458A 2823A07179 24 JUL 2019 24 JUL 2020 Performed in Compliance with ANSI, NCSL Z-540-1, 1994 and ISO 17025, ISO 9001:2015 Certification NQA No. 11252 *References are traceable to NIST (National Institute of Standards and Technology). Note: For calibration data see enclosed pages. Che data represent both "as found" and "as left" condition.	eK 2636 1423390 02 JAN 2020 02 JAN 2021 eK 4226 1774068 17 MAR 2020 17 MAR 2021 eK 4231 1770857 11 SEP 2019 11 SEP 2020 o 34401A MY45023668 05 FEB 2020 05 FEB 2021 o 3458A 2823A07179 24 JUL 2019 24 JUL 2020 Performed in Compliance with ANSI, NCSL Z-540-1, 1994 and ISO 17025, ISO 9001:2015 Certification NQA No. 11252 *References are traceable to NIST (National Institute of Standards and Technology). ote: For calibration data see enclosed pages.		
B&K 4226 1774068 17 MAR 2020 17 MAR 2020 B&K 4231 1770857 11 SEP 2019 11 SEP 2020 HP 34401A MY45023668 05 FEB 2020 05 FEB 2020 HP 3458A 2823A07179 24 JUL 2019 24 JUL 2020 Performed in Compliance with ANSI, NCSL Z-540-1, 1994 and ISO 17025, ISO 9001:2015 Certification NQA No. 11252	K4226177406817 MAR 202017 MAR 2020K4231177085711 SEP 201911 SEP 202034401AMY4502366805 FEB 202005 FEB 20213458A2823A0717924 JUL 201924 JUL 2020Performed in Compliance with ANSI, NCSL Z-540-1, 1994and ISO 17025, ISO 9001:2015Certification NQA No. 11252*References are traceable to NIST (National Institute of Standards and Technology).te: For calibration data see enclosed pages.edata represent both "as found" and "as left" condition.ference Test Procedure:ACCT Procedure 812-820 Version 3.5.1.		4226177406817 MAR 202017 MAR 20214231177085711 SEP 201911 SEP 202034401AMY4502366805 FEB 202005 FEB 20213458A2823A0717924 JUL 201924 JUL 2020orformed in Compliance with ANSI, NCSL Z-540-1, 19941994	B&K 4226 1774068 17 MAR 2020 17 MAR 2020 B&K 4231 1770857 11 SEP 2019 11 SEP 2020 HP 34401A MY45023668 05 FEB 2020 05 FEB 2021 HP 3458A 2823A07179 24 JUL 2019 24 JUL 2020 Performed in Compliance with ANSI, NCSL Z-540-1, 1994 and ISO 17025, ISO 9001:2015 Certification NQA No. 11252 *References are traceable to NIST (National Institute of Standards and Technology). Note: For calibration data see enclosed pages.	3&K 4226 1774068 17 MAR 2020 17 MAR 2021 3&K 4231 1770857 11 SEP 2019 11 SEP 2020 IP 34401A MY45023668 05 FEB 2020 05 FEB 2021 IP 3458A 2823A07179 24 JUL 2019 24 JUL 2020 Performed in Compliance with ANSI, NCSL Z-540-1, 1994 and ISO 17025, ISO 9001:2015 Certification NQA No. 11252 *References are traceable to NIST (National Institute of Standards and Technology). Note: For calibration data see enclosed pages. Che data represent both "as found" and "as left" condition. Ket and "and "as left" condition.	eK 4226 1774068 17 MAR 2020 17 MAR 2021 eK 4231 1770857 11 SEP 2019 11 SEP 2020 o 34401A MY45023668 05 FEB 2020 05 FEB 2021 o 3458A 2823A07179 24 JUL 2019 24 JUL 2020 Performed in Compliance with ANSI, NCSL Z-540-1, 1994 and ISO 17025, ISO 9001:2015 Certification NQA No. 11252 *References are traceable to NIST (National Institute of Standards and Technology). other is found" and "as left" condition. other edata represent both "as found" and "as left" condition. other is state in the state in the state is state in the state is state in the state is state in the state in the state is state in the state in		
B&K 4231 1770857 11 SEP 2019 11 SEP 202 HP 34401A MY45023668 05 FEB 2020 05 FEB 202 HP 3458A 2823A07179 24 JUL 2019 24 JUL 202 Performed in Compliance with ANSI, NCSL Z-540-1, 1994 and ISO 17025, ISO 9001:2015 Certification NQA No. 11252	K 4231 1770857 11 SEP 2019 11 SEP 2020 34401A MY45023668 05 FEB 2020 05 FEB 2021 3458A 2823A07179 24 JUL 2019 24 JUL 2020 Performed in Compliance with ANSI, NCSL Z-540-1, 1994 and ISO 17025, ISO 9001:2015 Certification NQA No. 11252 *References are traceable to NIST (National Institute of Standards and Technology). te: For calibration data see enclosed pages. e data represent both "as found" and "as left" condition. ference Test Procedure: ACCT Procedure 812-820 Version 3.5.1.		4231177085711 SEP 201911 SEP 202034401AMY4502366805 FEB 202005 FEB 20213458A2823A0717924 JUL 201924 JUL 2020orformed in Compliance with ANSI, NCSL Z-540-1, 199424 JUL 2020	B&K4231177085711 SEP 201911 SEP 2020HP34401AMY4502366805 FEB 202005 FEB 2021HP3458A2823A0717924 JUL 201924 JUL 2020Performed in Compliance with ANSI, NCSL Z-540-1, 1994and ISO 17025, ISO 9001:2015Certification NQA No. 11252*References are traceable to NIST (National Institute of Standards and Technology).Note: For calibration data see enclosed pages.	3&K 4231 1770857 11 SEP 2019 11 SEP 2020 IP 34401A MY45023668 05 FEB 2020 05 FEB 2021 IP 3458A 2823A07179 24 JUL 2019 24 JUL 2020 Performed in Compliance with ANSI, NCSL Z-540-1, 1994 and ISO 17025, ISO 9001:2015 Certification NQA No. 11252 *References are traceable to NIST (National Institute of Standards and Technology). Note: For calibration data see enclosed pages. Che data represent both "as found" and "as left" condition.	kK 4231 1770857 11 SEP 2019 11 SEP 2020 9 34401A MY45023668 05 FEB 2020 05 FEB 2021 9 3458A 2823A07179 24 JUL 2019 24 JUL 2020 9 9 24 JUL 2019 24 JUL 2020 9 9 24 JUL 2019 24 JUL 2020 9 9 2001:2015 Certification NQA No. 11252 *References are traceable to NIST (National Institute of Standards and Technology). 24 ote: For calibration data see enclosed pages. 24 10 24 24 11 25 *References are traceable to NIST (National Institute of Standards and Technology). ote: For calibration data see enclosed pages. 24 12 4 24 13 25 5 14 26 26 15 10 24 16 26 27 17 20 24 18 20 24 19 24 20 10 25 10 115 25 10		
HP 34401A MY45023668 05 FEB 2020 05 FEB 20 HP 3458A 2823A07179 24 JUL 2019 24 JUL 202 Performed in Compliance with ANSI, NCSL Z-540-1, 1994 and ISO 17025, ISO 9001:2015 Certification NQA No. 11252	34401A MY45023668 05 FEB 2020 05 FEB 2021 3458A 2823A07179 24 JUL 2019 24 JUL 2020 Performed in Compliance with ANSI, NCSL Z-540-1, 1994 and ISO 17025, ISO 9001:2015 Certification NQA No. 11252 *References are traceable to NIST (National Institute of Standards and Technology). te: For calibration data see enclosed pages. e data represent both "as found" and "as left" condition. ference Test Procedure: ACCT Procedure 812-820 Version 3.5.1.		34401A MY45023668 05 FEB 2020 05 FEB 2021 3458A 2823A07179 24 JUL 2019 24 JUL 2020 rformed in Compliance with ANSI, NCSL Z-540-1, 1994 24 JUL 2020 24 JUL 2020	HP 34401A MY45023668 05 FEB 2020 05 FEB 2021 HP 3458A 2823A07179 24 JUL 2019 24 JUL 2020 Performed in Compliance with ANSI, NCSL Z-540-1, 1994 and ISO 17025, ISO 9001:2015 Certification NQA No. 11252 *References are traceable to NIST (National Institute of Standards and Technology). Note: For calibration data see enclosed pages.	IP 34401A MY45023668 05 FEB 2020 05 FEB 2021 IP 3458A 2823A07179 24 JUL 2019 24 JUL 2020 Performed in Compliance with ANSI, NCSL Z-540-1, 1994 and ISO 17025, ISO 9001:2015 Certification NQA No. 11252 *References are traceable to NIST (National Institute of Standards and Technology). Note: For calibration data see enclosed pages. Che data represent both "as found" and "as left" condition.	34401A MY45023668 05 FEB 2020 05 FEB 2021 3458A 2823A07179 24 JUL 2019 24 JUL 2020 Performed in Compliance with ANSI, NCSL Z-540-1, 1994 and ISO 17025, ISO 9001:2015 Certification NQA No. 11252 *References are traceable to NIST (National Institute of Standards and Technology). ote: For calibration data see enclosed pages. te data represent both "as found" and "as left" condition. ofference Test Procedure: ACCT Procedure 812-820 Version 3.5.1.		
HP 3458A 2823A07179 24 JUL 2019 24 JUL 202 Performed in Compliance with ANSI, NCSL Z-540-1, 1994 and ISO 17025, ISO 9001:2015 Certification NQA No. 11252	3458A 2823A07179 24 JUL 2019 24 JUL 2020 Performed in Compliance with ANSI, NCSL Z-540-1, 1994 and ISO 17025, ISO 9001:2015 Certification NQA No. 11252 *References are traceable to NIST (National Institute of Standards and Technology). te: For calibration data see enclosed pages. e data represent both "as found" and "as left" condition. ference Test Procedure: ACCT Procedure 812-820 Version 3.5.1.	안사가 이 같은 것이 같은 것은 것이 가지 않는 것이 같은 것이 같은 것이 있는 것이 가지 않는 것이 있다. 이 것이 가지 않는 것이 같이 많이 많이 많이 많이 없다. 나는 것이 있는 것이 없는 것이 없 않는 것이 없는 것이 않는 것 않는 것	3458A 2823A07179 24 JUL 2019 24 JUL 2020 rformed in Compliance with ANSI, NCSL Z-540-1, 1994 24 JUL 2020 24 JUL 2020	HP 3458A 2823A07179 24 JUL 2019 24 JUL 2020 Performed in Compliance with ANSI, NCSL Z-540-1, 1994 and ISO 17025, ISO 9001:2015 Certification NQA No. 11252 *References are traceable to NIST (National Institute of Standards and Technology). Note: For calibration data see enclosed pages.	HP 3458A 2823A07179 24 JUL 2019 24 JUL 2020 Performed in Compliance with ANSI, NCSL Z-540-1, 1994 and ISO 17025, ISO 9001:2015 Certification NQA No. 11252 *References are traceable to NIST (National Institute of Standards and Technology). Note: For calibration data see enclosed pages. Che data represent both "as found" and "as left" condition.	9 3458A 2823A07179 24 JUL 2019 24 JUL 2020 Performed in Compliance with ANSI, NCSL Z-540-1, 1994 and ISO 17025, ISO 9001:2015 Certification NQA No. 11252 *References are traceable to NIST (National Institute of Standards and Technology). Standards and Technology). ote: For calibration data see enclosed pages. see data represent both "as found" and "as left" condition. ofference Test Procedure: ACCT Procedure 812-820 Version 3.5.1.		
Performed in Compliance with ANSI, NCSL Z-540-1, 1994 and ISO 17025, ISO 9001:2015 Certification NQA No. 11252	Performed in Compliance with ANSI, NCSL Z-540-1, 1994 and ISO 17025, ISO 9001:2015 Certification NQA No. 11252 *References are traceable to NIST (National Institute of Standards and Technology). te: For calibration data see enclosed pages. e data represent both "as found" and "as left" condition. ference Test Procedure: ACCT Procedure 812-820 Version 3.5.1.		rformed in Compliance with ANSI, NCSL Z-540-1, 1994	Performed in Compliance with ANSI, NCSL Z-540-1, 1994 and ISO 17025, ISO 9001:2015 Certification NQA No. 11252 *References are traceable to NIST (National Institute of Standards and Technology). Note: For calibration data see enclosed pages.	Performed in Compliance with ANSI, NCSL Z-540-1, 1994 and ISO 17025, ISO 9001:2015 Certification NQA No. 11252 *References are traceable to NIST (National Institute of Standards and Technology). Note: For calibration data see enclosed pages. The data represent both "as found" and "as left" condition.	Performed in Compliance with ANSI, NCSL Z-540-1, 1994 and ISO 17025, ISO 9001:2015 Certification NQA No. 11252 *References are traceable to NIST (National Institute of Standards and Technology). ote: For calibration data see enclosed pages. te data represent both "as found" and "as left" condition. ofference Test Procedure: ACCT Procedure 812-820 Version 3.5.1.		
and ISO 17025, ISO 9001:2015 Certification NQA No. 11252	and ISO 17025, ISO 9001:2015 Certification NQA No. 11252 *References are traceable to NIST (National Institute of Standards and Technology). te: For calibration data see enclosed pages. e data represent both "as found" and "as left" condition. ference Test Procedure: ACCT Procedure 812-820 Version 3.5.1.			and ISO 17025, ISO 9001:2015 Certification NQA No. 11252 *References are traceable to NIST (National Institute of Standards and Technology). Note: For calibration data see enclosed pages.	and ISO 17025, ISO 9001:2015 Certification NQA No. 11252 *References are traceable to NIST (National Institute of Standards and Technology). Note: For calibration data see enclosed pages. The data represent both "as found" and "as left" condition.	and ISO 17025, ISO 9001:2015 Certification NQA No. 11252 *References are traceable to NIST (National Institute of Standards and Technology). ote: For calibration data see enclosed pages. the data represent both "as found" and "as left" condition. ofference Test Procedure: ACCT Procedure 812-820 Version 3.5.1.		2020
	*References are traceable to NIST (National Institute of Standards and Technology). te: For calibration data see enclosed pages. e data represent both "as found" and "as left" condition. ference Test Procedure: ACCT Procedure 812-820 Version 3.5.1.		a ISO 17025, ISO 9001:2015 Certification NOA No. 11252	*References are traceable to NIST (National Institute of Standards and Technology). Note: For calibration data see enclosed pages.	*References are traceable to NIST (National Institute of Standards and Technology). Note: For calibration data see enclosed pages. The data represent both "as found" and "as left" condition.	*References are traceable to NIST (National Institute of Standards and Technology). ote: For calibration data see enclosed pages. the data represent both "as found" and "as left" condition. oference Test Procedure: ACCT Procedure 812-820 Version 3.5.1.		
	te: For calibration data see enclosed pages. e data represent both "as found" and "as left" condition. ference Test Procedure: ACCT Procedure 812-820 Version 3.5.1.			Note: For calibration data see enclosed pages.	Note: For calibration data see enclosed pages. The data represent both "as found" and "as left" condition.	ote: For calibration data see enclosed pages. le data represent both "as found" and "as left" condition. ference Test Procedure: ACCT Procedure 812-820 Version 3.5.1.		
	e data represent both "as found" and "as left" condition. ference Test Procedure: ACCT Procedure 812-820 Version 3.5.1.				The data represent both "as found" and "as left" condition.	te data represent both "as found" and "as left" condition. Seference Test Procedure: ACCT Procedure 812-820 Version 3.5.1.		
			calibration data see enclosed pages.	The data represent both "as found" and "as left" condition.	Reference Test Procedure: ACCT Procedure 812-820 Version 3.5.1.		The data represent both "as found" and "as left" condition.	
Reference Test Procedure: ACCT Procedure 812-820 Version 3.5.1.		Reference Test Procedure: ACCT Procedure 812-820 Version 3.5.1.		Reference Test Procedure: ACCT Procedure 812-820 Version 3.5.1.		mperature Relative Humidity Barometric Pressure	Reference Test Procedure: ACCT Procedure 812-820 Version 3.5.1.	
Temperature Delative Humidity Decomptain Decomptain	nerature Palative Humidity Decomptain Decomptain	Tamparatura Dalatina Humiditu Davamatula Desagura	represent both "as found" and "as left" condition.	Temperatura Delativa Humidity Decomatria Decomatria	Comparatura Delativa Humidity Decomatric Decours	inperature Relative runniuny Darometric Pressure	Temperature Delative Unmidity Descentric Descent	0
	inperature inclusive fruinduty Datometric Pressure		represent both "as found" and "as left" condition. • Test Procedure: ACCT Procedure 812-820 Version 3.5.1.					5
		73%	represent both "as found" and "as left" condition. • Test Procedure: ACCT Procedure 812-820 Version 3.5.1. ure Relative Humidity Barometric Pressure	25 C 59 76 909.90 IIF a Note: This calibration report shall not be reproduced, except in full, without written consent by Odin Metrology, In		40 U 07 /0 707.70 IPA	J7 /0 709.90 IPA	
Note: For calibration data see enclosed pages. The data represent both "as found" and "as left" condition. Reference Test Procedure: ACCT Procedure 812-820 Version 3.5.1. Temperature Relative Humidity Barometric Pressure	nperature Relative Humidity Barometric Pressure	*References are traceable to NIST (National Institute of Standards and Technology). Note: For calibration data see enclosed pages. The data represent both "as found" and "as left" condition. Reference Test Procedure: ACCT Procedure 812-820 Version 3.5.1. Temperature Relative Humidity Barometric Pressure	eferences are traceable to NIST (National Institute of Standards and Technology).	Reference Test Procedure: ACCT Procedure 812-820 Version 3.5.1. Temperature Relative Humidity Barometric Pressure 23°C 39 % 989.96 hPa			*References are traceable to NIST (National Institute of Standards and Technology). Note: For calibration data see enclosed pages. The data represent both "as found" and "as left" condition. Reference Test Procedure: ACCT Procedure 812-820 Version 3.5.1. Temperature Relative Humidity Barometric Pressure	
		60.0/ 000.0/1D	represent both "as found" and "as left" condition. • Test Procedure: ACCT Procedure 812-820 Version 3.5.1. ure Relative Humidity Barometric Pressure		60.0/ 000.0/1D	23° C 39 % 989.96 hPa	23 °C 39 % 989.96 hPa	
	e data represent both "as found" and "as left" condition. ference Test Procedure: ACCT Procedure 812-820 Version 3.5.1.				he data represent both "as found" and "as left" condition.	te data represent both "as found" and "as left" condition. Seference Test Procedure: ACCT Procedure 812-820 Version 3.5.1.		
	ference Test Procedure: ACCT Procedure 812-820 Version 3.5.1.		calibration data see enclosed pages.	the data represent both "as found" and "as left" condition.		ference Test Procedure: ACCT Procedure 812-820 Version 3.5.1.		
Actorence rest procedure: ACC1 procedure 812-820 version 3.5.1.		Activitience rest procedure: ACCI procedure 812-820 version 3.5.1.	represent both "as found" and "as left" condition.	Actorence rest Procedure: AUCI Procedure 812-820 Version 3.3.1.		mperature Relative Humidity Barometric Pressure	Actorence rest procedure: ACC1 procedure 812-820 version 3.3.1.	
Temperature Relative Humidity Barometric Pressure	nperature Relative Humidity Barometric Pressure	Temperature Relative Humidity Barometric Pressure	represent both "as found" and "as left" condition.	Temperature Relative Humidity Barometric Pressure	Cemperature Relative Humidity Barometric Pressure		Temperature Relative Humidity Barometric Pressur	e
			represent both "as found" and "as left" condition. • Test Procedure: ACCT Procedure 812-820 Version 3.5.1.					2

	CEDT	FICATE OF O	ATIDDA	TION
	CERI			TION
		# 25634	-4	
		FOR LARSON	DAVIS	
	1/2" MI	CROPHONE H	REAMPI	LIFIER
Mode	PRM828		Serial	No. 1891
			ID No	
Custo	mer: Parsons	1		
		na, CA 91124	P.O. N	No. Verbal/M. Sharp
1		l met Larson Davis spec cording to the Reference		
on	02 JUN 202	0	BY	HAROLD LYNCH Service Manager
	As receiv	ved and as left conditior Re-calibration due on:		ication.
Certified Ref	erences*			1.127.42
Mfg.	Type	Serial No.	Cal Date	Due Date
3&K	4155	1593777	24 APR 2020	24 APR 2021
B&K	1051	1777523	30 SEP 2019	
3&K	2636	1423390	02 JAN 2020	
3&K	4226	1774068	17 MAR 202	
3&K	4231	1770857	11 SEP 2019	
HP	34401A	MY45023668	05 FEB 2020	
and IS	SO 17025, ISO	2823A07179 iance with ANSI, NCSL 2 9001:2015 Certification	NQA No. 11252	
		ble to NIST (National Institu see enclosed pages.	te of Standards and	rechnology).
		s found" and "as left."		
		ACCT Procedure PR	M828 Version	0.0.1.
Temperature		Relative Humidity	Ba	rometric Pressure
23°C		39 %		989.96 hPa
Note: This calibr Signed	henved In O CALIBR	not be reproduced, except in fu DIN METROL tation of sound & vibrat ONEJO ROAD, SUITE 125 PHONE: (805) 375-0830 FA	OGY, INC ION INSTRUMENTA HOUSAND OAKS	ATION
Doc. Rev. 16 Feb 2				Page 1 of 2

	CERT	IFICATE OF C	ALIBRA	TION
	CLINI	# 25634-		
		이 이 이 가지 않는 것이 같다.		
		FOR LARSON	DAVIS	
	1/2" MI	CROPHONE P	REAMPI	LIFIER
Mode	el PRM828		Serial	No. 1901
			ID No	
Custo	omer: Parson	s		
	Pasado	ena, CA 91124	P.O. 1	No. Verbal/M. Sharp
		d met Larson Davis speci cording to the Reference		
on	02 JUN 202	20	BY	HAROLD LYNCH Service Manager
	As recei	ived and as left condition Re-calibration due on:		ication.
Certified Re	ferences*			
Mfg.	Type	Serial No.	Cal Date	Due Date
3&K	4155	1593777	24 APR 2020	24 APR 2021
3&K	1051	1777523	30 SEP 2019	30 SEP 2020
&K	2636	1423390	02 JAN 2020	02 JAN 2021
8&K	4226	1774068	17 MAR 202	0 17 MAR 2021
3&K	4231	1770857	11 SEP 2019	11 SEP 2020
P	34401A	MY45023668	05 FEB 2020	
IP	3458A	2823A07179	24 JUL 2019	
and Is	SO 17025, ISO	liance with ANSI, NCSL 2 9001:2015 Certification able to NIST (National Institut	NQA No. 11252	l Technology).
		see enclosed pages.		
2019		is found" and "as left."		
Reference To	est Procedure	: ACCT Procedure PR	M828 Version	0.0.1.
Temperature 23°C		Relative Humidity 39 %	Ba	rometric Pressure 989.96 hPa
Note: This calibr	ration report shall funct Ly N CALIB		, without written co. OGY, INC ON INSTRUMENTA HOUSAND OAKS	989.96 hPa nsent by Odin Metrology, Inc.





Odin Metrology, Inc. Calibration of Sound & Vibration Instruments

Certificate Number: 25218-7

ġ

No

No

Page 1 of 2

Doc. Rev. 21 Nov 2019

12412412412

Certificate of Calibration for Larson Davis Acoustic Calibrator

This calibration is performed by comparison with the following reference standards:

Type No.	4228	4228
Serial No.	1681331	2127028
Calibrated by	TE	TE
Cal Date	06 JUN 2019	06 JUN 2019
Due Date	06 JUN 2020	06 JUN 2020

a)

Estimated uncertainty of comparison: ± 0.05 dB Estimated uncertainty of calibration service for standard b) pistonphone: ± 0.06 dB

Total uncertainty: $\sqrt{a^2 + b^2} = \pm 0.08 \text{ dB}$ C)

Expanded uncertainty (coverage factor k = 2 for 95% confidence d) level): = ± 0.16 dB

This acoustic calibrator has been calibrated using standards with values traceable to the National Institute of Standards and Technology. This calibration is traceable to NIST Test Number TN-683/286992-15.

CONDITIO	N OF TEST	
Ambient Pressure	984.08	hPa
Temperature	23	°C
Relative Humidity	34	%
Date of Calibration	21 NOV	2019
Re-calibration due on	21 NOV	2020

The calibration of this acoustic calibrator was performed using a test system conforming to the requirements of ANSI/NCSLZ540-1, 1994, ISO 17025, and ISO 9001:2015, Certification NQA No. 11252.

Huvelly Calibration performed by

Harold Lynch, Service Manager

ODIN METROLOGY, INC. 3533 OLD CONEJO ROAD, SUITE 125 THOUSAND OAKS, CA 91320 PHONE: (805) 375-0830; FAX: (805) 375-0405

Note: This calibration report shall not be reproduced, except in full, without written consent of Odin Metrology, Inc.

Calibrator type Serial no. Submitted by Purchase order no. Asset no.

CA250 2480 Parsons Pasadena, CA 91124 Verbal/Matthew Sharp N/A

This calibrator has been found to perform within the specifications listed below at the normalized conditions stated.

SPL produced in coupler terminated by a loading volume of a ½" microphone	114 ± 0.2 dB
Frequency	250 Hz ± 1%
Distortion	< 3%
At 1 013 hPa 20°C and 6	5% relative humidity

PERFORM	ANCE AS RECEIVED	D C	
Frequency	251.04	Hz	
SPL	114.00	dB	
Distortion	0.6	%	
Battery Voltage	9.6	V	

Was adjustment performed? Were batteries replaced?

FIN	AL PERFORMANCE	a second and a second	
Frequency	251.04	Hz	-
SPL	114.00	dB	
Distortion	0.6	%	

Note: This calibrator was within manufacturer's specifications as received.

Appendix CModel Validation, Existing, and Future Traffic Data

Table C-1. Noise Model Validation Traffic Counts

	Number	Total Peak	Travel	Volume	s by Vehicl	е Туре	
Description of Traffic Lane	of Lanes	Hour Trattic	Speeds, mph	Cars	Medium Trucks	Heavy Trucks	
Hourly Traffic Counts for Measurements ST1 & ST3 dated 6/23/21 from 10:00 to 10:20							
NB Devlin Road	1	231	45	222	9	0	
SB Devlin Road	1	396	45	387	6	3	
Hourly Traffic Counts for Measurements ST2 & ST4 dated 6/23/21 from 9:20 to 9:40							

NB Devlin Road	1	249	45	237	6	6
SB Devlin Road	1	387	45	378	9	0

Table C-2. Existing (2022) Modeled Traffic Volumes

	Number	Travel	Volume	s by Vehicl	е Туре	
Description of Traffic Lane	of Lanes	Hour Traffic	Speeds, mph	Cars	Medium Trucks	Heavy Trucks
Devlin Road - Linton Hall Road to Pike Branch/Fog Lighy	Way					
NB Devlin Road	1	352	41	338	14	3
SB Devlin Road	1	841	37	792	49	7
Devlin Road - Pike Branch/Fog Lighy Way to Wellington Road						
NB Devlin Road	1	434	41	404	30	5
SB Devlin Road	1	804	38	786	18	5

	Number	Total Peak	Travel	Volume	s by Vehicl	е Туре
Description of Traffic Lane	of Lanes	Hour Traffic Volumes	Speeds, mph	Cars	Medium Trucks	Heavy Trucks
Devlin Road - Linton Hall Road to Pike Branch/Fog Lighy	Way					
NB Devlin Road	2	698	43	669	24	5
NB Delvin Road Lane 1	1	348		334	12	2
NB Delvin Road Lane 2	1	349		335	12	3
SB Devlin Road	2	1,463	41	1,366	85	12
SB Delvin Road Lane 1	1	731		683	42	6
SB Delvin Road Lane 2	1	732		683	43	6
Devlin Road - Pike Branch/Fog Lighy Way to Wellington	Road					
NB Devlin Road	2	759	43	698	52	9
NB Delvin Road Lane 1	1	379		349	26	4
NB Delvin Road Lane 2	1	380		349	26	5
SB Devlin Road	2	1,396	42	1,356	31	9
SB Delvin Road Lane 1	1	697		678	15	4
SB Delvin Road Lane 2	1	698		678	16	5

Table C-3. Build (2045) Modeled Traffic Volumes

Appendix DWarranted, Feasible, and Reasonable Worksheets

Date:		08/31/2022					
Pro	ject No. and UPC:	0621-076-605-C501 UPC118253					
Сот	unty:	Prince William County					
Fac	eility:	Devlin Road					
Bar	rier System ID:	Barrier A					
Noise Abatement Category(s)		NAC B					
Cor	mmunity Name and/or CNE#	CNE A					
Design phase:		Preliminary Design	✓ Final Design				
W a 1.	the date the building permitb. Date of approval for the	nitted. (Per 23CFR 772 this is it was issued). Categorical Exclusion (CE),	1985				
	Impact (FONSI):), or Finding of No Significant	September 21, 1994				
abatement is not warrante and answer "no" to warra this decision, state that "		d. Proceed to "Decision" block the question. As the reason for Community was permitted after f CE, ROD, or FONSI, as	Ves	🗌 No			
2.	exceed the Noise Abateme	noise levels to approach or	✓ Yes	□ No ✔ No			
Fea	asibility						
1.	Impacted receptor units						
		Number of impacted receptor units:					
	more insertion loss (IL):	ptor units receiving 5 dBA or	8				
	c. Percentage of impacted re or more IL	ceptor units receiving 5 dB(A)	100%				
	d. Is the percentage 50 or gre	ater?	Ves Yes	🗌 No			

2	Will placement of the noise barrier cause engineering or safety conflicts, e.g. drainage or site distance issues?	Yes	🖌 No
3	Will placement of the noise barrier restrict access to vehicular or pedestrian travel?	Yes	🖌 No
4	Will placement of the noise barrier conflict with existing utility locations?	Yes	V No
Rea	isonableness		
1.	Cost-Benefit Factors		
	a. Surface Area (Total square foot) of the proposed noise barrier. (ft ²)	12,908	
	b. Impacted noise sensitive receptor(s) receiving 5 dB(A) IL or more.	8	
	c. Non-impacted noise sensitive receptor(s) receiving 5 dB(A) IL or	G	
	more. d. Total number of benefited receptors.	6 14	
	 e. Surface Area per benefited receptors. 	922	
	f. Is (1e) less than or equal to the maximum square feet per benefited	522	
	receptor (MaxSF/BR) value of 1600?	Yes	
	g. Does the barrier provide an IL of at least 7 dB(A) for at least one		
	impacted receptor in the design year?	Yes	
2.	Community Desires Related to the Barrier a. Do at least 50 percent of the benefited receptor unit owner(s) and renters desire the noise barrier? If yes, continue to "decision" block. If no, the barrier can be considered not to be reasonable. Proceed to "decision" block and answer "no" to reasonableness question. As the reason for this decision, state that "The majority of the impacted receptor unit owners do not desire the barrier."	🗌 Yes	🗌 No
3.	Additional Noise Barrier Details	000 Ft	
	a. Length of the proposed noise barrier	922 Ft	
	b Height range of the proposed noise barrier	14 Ft	
	c. Average height of the proposed noise barrier	14 Ft	
	d Cost per square foot. $(\$/ft^2)$	\$42	
	e. Total Barrier Cost (\$)	\$542,136	
	f. Additional comments (if applicable)		
	g. Barrier material	Absorptive	Reflective
	Desision		
Le JI	Decision	Г	
	ne Noise Barrier(s) WARRANTED?	=	_ No No
	ne Noise Barrier(s) REASONABLE?		
10 61		- L	_ *··
Ado	litional Reasons for Decision:		

Date:		08/31/2022					
Pro	ject No. and UPC:	0621-076-605-C501 UPC118253					
Сот	unty:	Prince William County					
Fac	eility:	Devlin Road					
Bar	rier System ID:	Barrier B					
Noise Abatement Category(s) Community Name and/or CNE# Design phase:		NAC B					
		CNE B					
		Preliminary Design	✓ Final Design				
	urranted						
1.	the date the building permi	hitted. (Per 23CFR 772 this is t was issued).	1985				
Impact (FONSI): c. Does the date in 1.a preceproceed to Warranted Item abatement is not warranted and answer "no" to warrant this decision, state that "C		, or Finding of No Significant	September 21, 1994				
		ede the date in 1.b? If yes, 2. If no, consideration of noise l. Proceed to "Decision" block atted question. As the reason for Community was permitted after f CE, ROD, or FONSI, as	🖌 Yes	🗌 No			
2.	Criteria requiring considerationa. Project causes design year exceed the Noise Abatementb. Project causes a substantial more?	noise levels to approach or nt Criteria?	✓ Yes	□ No ✔ No			
Fea	asibility						
1.	Impacted receptor units a. Number of impacted recept		11				
	more insertion loss (IL):	ptor units receiving 5 dBA or					
	c. Percentage of impacted re- or more IL	ceptor units receiving 5 dB(A)	100%				
	d. Is the percentage 50 or grea	ater?	Yes	🗌 No			

2	Will placement of the noise barrier cause engineering or safety conflicts, e.g. drainage or site distance issues?	🗌 Yes	🖌 No		
3	Will placement of the noise barrier restrict access to vehicular or pedestrian travel?	Yes	🖌 No		
4	Will placement of the noise barrier conflict with existing utility locations?	Yes	V No		
Rea 1.	sonableness Cost-Benefit Factors				
	a. Surface Area (Total square foot) of the proposed noise barrier. (ft ²)	12,832			
	b. Impacted noise sensitive receptor(s) receiving 5 dB(A) IL or more.	11			
	c. Non-impacted noise sensitive receptor(s) receiving 5 dB(A) IL or more.	1			
	d. Total number of benefited receptors.	12			
	e. Surface Area per benefited receptor unit. (ft²/BR)	1,069			
	f. Is (1e) less than or equal to the maximum square feet per benefited receptor (MaxSF/BR) value of 1600?	Yes			
	g. Does the barrier provide an IL of at least 7 dB(A) for at least one impacted receptor in the design year?	Yes			
2.	 Community Desires Related to the Barrier a. Do at least 50 percent of the benefited receptor unit owner(s) and renters desire the noise barrier? If yes, continue to "decision" block. If no, the barrier can be considered not to be reasonable. Proceed to "decision" block and answer "no" to reasonableness question. As the reason for this decision, state that "The majority of the impacted receptor unit owners do not desire the barrier." Additional Noise Barrier Details 	🗌 Yes	🗌 No		
3.	a. Length of the proposed noise barrier	966 Ft			
	b Height range of the proposed noise barrier	12 to 18 Ft			
	c. Average height of the proposed noise barrier	13.3 Ft			
	d Cost per square foot. $(\$/ft^2)$	\$42			
	e. Total Barrier Cost (\$)	\$538,944			
	f. Additional comments (if applicable)				
	g. Barrier material	Absorptive	Reflective		
	Decision				
Is th	ne Noise Barrier(s) WARRANTED? Ne Noise Barrier(s) FEASIBLE? Ne Noise Barrier(s) REASONABLE? ✓ Ye ✓ Ye	s	No No No		
Additional Reasons for Decision:					

Date:		08/31/2022				
Project No. and UPC:		0621-076-605-C501 UPC118253				
County:		Prince William County				
Facility	y:	Devlin Road				
Barrier	· System ID:	Barriers E1 & E2				
Noise .	Abatement Category(s)	NAC B				
Comm	unity Name and/or CNE#	CNE E				
Design	phase:	Preliminary Design	✓ Final Design			
a.	ommunity Documentation (if Date community was perm the date the building permi Date of approval for the Record of Decision (ROD)	hitted. (Per 23CFR 772 this is t was issued).	1985			
 Impact (FONSI): c. Does the date in 1.a precede the date in 1.b? If proceed to Warranted Item 2. If no, consideration of abatement is not warranted. Proceed to "Decision" and answer "no" to warranted question. As the rease this decision, state that "Community was permitted the date of approval of CE, ROD, or FONS appropriate." 		2. If no, consideration of noise l. Proceed to "Decision" block ted question. As the reason for community was permitted after	September 21, 1994	🗌 No		
 Criteria requiring consideration of noise abatement Project causes design year noise levels to approach or exceed the Noise Abatement Criteria? Project causes a substantial noise increase of 10 dBA or more? 			✓ Yes	□ No ✔ No		
Feasib	ility					
a. b.	more insertion loss (IL):	ptor units receiving 5 dBA or ceptor units receiving 5 dB(A)	10 10 100% ✓ Yes	No		

2	Will placement of the noise barrier cause engineering or safety conflicts, e.g. drainage or site distance issues?	🗌 Yes	🖌 No			
3	Will placement of the noise barrier restrict access to vehicular or pedestrian travel?	Yes	🖌 No			
4	Will placement of the noise barrier conflict with existing utility locations?	Yes	🖌 No			
Rea 1.	sonableness Cost-Benefit Factors					
1.	a. Surface Area (Total square foot) of the proposed noise barrier. (ft ²)	12,610				
	b. Impacted noise sensitive receptor(s) receiving 5 dB(A) IL or more.	10				
	c. Non-impacted noise sensitive receptor(s) receiving 5 dB(A) IL or					
	more.	5				
	d. Total number of benefited receptors.	15				
	e. Surface Area per benefited receptor unit. (ft²/BR)	841				
	f. Is (1e) less than or equal to the maximum square feet per benefited $maximum SE(DR)$ value of 16002	Yes				
	receptor (MaxSF/BR) value of 1600? g. Does the barrier provide an IL of at least 7 dB(A) for at least one	165				
	impacted receptor in the design year?	Yes				
2.	Community Desires Related to the Barrier a. Do at least 50 percent of the benefited receptor unit owner(s) and renters desire the noise barrier? If yes, continue to "decision" block. If no, the barrier can be considered not to be reasonable. Proceed to "decision" block and answer "no" to reasonableness question. As the reason for this decision, state that "The majority of the impacted receptor unit owners do not desire the barrier."	🗌 Yes	🗌 No			
3.	Additional Noise Barrier Details					
	a. Length of the proposed noise barrier	1,261 Ft				
	b Height range of the proposed noise barrier	10 Ft				
	c. Average height of the proposed noise barrier	10 Ft				
	d Cost per square foot. $(\$/ft^2)$	\$42				
	e. Total Barrier Cost (\$)	\$529,620				
	f. Additional comments (if applicable)g. Barrier material					
	g. Barrier material	Absorptive	Reflective			
	Decision					
Is t	ne Noise Barrier(s) WARRANTED? ne Noise Barrier(s) FEASIBLE? ne Noise Barrier(s) REASONABLE? ✓ Ye Ye	es [No No No			
Ade	Additional Reasons for Decision:					

Date:		08/31/2022				
Project No. and UPC:		0621-076-605-C501 UPC118253				
County:		Prince William County				
Fac	cility:	Devlin Road				
Baı	rrier System ID:	Barrier F				
No	ise Abatement Category(s)	NAC B				
Co	mmunity Name and/or CNE#	CNE F				
Des	sign phase:	Preliminary Design	✓ Final Design			
W a 1.	arranted Community Documentation (if	famlicable)				
	a. Date community was permitted the building permitted by the date the building permitted by the building permitted by the building permitted by the building between the buildin	nitted. (Per 23CFR 772 this is t was issued).	1985			
	Impact (FONSI):), or Finding of No Significant	September 21, 1994			
c. Does the date in 1.a precede the date in 1.b? I proceed to Warranted Item 2. If no, consideration of abatement is not warranted. Proceed to "Decision and answer "no" to warranted question. As the rea this decision, state that "Community was permitted the date of approval of CE, ROD, or FON appropriate."		2. If no, consideration of noise d. Proceed to "Decision" block need question. As the reason for Community was permitted after	🖌 Yes	🗌 No		
2.	Criteria requiring considerationa. Project causes design year exceed the Noise Abatemeb. Project causes a substantia more?	✔ Yes	□ No ✔ No			
Fea	asibility					
1.	Impacted receptor units					
	· · ·	Number of impacted receptor units:				
b. Number of impacted rece more insertion loss (IL):		nber of impacted receptor units receiving 5 dBA or reinsertion loss (IL):	5			
	c. Percentage of impacted re or more IL	ceptor units receiving 5 dB(A)	100%			
	d. Is the percentage 50 or gre	ater?	Ves Yes	🗌 No		

2	Will placement of the noise barrier cause engineering or safety conflicts, e.g. drainage or site distance issues?	Yes	🖌 No
3	Will placement of the noise barrier restrict access to vehicular or pedestrian travel?	Yes	🖌 No
4	Will placement of the noise barrier conflict with existing utility locations?	Yes	🖌 No
Rea	Isonableness Cost-Benefit Factors		
	a. Surface Area (Total square foot) of the proposed noise barrier. (ft ²)	10,400	
	b. Impacted noise sensitive receptor(s) receiving 5 dB(A) IL or more.	5	
	c. Non-impacted noise sensitive receptor(s) receiving 5 dB(A) IL or		
	more.	13	
	d. Total number of benefited receptors.	18	
	e. Surface Area per benefited receptor unit. (ft²/BR)	578	
	f. Is (1e) less than or equal to the maximum square feet per benefited receptor (MaxSF/BR) value of 1600?	Yes	
	g. Does the barrier provide an IL of at least 7 dB(A) for at least one impacted receptor in the design year?	Yes	
2.	Community Desires Related to the Barrier a. Do at least 50 percent of the benefited receptor unit owner(s) and renters desire the noise barrier? If yes, continue to "decision" block. If no, the barrier can be considered not to be reasonable. Proceed to "decision" block and answer "no" to reasonableness question. As the reason for this decision, state that "The majority of the impacted receptor unit owners do not desire the barrier."	Yes	🗌 No
3.	Additional Noise Barrier Details		
	a. Length of the proposed noise barrier	1,040 Ft	
	b Height range of the proposed noise barrier	10 Ft	
	c. Average height of the proposed noise barrier	10 Ft	
	d Cost per square foot. $(\$/ft^2)$	\$42	
	e. Total Barrier Cost (\$)	\$436,800	
	f. Additional comments (if applicable)		
	g. Barrier material	Absorptive	Reflective
	Decision		
	ne Noise Barrier(s) WARRANTED?		No
	ne Noise Barrier(s) FEASIBLE?		
15 tl	ne Noise Barrier(s) REASONABLE?	5 L	_ No
Ado	litional Reasons for Decision:		

Approximate Barrier Station	Easting, ft	Northing, ft	Bottom of Barrier Elevation, ft	Top of Barrier Elevation ¹ , ft	Barrier Height, ft
		-	ier A Deulin Bood		
			Devlin Road		
66+36	11748583.0	6965086.5	269.8	283.8	14
66+50	11748590.0	6965102.5	269.7	283.7	14
66+76	11748592.0	6965130.5	269.6	283.6	14
67+15	11748596.0	6965172.5	271.9	285.9	14
67+63	11748603.0	6965222.0	273.7	287.7	14
67+84	11748608.0	6965246.5	275.1	289.1	14
68+09	11748614.0	6965271.0	275.6	289.6	14
68+43	11748624.0	6965307.5	275.8	289.8	14
68+65	11748631.0	6965328.5	277.4	291.4	14
68+78	11748636.0	6965342.5	276.4	290.4	14
69+00	11748644.0	6965366.0	275.9	289.9	14
69+54	11748656.0	6965393.5	275.6	289.6	14
69+64	11748670.0	6965426.0	274.8	288.8	14
69+89	11748680.0	6965448.5	276.1	290.1	14
69+99	11748684.0	6965458.0	276.1	290.1	14
70+99	11748724.0	6965549.5	276.6	290.6	14
71+99	11748764.0	6965641.0	277.1	291.1	14
73+02	11748803.0	6965733.5	277.6	291.6	14
73+20	11748809.0	6965751.0	277.7	291.7	14
73+62	11748823.0	6965788.5	277.9	291.9	14
74+03	11748836.0	6965827.5	278.1	292.1	14
74+62	11748856.0	6965883.0	278.4	292.4	14
75+03	11748869.0	6965922.0	278.6	292.6	14
75+08	11748871.0	6965927.0	279.0	293.0	14
75+17	11748871.0	6965936.0	279.6	293.6	14
75+36	11748872.0	6965956.0	280.8	294.8	14
		Approximate	Length: 922 ft		
Approximate Surface Area: 12,908 ft ²					

Table E-1. Proposed Top of Wall Elevations

Approximate Barrier Station	Easting, ft	Northing, ft	Bottom of Barrier Elevation, ft	Top of Barrier Elevation ¹ , ft	Barrier Height, ft		
	Barrier B						
			Devlin Road				
76+75	11748909.0	6966091.0	281.3	293.3	12		
76+85	11748915.0	6966099.0	281.4	293.4	12		
77+00	11748924.0	6966111.0	281.4	293.4	12		
77+60	11748944.0	6966168.0	281.7	293.7	12		
78+60	11748977.0	6966262.5	282.2	294.2	12		
79+60	11749010.0	6966356.5	282.7	294.7	12		
79+88	11749019.0	6966383.0	283.4	295.4	12		
80+59	11749050.0	6966448.0	283.8	295.8	12		
80+87	11749062.0	6966473.5	283.9	295.9	12		
81+34	11749078.0	6966517.5	284.0	296.0	12		
81+61	11749086.0	6966543.5	285.8	297.8	12		
82+08	11749103.0	6966588.5	285.5	297.5	12		
82+57	11749121.0	6966635.0	285.3	297.3	12		
83+05	11749141.0	6966681.0	280.7	292.7	12		
83+29	11749151.0	6966703.5	279.9	291.9	12		
83+53	11749161.0	6966726.5	277.6	289.6	12		
83+78	11749172.0	6966749.0	274.8	286.8	12		
84+01	11749183.0	6966771.0	271.5	283.5	12		
84+01	11749183.0	6966771.0	271.5	285.5	14		
84+26	11749194.0	6966792.5	269.3	283.3	14		
84+26	11749194.0	6966792.5	269.3	285.3	16		
84+50	11749206.0	6966815.5	267.8	283.8	16		
84+50	11749206.0	6966815.5	267.8	285.8	18		
84+70	11749215.0	6966832.5	266.1	284.1	18		
85+13	11749235.0	6966871.0	264.0	282.0	18		
85+63	11749258.0	6966915.0	263.0	281.0	18		
85+98	11749274.0	6966945.5	262.5	280.5	18		
86+33	11749290.0	6966976.0	262.0	280.0	18		
Approximate Length: 966 ft							
Approximate Surface Area: 12,832 ft ²							

Table E-1. Proposed Top of Wall Elevations (Continued)

Note: Repeated station numbers from 84+01 to 84+50 signify locations where the barrier height is stepped (i.e., from 12 to 14 feet, from 14 to 16 feet, and from 16 to 18 feet).

Approximate Barrier Station	Easting, ft	Northing, ft	Bottom of Barrier Elevation, ft	Top of Barrier Elevation ¹ , ft	Barrier Height, ft
			er E1 Devlin Road		
62+10	11748765.0	6964676.5	257.0	267.0	10
62+49	11748756.0	6964716.5	257.5	267.5	10
63+18	11748740.0	6964784.0	259.8	269.8	10
63+89	11748724.0	6964853.0	260.0	270.0	10
64+32	11748714.0	6964894.5	260.4	270.4	10
64+74	11748705.0	6964933.0	260.4	270.4	10
64+96	11748701.0	6964955.0	260.5	270.5	10
65+17	11748699.0	6964976.0	262.0	272.0	10
65+55	11748697.0	6965010.5	262.0	272.0	10
65+80	11748695.0	6965034.0	262.0	272.0	10
66+08	11748695.0	6965060.5	262.3	272.3	10
66+56	11748696.0	6965105.0	263.3	273.3	10
66+94	11748698.0	6965140.0	264.0	274.0	10
67+57	11748706.0	6965199.0	264.0	274.0	10
67+92	11748716.0	6965229.5	264.0	274.0	10
68+91	11748744.0	6965316.0	264.8	274.8	10
69+75	11748770.0	6965394.0	266.0	276.0	10
69+85	11748774.0	6965403.0	266.0	276.0	10
70+00	11748780.0	6965417.5	266.0	276.0	10
70+10	11748784.0	6965426.0	266.0	276.0	10
			Length: 771 ft	.2	
	A		ace Area: 7,710 f er E2	<u>t</u>	
			Devlin Road		
70+81	11748808.0	6965493.5	268.0	278.0	10
71+07	11748818.0	6965517.0	268.0	278.0	10
71+52	11748841.0	6965556.0	268.0	278.0	10
71+91	11748861.0	6965591.5	269.9	279.9	10
72+07	11748869.0	6965604.0	270.0	280.0	10
72+34	11748880.0	6965630.0	270.0	280.0	10
73	11748907.0	6965698.0	270.0	280.0	10
73+06	11748930.0	6965762.0	270.0	280.0	10
73+72	11748962.0	6965851.0	270.0	280.0	10
75+23	11748980.0	6965904.0	270.3	280.3	10
75+52	11749009.0	6965925.0	269.9	279.9	10
75+59	11749016.0	6965929.5	269.7	279.7	10
			Length: 490 ft	2	
Approximate Surface Area: 4,900 ft ²					

Table E-1. Proposed Top of Wall Elevations (Continued)

Approximate Barrier Station	Easting, ft	Northing, ft	Bottom of Barrier Elevation, ft	Top of Barrier Elevation ¹ , ft	Barrier Height, ft
			ier F Devlin Road		
76+54	11749054.0	6966017.0	269.7	279.7	10
76+82	11749035.0	6966053.0	270.0	280.0	10
77+13	11749046.0	6966082.5	270.0	280.0	10
77+54	11749051.0	6966124.0	272.0	282.0	10
77+76	11749053.0	6966147.0	272.0	282.0	10
77+85	11749056.0	6966155.5	272.0	282.0	10
78+60	11749081.0	6966225.5	270.4	280.4	10
79+44	11749109.0	6966305.0	272.0	282.0	10
80+14	11749132.0	6966371.0	272.3	282.3	10
80+64	11749148.0	6966419.0	272.3	282.3	10
81+45	11749175.0	6966495.5	272.1	282.1	10
82+03	11749194.0	6966548.5	272.0	282.0	10
82+85	11749224.0	6966623.0	270.0	280.0	10
83+21	11749238.0	6966655.0	268.0	278.0	10
83+43	11749247.0	6966675.0	268.0	278.0	10
83+95	11749269.0	6966720.5	266.0	276.0	10
84+59	11749298.0	6966776.5	264.0	274.0	10
85+09	11749322.0	6966821.0	262.0	272.0	10
85+64	11749334.0	6966844.5	262.0	272.0	10
85+78	11749354.0	6966882.5	260.3	270.3	10
86+53	11749388.0	6966949.5	260.0	270.0	10
86+85	11749402.0	6966978.0	259.4	269.4	10
	Approximate Length: 1,040 ft				
Approximate Surface Area: 10,400 ft ²					

Table E-1. Proposed Top of Wall Elevations (Continued)

Note:

1 - Top of barrier elevations shall take precedence over specified barrier heights for design and construction purposes.

Appendix F County Response to Permits on Undeveloped Lands

Ogden, Jason

From:	Tyler, Stuart
Sent:	Tuesday, November 9, 2021 13:48
То:	Ogden, Jason
Cc:	Lovejoy Muchenje
Subject:	FW: Devlin Road Widening - Status of building permits on new development

See below, confirmation from Prince William County that no building permits have been issued for the new subdivision.

Stuart

Stuart Tyler, P.E. Project Manager / Senior Environmental Planner 2101 Wilson Boulevard Suite 900 Arlington, Virginia 22201 email: stuart.tyler@parsons.com Mobile: 571-437-3098 Parsons / LinkedIn / Twitter / Facebook / Instagram



From: Scullin, Elizabeth D. <EScullin@pwcgov.org>
Sent: Tuesday, November 09, 2021 1:14 PM
To: Tyler, Stuart <Stuart.Tyler@parsons.com>
Subject: [EXTERNAL] RE: Devlin Road Widening - Status of building permits on new development

Good afternoon Stuart,

No building permits have been issued for this development at this time.

Е

From: Tyler, Stuart <<u>Stuart.Tyler@parsons.com</u>>
Sent: Monday, November 8, 2021 2:36 PM
To: Scullin, Elizabeth D. <<u>EScullin@pwcgov.org</u>>
Subject: Devlin Road Widening - Status of building permits on new development

This email is from an EXTERNAL source. Use caution when replying or clicking embedded links.

Hi Elizabeth, not sure where the summer went, but here we are. We're working on finalizing the preliminary noise analysis for the Devlin Road widening and are trying to determine the status of building permits for the development on the attached graphic. The Devlin Road design consultant says he thought the grading had been approved by the County (and was supposed to start this month) but that no building permits had yet been issued for houses. Would it be possible for you to let me know the status of building permits for this development?

Thanks much.

Stuart

Stuart Tyler, P.E. Project Manager / Senior Environmental Planner 2101 Wilson Boulevard Suite 900 Arlington, Virginia 22201 email: <u>stuart.tyler@parsons.com</u> Mobile: 571-437-3098 <u>Parsons / LinkedIn [linkedin.com] / Twitter [twitter.com] / Facebook [facebook.com] / Instagram [instagram.com]</u>



'NOTICE: This email message and all attachments transmitted with it may contain privileged and confidential information, and information that is protected by, and proprietary to, Parsons Corporation, and is intended solely for the use of the addressee for the specific purpose set forth in this communication. If the reader of this message is not the intended recipient, you are hereby notified that any reading, dissemination, distribution, copying, or other use of this message or its attachments is strictly prohibited, and you should delete this message and all copies and backups thereof. The recipient may not further distribute or use any of the information contained herein without the express written authorization of the sender. If you have received this message in error, or if you have any questions regarding the use of the proprietary information contained therein, please contact the sender of this message immediately, and the sender will provide you with further instructions.'



COMMONWEALTH of VIRGINIA

Stephen C. Brich, P.E. Commissioner DEPARTMENT OF TRANSPORTATION

1401 East Broad Street Richmond, Virginia 23219 (804) 786-2701 Fax: (804) 786-2940

September 28, 2022

MEMORANDUM

TO: Stuart Tyler, Project Manager Anissa Brown, Environmental Contact

FROM: LJ Muchenje PE, Noise Abatement Engineer

SUBJECT: Devlin Road Widening UPC: 118253

The 2009 General Assembly passed Chapter 120 (HB 2577), which amended the Code of Virginia by adding in Article 15 of Chapter 1 of Title 33.1 a section numbered 33.1-223.2:21, relating to highway noise abatement (recodified in 2014 to 33.2-276).

House Bill 2577 States: Whenever the CTB or the Department plan for or undertake any highway construction or improvement project and such project includes or may include the requirement for the mitigation of traffic noise impacts, consideration *should* be given to the use of noise reducing design and low noise pavement materials and techniques in lieu of construction of noise walls or sound barriers. Landscaping in such a design would be utilized to act as a visual screen if visual screening is required.

In an effort to honor the intent of HB 2577 we are asking for your input (per <u>Chapter VI of</u> <u>Materials Division's Manual of Instruction</u> and <u>Section 2B-3 Determination of Roadway Design</u> of the VDOT Road Design manual (pages 2B-5 and 2B-6)). As part of the Noise Technical Report and technical files, we are seeking your professional opinion by providing comments for the project noted above. Please distribute this memorandum to the appropriate District staff and combine all responses into one response.

Should you have any questions, please contact me at (804) 371-6768. Thank you for your time and consideration regarding this request.

	Comment:	Is noise reducing design feasible in lieu of construction of noise walls or sound barriers? For example, the roadway alignment can be shifted away from noise sensitive receptors or the roadway can be placed in deep cut.
_	Response:	A noise reducing design is not feasible for this project. This is a widening of an existing State Route and a realignment, placement of the roadway into a deep cut, or other major geometric change is not practical or feasible from a funding, environmental, engineering, and public standpoint. (Response provided by Stuart Tyler, PE)
	Comment:	Can the project support the use of low noise pavement in lieu of construction of
		noise walls or sound barriers?
_	Response:	The Virginia Department of Transportation is not authorized by the Federal Highway Administration to use "quiet pavement" at this time as a form of noise mitigation. Upon completion of the Quiet Pavement Pilot Program and approval from FHWA, the use of "quiet pavement" will be given additional consideration. (Response provided by Lovejoy Muchenje, PE)
	C (
	Comment:	Can landscaping be utilized to act as a visual screen if visual screening is required?
_	Response:	Landscaping could be provided at selected locations if determined to be required; however, at this time, no visual screening is required. (Response provided by Stuart Tyler, PE)

Devlin Road Widening Traffic Noise Models (TNM Files)

Val_ST1_ST3 – Validation Noise Model for Measurement Sites ST1 and ST3 Val_ST2_ST4 – Validation Noise Model for Measurement Sites ST2 and ST4 Exist_Final – Existing Case Noise Model Build_Final – Future Build Case Noise Model without Abatement Build CNE A – Future Build Case Noise Model with Abatement for CNE A Build CNE B – Future Build Case Noise Model with Abatement for CNE B

Build CNE E – Future Build Case Noise Model with Abatement for CNE E

Build CNE F – Future Build Case Noise Model with Abatement for CNE F